


## **Publication 970**

Cat. No. 25221V

# Tax Benefits for Education

For use in preparing **2009** Returns



Get forms and other information faster and easier by:

Internet www.irs.gov

# **Contents**

What's New	2
Reminders	3
Introduction	3
1. Scholarships, Fellowships, Grants, and Tuition Reductions	5
2. American Opportunity Credit  Can You Claim the Credit  What Expenses Qualify  Who Is an Eligible Student  Who Can Claim a Dependent's Expenses  Figuring the Credit  Claiming the Credit  When Must the Credit Be Repaid  (Recaptured)  Illustrated Example	. 10 . 13 . 14 . 15 . 16
3. Hope Credit  Can You Claim the Credit  What Expenses Qualify  Who Is an Eligible Student  Who Can Claim a Dependent's Expenses  Figuring the Credit  Claiming the Credit  When Must the Credit Be Repaid  (Recaptured)  Illustrated Example	. 21 . 21 . 24 . 26 . 28
4. Lifetime Learning Credit  Can You Claim the Credit  What Expenses Qualify  Who Is an Eligible Student  Who Can Claim a Dependent's Expenses  Figuring the Credit  Claiming the Credit  When Must the Credit Be Repaid  (Recaptured)  Illustrated Example	. 31 . 32 . 35 . 35 . 37
5. Student Loan Interest Deduction Student Loan Interest Defined Can You Claim the Deduction Figuring the Deduction Claiming the Deduction	. 41 . 44 . 44
6. Student Loan Cancellations and Repayment Assistance	. 47
7. Tuition and Fees Deduction  Can You Claim the Deduction  What Expenses Qualify  Who Is an Eligible Student  Who Can Claim a Dependent's Expenses  Figuring the Deduction  Claiming the Deduction  When Must the Deduction Be Repaid  (Recaptured)  Illustrated Example	49 52 52 53 53
8. Coverdell Education Savings Account (ESA)	. 56 . 57

Distributions	. 61
9. Qualified Tuition Program (QTP)  What Is a Qualified Tuition Program  How Much Can You Contribute  Are Distributions Taxable  Rollovers and Other Transfers	. 67 . 68 . 68
10. Education Exception to Additional Tax on Early IRA Distributions	. 71
11. Education Savings Bond Program  Who Can Cash In Bonds Tax Free  Figuring the Tax-Free Amount  Claiming the Exclusion  Illustrated Example	. 73 . 74 . 74
12. Employer-Provided Educational Assistance	76
13. Business Deduction for Work-Related Education	. 77 . 80 . 82 . 83 . 84
14. How To Get Tax Help	86
Appendices  Appendix A—Illustrated Example of Education Credits  Appendix B—Highlights of Education Tax Benefits for Tax Year 2009	88 88 91
Glossary	93
Index	95

## What's New

American opportunity credit. This new education tax credit (a modification of the Hope credit) is available for 2009 and 2010. The maximum credit per student is \$2,500 (100% of the first \$2,000 and 25% of the next \$2,000 of qualified education expenses). The credit is available for the first 4 years of postsecondary education, and 40% of the credit is refundable for most taxpayers. The threshold at which this credit is reduced is higher than that for the Hope and lifetime learning credits. For 2009, the amount of your credit is gradually reduced (phased out) if your modified adjusted gross income (MAGI) is between \$80,000 and \$90,000 (\$160,000 and \$180,000 if you file a joint return). You cannot claim a credit if your MAGI is \$90,000 or more (\$180,000 or more if you file a joint return). For more information, see chapter 2.

**Eligibility for the Hope credit.** For 2009, you can claim a Hope credit only if at least one eligible student is attending

an eligible educational institution in a Midwestern disaster area and you do not claim an American opportunity credit for any other student in the same year.

### Increased income thresholds for 2009.

Hope and lifetime learning credits. For 2009, the amount of your Hope or lifetime learning credit is gradually reduced (phased out) if your modified adjusted gross income (MAGI) is between \$50,000 and \$60,000 (\$100,000 and \$120,000 if you file a joint return). You cannot claim a credit if your MAGI is \$60,000 or more (\$120,000 or more if you file a joint return). This is an increase from the 2008 limits of \$48,000 and \$58,000 (\$96,000 and \$116,000 if filing a joint return). For more information, see <a href="mailto:chapters3">chapters 3</a> and 4.

**Student loan interest deduction.** The amount of your student loan interest deduction for 2009 is gradually reduced (phased out) if your modified adjusted gross income (MAGI) is between \$60,000 and \$75,000 (\$120,000 and \$150,000 if you file a joint return). You cannot take a deduction if your MAGI is \$75,000 or more (\$150,000 or more if you file a joint return). This is an increase from the 2008 limits of \$55,000 and \$70,000 (\$115,000 and \$145,000 if filing a joint return). See <a href="mailto:chapter 5">chapter 5</a> for more information.

**Qualified tuition program (529 plan).** For 2009 and 2010, qualified education expenses include expenses paid or incurred for the purchase of computer technology, equipment, and Internet access to be used by the beneficiary and his or her family while enrolled at an eligible educational institution. For more information, see *Qualified education expenses* in chapter 9.

Education savings bond program. For 2009, the amount of your interest exclusion will be gradually reduced (phased out) if your filing status is married filing jointly or qualifying widow(er) and your modified adjusted gross income (MAGI) is between \$104,900 and \$134,900. You cannot take the deduction if your MAGI is \$134,900 or more. For 2008, the limits that applied to you were \$100,650 and \$130,650.

For all other filing statuses, your interest exclusion for 2009 is phased out if your MAGI is between \$69,950 and \$84,950. You cannot take the deduction if your MAGI is \$84,950 or more. For 2008, the limits that applied to you were \$67,100 and \$82,100. For more information, see chapter 11.

**Business deduction for work-related education.** For 2009:

- If you drive your car to and from school and qualify to deduct transportation expenses, the amount you can deduct for miles driven during 2009 is 55 cents per mile. This is down from 58½ cents per mile at the end of 2008. See <u>chapter 13</u> for more information.
- If your adjusted gross income for 2009 is more than \$166,800 (\$83,400 if you are married filing separately), your itemized deductions may be limited.
   See chapter 13 and the instructions for line 29 of Schedule A (Form 1040).

### Reminders

**Students in Midwestern disaster areas.** The following rules apply only to students attending an eligible educational institution in the Midwestern disaster areas in the states of Arkansas, Illinois, Indiana, Iowa, Missouri, Nebraska, and Wisconsin. See <u>Table 4-2</u> at the end of chapter 4 for a list of counties.

- Hope credit increased. The Hope credit for students in Midwestern disaster areas is 100% of the first \$2,400 of qualified education expenses and 50% of the next \$2,400 of qualified education expenses for a maximum credit of \$3,600 per student.
- Lifetime learning credit increased. The lifetime learning credit rate for students in Midwestern disaster areas is 40% of qualified expenses paid, with a maximum credit of \$4,000 allowed on your return.
- Definition of qualified expenses expanded. The definition of qualified education expenses for the education credits and the tuition and fees deduction is expanded for students in Midwestern disaster areas.

See chapters 3, 4, and 7 for more information.

**Contribution of military death gratuity to Coverdell ESA.** Families of soldiers killed in the line of duty may contribute, subject to certain limitations, up to 100 percent of survivor benefits to education savings accounts. Under certain conditions this applies retroactively to deaths from injuries occurring on or after October 7, 2001. For more information, see chapter 8.

**Estimated tax payments.** If you have taxable income from any of your education benefits and the payer does not withhold enough income tax, you may need to make estimated tax payments. For more information, see Publication 505, Tax Withholding and Estimated Tax.

Photographs of missing children. The Internal Revenue Service is a proud partner with the National Center for Missing and Exploited Children. Photographs of missing children selected by the Center may appear in this publication on pages that would otherwise be blank. You can help bring these children home by looking at the photographs and calling 1-800-THE-LOST (1-800-843-5678) if you recognize a child.

## Introduction

This publication explains tax benefits that may be available to you if you are saving for or paying education costs for yourself or, in many cases, another student who is a member of your immediate family. Most benefits apply only to higher education.

What is in this publication. Chapter 1 explains the tax treatment of various types of educational assistance, including scholarships, fellowships, and tuition reductions.

Three tax credits for which you may be eligible are explained in chapters 2, 3, and 4. These benefits, which reduce the amount of income tax you may have to pay, are:

- The American opportunity credit,
- The Hope credit, and
- The lifetime learning credit.

Ten other types of benefits are explained in chapters 5 through 13. With these benefits, you may be able to:

- Deduct student loan interest;
- Receive tax-free treatment of a canceled student loan;
- Receive tax-free student loan repayment assistance;
- Deduct tuition and fees for education;
- Establish and contribute to a Coverdell education savings account (ESA), which features tax-free earnings;
- Participate in a qualified tuition program (QTP), which features tax-free earnings;
- Take early distributions from any type of individual retirement arrangement (IRA) for education costs without paying the 10% additional tax on early distributions;
- Cash in savings bonds for education costs without having to pay tax on the interest;
- Receive tax-free educational benefits from your employer; and
- Take a business deduction for work-related education.

**Note.** You generally cannot claim more than one of the benefits described in the lists above for the same qualifying education expense.

**Comparison table.** Some of the features of these benefits are highlighted in <u>Appendix B</u>, beginning on page 91 of this publication. This general comparison table may guide you in determining which benefits you may be eligible for and which chapters you may want to read.



When you figure your taxes, you may want to compare these tax benefits so you can choose the method(s) that gives you the lowest tax liabil-

ity. If you qualify, you may find that a combination of credit(s) and deduction(s) gives you the lowest tax.

Analyzing your tax withholding. After you estimate your education tax benefits for the year, you may be able to reduce the amount of your federal income tax withholding. Also, you may want to recheck your withholding during the year if your personal or financial situation changes. See Publication 919, How Do I Adjust My Tax Withholding, for more information.

**Glossary.** In this publication, wherever appropriate, we have tried to use the same or similar terminology when referring to the basic components of each education benefit. Some of the terms used are:

- Qualified education expenses,
- Eligible educational institution, and
- Modified adjusted gross income.

Even though the same term, such as qualified education expenses, is used to label a basic component of many of the education benefits, the same expenses are not necessarily allowed for each benefit. For example, the cost of room and board is a qualified education expense for the qualified tuition program, but not for the education savings bond program.

Many of the terms used in the publication are defined in the glossary near the end of the publication. The glossary is not intended to be a substitute for reading the chapter on a particular education benefit, but it will give you an overview of how certain terms are used in discussing the different benefits.

**Comments and suggestions.** We welcome your comments about this publication and your suggestions for future editions.

You can write to us at the following address:

Internal Revenue Service Individual Forms and Publications Branch SE:W:CAR:MP:T:I 1111 Constitution Ave. NW, IR-6526 Washington, DC 20224

We respond to many letters by telephone. Therefore, it would be helpful if you would include your daytime phone number, including the area code, in your correspondence.

You can email us at \*taxforms@irs.gov. (The asterisk must be included in the address.) Please put "Publications Comment" on the subject line. Although we cannot respond individually to each email, we do appreciate your feedback and will consider your comments as we revise our tax products.

Ordering forms and publications. Visit <a href="www.irs.gov/formspubs">www.irs.gov/formspubs</a> to download forms and publications, call 1-800-829-3676, or write to the address below and receive a response within 10 days after your request is received.

Internal Revenue Service 1201 N. Mitsubishi Motorway Bloomington, IL 61705-6613

**Tax questions.** If you have a tax question, check the information available on <a href="www.irs.gov">www.irs.gov</a> or call 1-800-829-1040. We cannot answer tax questions sent to either of the above addresses.

### **Useful Items**

You may want to see:

#### **Publication**

463 Travel, Entertainment, Gift, and Car Expenses
 525 Taxable and Nontaxable Income
 550 Investment Income and Expenses
 590 Individual Retirement Arrangements (IRAs)
 4492-B Information for Affected Taxpayers in the Midwestern Disaster Areas

### Form (and Instructions)

□ 1040A U.S. Individual Income Tax Return

☐ 1040 U.S. Individual Income Tax Return

- ☐ 1040EZ Income Tax Return for Single and Joint Filers With No Dependents
- ☐ 1040NR U.S. Nonresident Alien Income Tax Return
- ☐ 1040NR-EZ U.S. Income Tax Return for Certain Nonresident Aliens With No Dependents
- ☐ 2106 Employee Business Expenses
- ☐ 2106-EZ Unreimbursed Employee Business Expenses
- ☐ 5329 Additional Taxes on Qualified Plans (Including IRAs) and Other Tax-Favored Accounts
- 8815 Exclusion of Interest From Series EE and I U.S. Savings Bonds Issued After 1989
- 8863 Education Credits (American Opportunity, Hope, and Lifetime Learning Credits)
- □ 8917 Tuition and Fees Deduction
- □ Schedule A (Form 1040) Itemized Deductions

See <u>chapter 14</u>, *How To Get Tax Help*, for information about getting these publications and forms.

# Scholarships, Fellowships, Grants, and Tuition Reductions

### Reminder

Individual retirement arrangements (IRAs). You can set up and make contributions to an IRA if you receive taxable compensation. Under this rule, a taxable scholarship or fellowship is compensation only if it is shown in box 1 of your Form W-2, Wage and Tax Statement. For more information about IRAs, see Publication 590.

### Introduction

This chapter discusses the tax treatment of various types of educational assistance you may receive if you are studying, teaching, or researching in the United States. The educational assistance can be for a primary or secondary school, a college or university, or a vocational school. Included are discussions of:

- Scholarships,
- Fellowships,
- Need-based education grants, such as a Pell Grant, and
- Qualified tuition reductions.

Many types of educational assistance are tax free if they meet the requirements discussed here.

Special rules apply to U.S. citizens and resident aliens who have received scholarships or fellowships for studying, teaching, or researching abroad. For information about these rules, see Publication 54, Tax Guide for U.S. Citizens and Resident Aliens Abroad.

# Scholarships and Fellowships

A scholarship is generally an amount paid or allowed to, or for the benefit of, a student at an educational institution to aid in the pursuit of studies. The student may be either an undergraduate or a graduate.

A fellowship is generally an amount paid for the benefit of an individual to aid in the pursuit of study or research.

Table 1-1 provides an overview of the tax treatment of amounts received as a scholarship or fellowship (other than amounts received as payment for services). Generally, whether the amount is tax free or taxable depends on the expense paid with the amount and whether you are a degree candidate.

Table 1-1. Tax Treatment of Scholarship and Fellowship Payments<sup>1</sup>

Do not rely on this table alone. Refer to the text for

	AND yo	ou are	THEN your	payment is		
IF you use the payment for	A degree candidate	Not a degree candidate	Tax free <sup>2</sup>	Taxable		
Tuition	Х		Х			
		Х		Х		
Fees	Х		<b>X</b> 3			
		Х		Х		
Books	Х		<b>X</b> 3			
		Х		Х		
Supplies	Х		<b>X</b> 3			
		Х		Х		
Equipment	Х		<b>X</b> 3			
		Х		Х		
Room	Х			Х		
		Х		Х		
Board	Х			Х		
		Х		Х		
Travel	Х			Х		
		Х		Х		

Does not include payments received for past, present, or future services.

### Tax-Free Scholarships and **Fellowships**

A scholarship or fellowship is tax free only if:

- You are a candidate for a degree at an eligible educational institution, and
- You use the scholarship or fellowship to pay qualified education expenses.

Candidate for a degree. You are a candidate for a degree if you:

- 1. Attend a primary or secondary school or are pursuing a degree at a college or university, or
- 2. Attend an accredited educational institution that is authorized to provide:
  - a. A program that is acceptable for full credit toward a bachelor's or higher degree, or
  - b. A program of training to prepare students for gainful employment in a recognized occupation.

Eligible educational institution. An eligible educational institution is one that maintains a regular faculty and curriculum and normally has a regularly enrolled body of students in attendance at the place where it carries on its educational activities.

Qualified education expenses. For purposes of tax-free scholarships and fellowships, these are expenses for:

Payments used for any expenses indicated in this column are tax free only if the terms of the scholarship or fellowship do not prohibit the expense.
 If required of all students in the course.

- Tuition and fees required to enroll at or attend an eligible educational institution, and
- Course-related expenses, such as fees, books, supplies, and equipment that are required for the courses at the eligible educational institution. These items must be required of all students in your course of instruction.

However, in order for these to be qualified education expenses, the terms of the scholarship or fellowship cannot require that it be used for other purposes, such as room and board, or specify that it cannot be used for tuition or course-related expenses.

**Expenses that do not qualify.** Qualified education expenses do not include the cost of:

- Room and board,
- Travel.
- Research,
- Clerical help, or
- Equipment and other expenses that are not required for enrollment in or attendance at an eligible educational institution.

This is true even if the fee must be paid to the institution as a condition of enrollment or attendance. Scholarship or fellowship amounts used to pay these costs are taxable.

**Worksheet 1-1.** You can use the worksheet below to figure the tax-free and taxable parts of your scholarship or fellowship.

### **Athletic Scholarships**

An athletic scholarship is tax free if it meets the requirements discussed earlier.

# Taxable Scholarships and Fellowships

If your scholarship or fellowship does not meet the requirements described earlier, it is taxable. The following amounts received may be taxable.

- Amounts used to pay expenses that do not qualify.
- Payments for services.
- Scholarship prizes.

Each type is discussed below.

Amounts used to pay expenses that do not qualify. A scholarship amount you use to pay any expense that does not qualify is taxable, even if the expense is a fee that you must pay to the institution as a condition of enrollment or attendance.

Payment for services. Generally, you must include in income the part of any scholarship, fellowship, or tuition reduction that represents payment for past, present, or future teaching, research, or other services. This applies even if all candidates for a degree must perform the services to receive the degree. (See the next page for exceptions.)

# Worksheet 1-1. **Taxable Scholarship and Fellowship Income**

Keep for Your Records



1.	<ul> <li>Enter your scholarship or fellowship income for 2009</li></ul>	1	
2.	Enter the amount from line 1 that was for teaching, research, or any other services. (Do not include amounts received for these items under the National Health Service Corps Scholarship Program or the Armed Forces Health Professions Scholarship and Financial Assistance Program.)	2	
3.	Subtract line 2 from line 1	3	
4.	Enter the amount from line 3 that your scholarship or fellowship <b>required</b> you to use for other than qualified education expenses	4	
5.	Subtract line 4 from line 3	5	
6.	Enter the amount from line 5 that was used for qualified education expenses required for study at an eligible educational institution. This amount is the <b>tax-free part</b> of your scholarship or fellowship income*	6	
7.	Subtract line 6 from line 5	7	
8.	<b>Taxable part.</b> Add lines 2, 4, and 7. See <u>Reporting Scholarships and Fellowships</u> for how to report this amount on your tax return	8	

th fyou qualify for other education benefits (see chapters 2 through 13), you may have to reduce the amount of education expenses qualifying for a specific benefit by the tax-free amount on this line.

**Exceptions.** You do not have to include in income the part of any scholarship or fellowship that represents payment for teaching, research, or other services if you receive the amount under:

- The National Health Service Corps Scholarship Program, or
- The Armed Forces Health Professions Scholarship and Financial Assistance Program,

#### and you:

- Are a candidate for a degree at an eligible educational institution, and
- Use that part of the scholarship or fellowship to pay qualified education expenses.

**Example 1.** You received a scholarship of \$2,500. The scholarship was not received under either of the exceptions mentioned above. As a condition for receiving the scholarship, you must serve as a part-time teaching assistant. Of the \$2,500 scholarship, \$1,000 represents payment for teaching. The provider of your scholarship gives you a Form W-2 showing \$1,000 as income. You used all the money for qualified education expenses. Assuming that all other conditions are met, \$1,500 of your scholarship is tax free. The \$1,000 you received for teaching is taxable.

**Example 2.** You are a candidate for a degree at a medical school. You receive a scholarship (not under either of the exceptions mentioned above) for your medical education and training. The terms of your scholarship require you to perform future services. A substantial penalty applies if you do not comply. The entire amount of your grant is taxable as payment for services in the year it is received.

**Scholarship prizes.** If you win a scholarship as a prize in a contest, the scholarship is fully taxable unless you meet the requirements discussed earlier under <u>Tax-Free Scholarships and Fellowships</u>.

# Reporting Scholarships and Fellowships

Whether you must report your scholarship or fellowship depends on whether you must file a return and whether any part of your scholarship or fellowship is taxable.

If your only income is a completely tax-free scholarship or fellowship, you do not have to file a tax return and no reporting is necessary. If all or part of your scholarship or fellowship is taxable and you are required to file a tax return, report the taxable amount as explained below. You must report the taxable amount whether or not you received a Form W-2. If you receive an incorrect Form W-2, ask the payer for a corrected one.

For information on whether you must file a return, see Publication 501, Exemptions, Standard Deduction, and Filing Information, or your income tax form instructions.

### **How To Report**

How you report any taxable scholarship or fellowship income depends on which return you file.

**Form 1040EZ.** If you file Form 1040EZ, include the taxable amount in the total on line 1. If the taxable amount was

not reported on Form W-2, also enter "SCH" and the taxable amount in the space to the left of line 1.

**Form 1040A.** If you file Form 1040A, include the taxable amount in the total on line 7. If the taxable amount was not reported on Form W-2, also enter "SCH" and the taxable amount in the space to the left of line 7.

**Form 1040.** If you file Form 1040, include the taxable amount in the total on line 7. If the taxable amount was not reported on Form W-2, also enter "SCH" and the taxable amount on the dotted line next to line 7.

Schedule SE (Form 1040). To determine your net earnings from self-employment, include amounts you receive under a scholarship as pay for your services that are reported to you on Form 1099-MISC, Miscellaneous Income. If your net earnings are \$400 or more, you will have to pay self-employment tax. Use Schedule SE, Self-Employment Tax, to figure this tax.

**Form 1040NR.** If you file Form 1040NR, report the taxable amount on line 12. Generally, you must report the amount shown in box 2 of Form(s) 1042-S, Foreign Person's U.S. Source Income Subject to Withholding. See the Instructions for Form 1040NR for more information.

**Form 1040NR-EZ.** If you file Form 1040NR-EZ, report the taxable amount on line 5. Generally, you must report the amount shown in box 2 of Form(s) 1042-S. See the Instructions for Form 1040NR-EZ for more information.

# Other Types of Educational Assistance

The following discussions deal with common types of educational assistance other than scholarships and fellowships.

# **Fulbright Grants**

A Fulbright grant is generally treated as a scholarship or fellowship in figuring how much of the grant is tax free. Report only the taxable amount on your tax return. See *Reporting Scholarships and Fellowships* on this page.

### Pell Grants and Other Title IV Need-Based Education Grants

These need-based grants are treated as scholarships for purposes of determining their tax treatment. They are tax free to the extent used for qualified education expenses during the period for which a grant is awarded. Report only the taxable amount on your tax return. See <u>Reporting Scholarships and Fellowships</u> on this page.

## **Payment to Service Academy Cadets**

An appointment to a United States military academy is not a scholarship or fellowship. Payment you receive as a cadet or midshipman at an armed services academy is pay for personal services and will be reported to you in box 1 of Form W-2. Include this pay in your income in the year you receive it unless one of the exceptions, discussed earlier under <u>Payment for services</u>, applies.

### **Veterans' Benefits**

Payments you receive for education, training, or subsistence under any law administered by the Department of Veterans Affairs (VA) are tax free. Do not include these payments as income on your federal tax return.

If you qualify for one or more of the education benefits discussed in chapters 2 through 13, you may have to reduce the amount of education expenses qualifying for a specific benefit by part or all of your VA payments. This applies only to the part of your VA payments that is required to be used for education expenses.

You may want to visit the Veteran's Administration website at <a href="www.gibill.va.gov">www.gibill.va.gov</a> for specific information about the various VA benefits for education.

**Example.** You have returned to college and are receiving two education benefits under the latest GI Bill: (1) a \$1,534 monthly basic housing allowance (BAH) that is directly deposited to your checking account, and (2) \$3,840 paid directly to your college for tuition. Neither of these benefits is taxable and you do not report them on your tax return. You also want to claim an American opportunity credit on your return. You paid \$5,000 in qualified education expenses (explained in detail in <a href="chapter 2">chapter 2</a>). To figure the amount of credit, you must first subtract the \$3,840 from your qualified education expenses because this payment under the GI Bill was required to be used for education expenses. You do **not** subtract any amount of the BAH because it was paid to you and its use was not restricted.

### **Qualified Tuition Reduction**

If you are allowed to study tuition free or for a reduced rate of tuition, you may not have to pay tax on this benefit. This is called a "tuition reduction." You do not have to include a qualified tuition reduction in your income.

A tuition reduction is qualified only if you receive it from, and use it at, an eligible educational institution. You do not have to use the tuition reduction at the eligible educational institution from which you received it. In other words, if you work for an eligible educational institution and the institution arranges for you to take courses at another eligible educational institution without paying any tuition, you may not have to include the value of the free courses in your income.

The rules for determining if a tuition reduction is qualified, and therefore tax free, are different if the education provided is below the graduate level or is graduate education.

You must include in your income any tuition reduction you receive that is payment for your services.

**Eligible educational institution.** An eligible educational institution is one that maintains a regular faculty and curriculum and normally has a regularly enrolled body of students in attendance at the place where it carries on its educational activities.

Officers, owners, and highly compensated employees.

Qualified tuition reductions apply to officers, owners, or highly compensated employees only if benefits are available to employees on a nondiscriminatory basis. This means that the tuition reduction benefits must be available on substantially the same basis to each member of a group of employees. The group must be defined under a reasonable classification set up by the employer. The classification must not discriminate in favor of owners, officers, or highly compensated employees.

### **Education Below the Graduate Level**

If you receive a tuition reduction for education below the graduate level (including primary, secondary, or high school), it is a qualified tuition reduction, and therefore tax free, only if your relationship to the educational institution providing the benefit is described below.

- You are an employee of the eligible educational institution.
- You were an employee of the eligible educational institution, but you retired or left on disability.
- You are a widow or widower of an individual who died while an employee of the eligible educational institution or who retired or left on disability.
- 4. You are the dependent child or spouse of an individual described in (1) through (3), above.

**Child of deceased parents.** For purposes of the qualified tuition reduction, a child is a dependent child if the child is under age 25 and both parents have died.

**Child of divorced parents.** For purposes of the qualified tuition reduction, a dependent child of divorced parents is treated as the dependent of both parents.

### **Graduate Education**

A tuition reduction you receive for graduate education is qualified, and therefore tax free, if both of the following requirements are met.

- It is provided by an eligible educational institution.
- You are a graduate student who performs teaching or research activities for the educational institution.

You must include in income any other tuition reductions for graduate education that you receive.

### **How To Report**

Any tuition reduction that is taxable should be included as wages in box 1 of your Form W-2. Report the amount from Form W-2, box 1, on line 7 (Form 1040 or Form 1040A) or line 1 (Form 1040EZ).

## 2.

# American Opportunity Credit

### Introduction

For 2009, there are three tax credits available to help you offset the costs of higher education by reducing the amount of your income tax. They are the American opportunity credit (this chapter), the <a href="Hope credit">Hope credit</a> (chapter 3), and the lifetime learning credit (chapter 4).

This chapter explains:

- Who can claim the American opportunity credit,
- · What expenses qualify for the credit,
- Who is an eligible student,
- Who can claim a dependent's expenses,
- How to figure the credit,
- How to claim the credit, and
- When the credit must be repaid.

What is the tax benefit of the American opportunity credit. For the tax year, you may be able to claim an American opportunity credit of up to \$2,500 for qualified education expenses paid for each eligible student.

A tax credit reduces the amount of income tax you may have to pay. Unlike a deduction, which reduces the amount of income subject to tax, a credit directly reduces the tax itself. Forty percent of the American opportunity credit may be refundable. This means that if the refundable portion of your credit is more than your tax, the excess will be refunded to you.

Your allowable American opportunity credit may be limited by the amount of your income. Also, the nonrefundable part of the credit may be limited by the amount of your tax.



You can choose the education benefit that will give you the lowest tax. You may want to compare the tuition and fees deduction (chapter 7) to

one or more of the education credits.

Overview of the American opportunity credit. See  $\underline{\text{Ta-ble 2-1}}$  for the basics of the new credit. The details are discussed in this chapter.

Can you claim more than one education credit this year. For each student, you can elect for any year only one of the credits. For example, if you elect to take the American opportunity credit for a child on your 2009 tax return, you cannot, for that same child, also claim the lifetime learning credit for 2009.

If you are eligible to claim the American opportunity credit and you are also eligible to claim the lifetime learning credit for the same student in the same year, you can choose to claim either credit, but not both.

If you pay qualified education expenses for more than one student in the same year, you can choose to take the American opportunity and lifetime learning credits on a per-student, per-year basis. This means that, for example, you can claim the American opportunity credit for one student and the lifetime learning credit for another student in the same year.

However, you cannot claim the American opportunity credit for one student and the Hope credit for another student in the same year. If you want to claim either of these credits for 2009, you must use the same credit (American opportunity or Hope) for all eligible students. And, in order to claim the Hope credit (see <a href="chapter 3">chapter 3</a>) for any student, at least one of the students must qualify under the rules for the Midwestern disaster areas. None of the requirements in this paragraph will prevent any eligible student from claiming the lifetime learning credit.

Differences between the American opportunity, Hope, and lifetime learning credits. There are several differences between these three credits. For example, you can claim the American opportunity credit based on the same student's expenses for no more than 4 tax years, which includes any tax years you claimed the Hope credit for that student. However, there is no limit on the number of years for which you can claim a lifetime learning credit based on the same student's expenses. The differences between the three credits are shown in <a href="Appendix B">Appendix B</a> near the end of this publication.

Table 2-1. Overview of the American Opportunity Credit

Maximum credit	Up to \$2,500 credit per eligible student
Limit on modified adjusted gross income (MAGI)	\$180,000 if married filling jointly; \$90,000 if single, head of household, or qualifying widow(er)
Refundable or nonrefundable	40% of credit may be refundable; the rest is nonrefundable
Number of years of postsecondary education	Available <b>ONLY</b> for the first <b>4</b> years of postsecondary education
Number of tax years credit available	Available <b>ONLY</b> for <b>4</b> tax years per eligible student (including any year(s) Hope credit was claimed)
Type of degree required	Student must be pursuing an undergraduate degree or other recognized education credential
Number of courses	Student must be enrolled at least half time for at least one academic period that begins during the tax year
Felony drug conviction	No felony drug convictions on student's records
Qualified expenses	Tuition and fees required for enrollment. Course-related books, supplies, and equipment <b>do not</b> need to be purchased from the institution in order to qualify.
Payments for academic periods	Payments made in 2009 for academic periods beginning in 2009 and in the first 3 months of 2010

### Can You Claim the Credit

The following rules will help you determine if you are eligible to claim the American opportunity credit on your tax return.

### Who Can Claim the Credit

Generally, you can claim the American opportunity credit if all four of the following requirements are met.

- You pay qualified education expenses of higher edu-
- You pay the education expenses for an eligible student.
- The eligible student is either yourself, your spouse, or a dependent for whom you claim an exemption on your tax return.
- You choose not to claim the Hope credit for any student in 2009.

Note. Qualified education expenses paid by a dependent for whom you claim an exemption, or by a third party for that dependent, are considered paid by you.

"Qualified education expenses" are defined on this page. "Eligible students" are defined later under Who Is an Eligible Student. A "dependent for whom you claim an exemption" is defined later under Who Can Claim a Dependent's Expenses.

You may find Figure 2-1, on the next page, helpful in determining if you can claim an American opportunity credit on your tax return.

### Who Cannot Claim the Credit

You cannot claim the American opportunity credit for 2009 if any of the following apply.

- Your filing status is married filing separately.
- You are listed as a dependent in the *Exemptions* section on another person's tax return (such as your parents'). See Who Can Claim a Dependent's Expenses, later.
- Your modified adjusted gross income (MAGI) is \$90,000 or more (\$180,000 or more in the case of a joint return). MAGI is explained later under *Effect of* the Amount of Your Income on the Amount of Your Credit.
- You (or your spouse) were a nonresident alien for any part of 2009 and the nonresident alien did not elect to be treated as a resident alien for tax purposes. More information on nonresident aliens can be found in Publication 519, U.S. Tax Guide for Aliens.
- You claim the lifetime learning credit or a tuition and fees deduction for the same student in 2009.
- You claim the Hope credit for any student in 2009.

# What Expenses Qualify

The American opportunity credit is based on qualified education expenses you pay for yourself, your spouse, or a dependent for whom you claim an exemption on your tax return. Generally, the credit is allowed for qualified education expenses paid in 2009 for an academic period beginning in 2009 or the first three months of 2010.

For example, if you paid \$1,500 in December 2009 for qualified tuition for the spring 2010 semester beginning January 2010, you may be able to use that \$1,500 in figuring your 2009 credit.

Academic period. An academic period includes a semester, trimester, quarter, or other period of study (such as a summer school session) as reasonably determined by an educational institution. In the case of an educational institution that uses credit hours or clock hours and does not have academic terms, each payment period can be treated as an academic period.

Paid with borrowed funds. You can claim an American opportunity credit for qualified education expenses paid with the proceeds of a loan. Use the expenses to figure the American opportunity credit for the year in which the expenses are paid, not the year in which the loan is repaid. Treat loan payments sent directly to the educational institution as paid on the date the institution credits the student's account.

Student withdraws from class(es). You can claim an American opportunity credit for qualified education expenses not refunded when a student withdraws.

### **Qualified Education Expenses**

For purposes of the American opportunity credit, qualified education expenses are tuition and certain related expenses required for enrollment or attendance at an eligible educational institution.

Eligible educational institution. An eligible educational institution is any college, university, vocational school, or other postsecondary educational institution eligible to participate in a student aid program administered by the U.S. Department of Education. It includes virtually all accredited public, nonprofit, and proprietary (privately owned profit-making) postsecondary institutions. The educational institution should be able to tell you if it is an eligible educational institution.

Certain educational institutions located outside the United States also participate in the U.S. Department of Education's Federal Student Aid (FSA) programs.

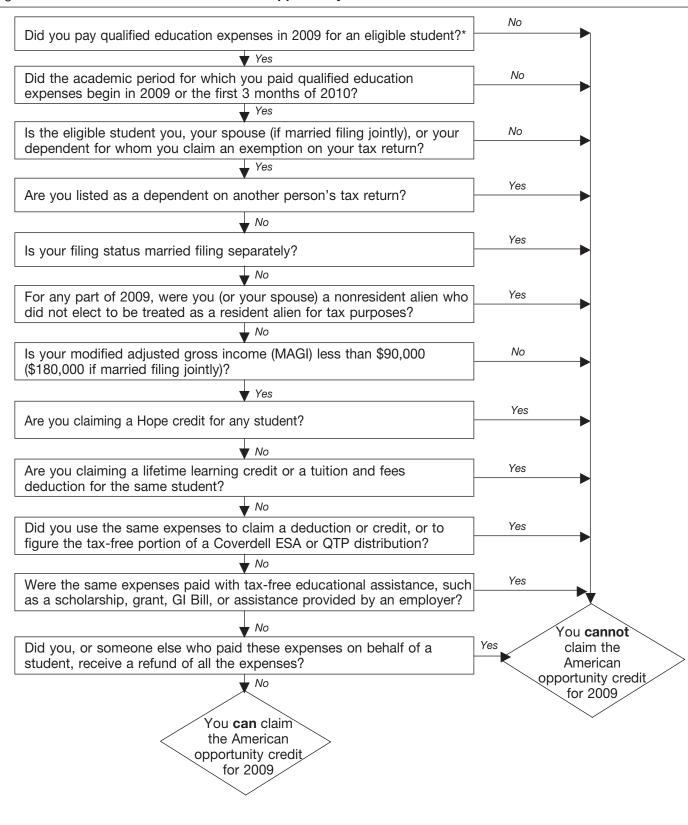
Related expenses. Student-activity fees are included in qualified education expenses only if the fees must be paid to the institution as a condition of enrollment or attendance.

However, expenses for books, supplies, and equipment needed for a course of study are included in qualified education expenses whether or not the materials are purchased from the educational institution.

In the following examples, assume that each student is an eligible student at an eligible educational institution.

**Example 1.** Jefferson is a sophomore in University V's degree program in dentistry. This year, in addition to tuition, he is required to pay a fee to the university for the rental of the dental equipment he will use in this program. Because the equipment rental is needed for his course of

Figure 2-1. Can You Claim the American Opportunity Credit for 2009?



<sup>\*</sup>Qualified education expenses paid by a dependent for whom you claim an exemption, or by a third party for that dependent, are considered paid by you.

study, Jefferson's equipment rental fee is a qualified expense.

**Example 2.** Grace and William, both first-year students at College W, are required to have certain books and other reading materials to use in their mandatory first-year classes. The college has no policy about how students should obtain these materials, but any student who purchases them from College W's bookstore will receive a bill directly from the college. William bought his books from a friend; Grace bought hers at College W's bookstore. Both are qualified education expenses for the American opportunity credit.

**Example 3.** When Kelly enrolled at College X for her freshman year, she had to pay a separate student activity fee in addition to her tuition. This activity fee is required of all students, and is used solely to fund on-campus organizations and activities run by students, such as the student newspaper and the student government. No portion of the fee covers personal expenses. Although labeled as a student activity fee, the fee is required for Kelly's enrollment and attendance at College X and is a qualified expense.

### No Double Benefit Allowed

You cannot do any of the following.

- Deduct higher education expenses on your income tax return (as, for example, a business expense) and also claim an American opportunity credit based on those same expenses.
- Claim an American opportunity credit in the same year that you are claiming a tuition and fees deduction for the same student.
- Claim an American opportunity credit and a lifetime learning credit based on the same qualified education expenses.
- Claim an American opportunity credit based on the same expenses used to figure the tax-free portion of a distribution from a Coverdell education savings account (ESA) or qualified tuition program (QTP) See Coordination With American Opportunity, Hope, and Lifetime Learning Credits in chapter 8 (Coverdell ESA) and chapter 9 (QTP).
- Claim a credit based on qualified education expenses paid with tax-free educational assistance, such as a scholarship, grant, or assistance provided by an employer. See Adjustments to Qualified Education Expenses, next.

### Adjustments to Qualified Education **Expenses**

If you pay qualified education expenses with certain tax-free funds, you cannot claim a credit for those amounts. You must reduce the qualified education expenses by the amount of any tax-free educational assistance and refund(s) you received.

#### Tax-free educational assistance. This includes:

- The tax-free parts of scholarships and fellowships (see chapter 1),
- Pell grants (see chapter 1),

- Employer-provided educational assistance (see chapter 12),
- Veterans' educational assistance (see chapter 1),
- Any other nontaxable (tax-free) payments (other than gifts or inheritances) received as educational assistance.

**Refunds.** Qualified education expenses do not include expenses for which you, or someone else who paid qualified education expenses on behalf of a student, receive a refund. (For information on expenses paid by a dependent student or third party, see Who Can Claim a Dependent's Expenses, later in this chapter.)

If a refund of expenses paid in 2009 is received before you file your tax return for 2009, simply reduce the amount of the expenses paid by the amount of the refund received. If the refund is received after you file your 2009 tax return, see When Must the Credit Be Repaid (Recaptured), later.

You are considered to receive a refund of expenses when an eligible educational institution refunds loan proceeds to the lender on behalf of the borrower. Depending on when you are considered to receive the refund, follow the above instructions or see When Must the Credit Be Repaid (Recaptured), later.

Amounts that do not reduce qualified education expenses. Do not reduce qualified education expenses by amounts paid with funds the student receives as:

- Payment for services, such as wages,
- A loan,
- A gift,
- An inheritance, or
- A withdrawal from the student's personal savings.

Do not reduce the qualified education expenses by any scholarship or fellowship reported as income on the student's tax return in the following situations.

- The use of the money is restricted to costs of attendance (such as room and board) other than qualified education expenses.
- The use of the money is not restricted and is used to pay education expenses that are not qualified (such as room and board).

**Example 1.** Joan paid \$3,000 for tuition and \$5,000 for room and board at University X. The university did not require her to pay any fees in addition to her tuition in order to enroll in or attend classes. To help pay these costs, she was awarded a \$2,000 scholarship and a \$4,000 student

The terms of the scholarship state that it can be used to pay any of Joan's college expenses. Because she applied it toward her tuition, the scholarship is tax free. Therefore, for purposes of figuring an education credit (American opportunity, Hope, or lifetime learning), she must first use the \$2,000 scholarship to reduce her tuition (her only qualified education expense). The student loan is not tax-free educational assistance, so she does not use it to reduce her qualified expenses. Joan is treated as having paid \$1,000 in qualified education expenses (\$3,000 tuition - \$2,000 scholarship).

**Example 2.** The facts are the same as in <u>Example 1</u>, except that Joan uses the \$2,000 scholarship to pay room and board, and, therefore, reports her entire scholarship as income on her tax return. In this case, the scholarship is allocated to expenses other than qualified education expenses. Joan is treated as paying the entire \$3,000 tuition with other funds and can figure her education credit on the entire \$3,000.

### **Expenses That Do Not Qualify**

Qualified education expenses do not include amounts paid for:

- Insurance,
- Medical expenses (including student health fees),
- Room and board,
- Transportation, or
- Similar personal, living, or family expenses.

This is true even if the amount must be paid to the institution as a condition of enrollment or attendance.

**Sports, games, hobbies, and noncredit courses.** Qualified education expenses generally do not include expenses that relate to any course of instruction or other education that involves sports, games or hobbies, or any noncredit course. However, if the course of instruction or other education is part of the student's degree program, these expenses can qualify.

Comprehensive or bundled fees. Some eligible educational institutions combine all of their fees for an academic period into one amount. If you do not receive or do not have access to an allocation showing how much you paid for qualified education expenses and how much you paid for personal expenses, such as those listed above, contact the institution. The institution is required to make this allocation and provide you with the amount you paid (or were billed) for qualified education expenses on Form 1098-T, Tuition Statement. See *Figuring the Credit*, later, for more information about Form 1098-T.

# Who Is an Eligible Student

To claim the American opportunity credit, the student for whom you pay qualified education expenses must be an eligible student. This is a student who meets all of the following requirements.

- The student did not have expenses that were used to figure an American opportunity credit in any 4 earlier tax years. This includes any tax year(s) in which you claimed the Hope credit for the same student.
- The student had not completed the first 4 years of postsecondary education (generally, the freshman, sophomore, junior, and senior years of college) before 2009.
- For at least one academic period beginning in 2009, the student was enrolled at least half-time in a program leading to a degree, certificate, or other recognized educational credential.

 The student has not been convicted of any federal or state felony for possessing or distributing a controlled substance as of the end of 2009.

These requirements are also shown in <u>Figure 2-2</u> on the next page.

Completion of first 4 years. A student who was awarded 4 years of academic credit for postsecondary work completed before 2009 has completed the first 4 years of postsecondary education. This student generally would not be an eligible student for purposes of the American opportunity credit.

**Exception.** Any academic credit awarded solely on the basis of the student's performance on proficiency examinations is disregarded in determining whether the student has completed 4 years of postsecondary education.

**Enrolled at least half-time.** A student was enrolled at least half-time if the student was taking at least half the normal full-time work load for his or her course of study.

The standard for what is half of the normal full-time work load is determined by each eligible educational institution. However, the standard may not be lower than any of those established by the U.S. Department of Education under the Higher Education Act of 1965.

**Example 1.** Mack graduated from high school in June 2008. In September, he enrolled in an undergraduate degree program at College U, and attended full-time for both the 2008 fall and 2009 spring semesters. For the 2009 fall semester, Mack was enrolled less than half-time. Because Mack was enrolled in an undergraduate degree program on at least a half-time basis for at least one academic period that began during 2008 and at least one academic period that began during 2009, he is an eligible student for tax years 2008 and 2009 (including the 2009 fall semester when he enrolled at College U on less than a half-time basis).

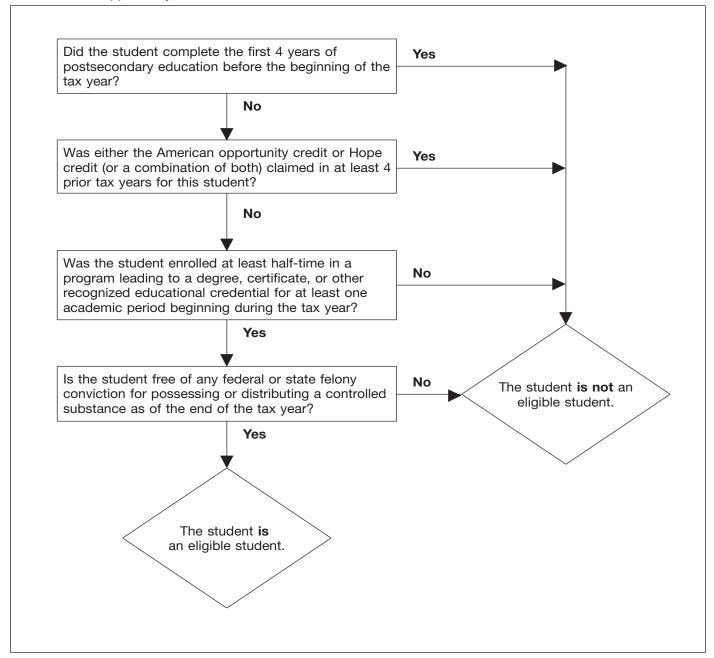
**Example 2.** After taking classes at College V on a part-time basis for a few years, Shelly became a full-time student for the 2009 spring semester. College V classified Shelly as a second-semester senior (fourth year) for the 2009 spring semester and as a first-semester graduate student (fifth year) for the 2009 fall semester. Because College V did not classify Shelly as having completed the first 4 years of postsecondary education as of the beginning of 2009, Shelly is an eligible student for tax year 2009. Therefore, the qualified education expenses paid for the 2009 spring semester and the 2009 fall semester are taken into account in calculating any American opportunity credit for 2009.

**Example 3.** During the 2008 fall semester, Larry was a high school student who took classes on a half-time basis at College X. Larry was not enrolled as part of a degree program at College X because College X only admits students to a degree program if they have a high school diploma or equivalent. Because Larry was not enrolled in a degree program at College X during 2008, Larry was not an eligible student for tax year 2008.

**Example 4.** The facts are the same as in *Example 3*. During the 2009 spring semester, Larry again attended College X but not as part of a degree program. Larry graduated from high school in June 2009. For the 2009 fall semester, Larry enrolled as a full-time student in College X as part of a degree program, and College X awarded Larry

Figure 2-2. Who Is an Eligible Student for the American Opportunity Credit?

This chart is provided to help you quickly decide whether a student is eligible for the American opportunity credit. See the text for more details.



credit for his prior coursework at College X. Because Larry was enrolled in a degree program at College X for the 2009 fall term on at least a half-time basis, Larry is an eligible student for all of tax year 2009. Therefore, the qualified education expenses paid for classes taken at College X during both the 2009 spring semester (during which Larry was not enrolled in a degree program) and the 2009 fall semester are taken into account in computing any American opportunity credit.

**Example 5.** Dee graduated from high school in June 2008. In January 2009, Dee enrolled in a 1-year postsecondary certificate program on a full-time basis to obtain a certificate as a travel agent. Dee completed the program in December 2009, and was awarded a certificate. In January

2010, she enrolled in a 1-year postsecondary certificate program on a full-time basis to obtain a certificate as a computer programmer. Dee is an eligible student for both tax years 2009 and 2010 because she meets the degree requirement, the work load requirement, and the year of study requirement for those years.

# Who Can Claim a Dependent's Expenses

If there are qualified education expenses for your dependent during a tax year, either you or your dependent, but

not both of you, can claim an American opportunity credit for your dependent's expenses for that year.

For you to claim an American opportunity credit for your dependent's expenses, you must also claim an exemption for your dependent. You do this by listing your dependent's name and other required information on Form 1040 (or Form 1040A), line 6c.

IF you	THEN only
claim an exemption on your tax return for a dependent who is an eligible student	you can claim the American opportunity credit based on that dependent's expenses. The dependent cannot claim the credit.
do <b>not</b> claim an exemption on your tax return for a dependent who is an eligible student (even if entitled to the exemption)	the dependent can claim the American opportunity credit. You cannot claim the credit based on this dependent's expenses.

Expenses paid by dependent. If you claim an exemption on your tax return for an eligible student who is your dependent, treat any expenses paid (or deemed paid) by your dependent as if you had paid them. Include these expenses when figuring the amount of your American opportunity credit.



Qualified education expenses paid directly to an eligible educational institution for your dependent under a court-approved divorce decree are

treated as paid by your dependent.

**Expenses paid by you.** If you claim an exemption for a dependent who is an eligible student, only you can include any expenses you paid when figuring the amount of the American opportunity credit. If neither you nor anyone else claims an exemption for the dependent, only the dependent can include any expenses you paid when figuring the American opportunity credit.

**Expenses paid by others.** Someone other than you, your spouse, or your dependent (such as a relative or former spouse) may make a payment directly to an eligible educational institution to pay for an eligible student's qualified education expenses. In this case, the student is treated as receiving the payment from the other person and, in turn, paying the institution. If you claim an exemption on your tax return for the student, you are considered to have paid the expenses.

**Example.** In 2009, Ms. Allen makes a payment directly to an eligible educational institution for her grandson Todd's qualified education expenses. For purposes of claiming an American opportunity credit, Todd is treated as receiving the money as a gift from his grandmother and, in turn, paying his qualified education expenses himself.

Unless an exemption for Todd is claimed on someone else's 2009 tax return, only Todd can use the payment to claim an American opportunity credit.

If anyone, such as Todd's parents, claims an exemption for Todd on his or her 2009 tax return, whoever claims the exemption may be able to use the expenses to claim an American opportunity credit. If anyone else claims an exemption for Todd, Todd cannot claim an American opportunity credit.

**Tuition reduction.** When an eligible educational institution provides a reduction in tuition to an employee of the

institution (or spouse or dependent child of an employee), the amount of the reduction may or may not be taxable. If it is taxable, the employee is treated as receiving a payment of that amount and, in turn, paying it to the educational institution on behalf of the student. For more information on tuition reductions, see *Qualified Tuition Reduction* in chapter 1.

# **Figuring the Credit**

The amount of the American opportunity credit (per eligible student) is the sum of:

- 1. 100% of the first \$2,000 of qualified education expenses you paid for the eligible student, and
- 2. 25% of the next \$2,000 of qualified education expenses you paid for that student.

The maximum amount of American opportunity credit you can claim in 2009 is \$2,500 times the number of eligible students. You can claim the full \$2,500 for each eligible student for whom you paid at least \$4,000 of qualified education expenses. However, the credit may be reduced based on your MAGI. See <u>Effect of the Amount of Your Income on the Amount of Your Credit</u> on the next page.

**Example.** Jack and Kay Ford are married and file a joint tax return. For 2009, they claim an exemption for their dependent daughter on their tax return. Their MAGI is \$70,000. Their daughter is in her junior (third) year of studies at the local university. Jack and Kay paid qualified education expenses of \$4,300 in 2009.

Jack and Kay, their daughter, and the local university meet all of the requirements for the American opportunity credit. Jack and Kay can claim a \$2,500 American opportunity credit in 2009. This is 100% of the first \$2,000 of qualified education expenses, plus 25% of the next \$2,000.

Form 1098-T. To help you figure your American opportunity credit, you should receive Form 1098-T. Generally, an eligible educational institution (such as a college or university) must send Form 1098-T (or acceptable substitute) to each enrolled student by February 1, 2010. An institution may choose to report either payments received (box 1), or amounts billed (box 2), for qualified education expenses. However, the amounts in boxes 1 and 2 of Form 1098-T might be different than what you actually paid. When figuring the credit, use only the amounts you paid or were deemed to have paid in 2009 for qualified education expenses.

In addition, your Form 1098-T should give you other information for that institution, such as adjustments made for prior years, the amount of scholarships or grants, reimbursements or refunds, and whether you were enrolled at least half-time or were a graduate student.

The eligible educational institution may ask for a completed Form W-9S, Request for Student's or Borrower's Taxpayer Identification Number and Certification, or similar statement to obtain the student's name, address, and taxpayer identification number.

# Effect of the Amount of Your Income on the Amount of Your Credit

The amount of your American opportunity credit is phased out (gradually reduced) if your MAGI is between \$80,000 and \$90,000 (\$160,000 and \$180,000 if you file a joint return). You cannot claim an American opportunity credit if your MAGI is \$90,000 or more (\$180,000 or more if you file a joint return).

**Modified adjusted gross income (MAGI).** For most taxpayers, MAGI is adjusted gross income (AGI) as figured on their federal income tax return.

**MAGI when using Form 1040A.** If you file Form 1040A, your MAGI is the AGI on line 22 of that form.

**MAGI when using Form 1040.** If you file Form 1040, your MAGI is the AGI on line 38 of that form, modified by adding back any:

- 1. Foreign earned income exclusion,
- 2. Foreign housing exclusion,
- 3. Foreign housing deduction,
- Exclusion of income by bona fide residents of American Samoa, and
- Exclusion of income by bona fide residents of Puerto Rico.

You can use Worksheet 2-1, below, to figure your MAGI.

# Worksheet 2-1. MAGI for the American Opportunity Credit

1.	Enter your adjusted gross income (Form 1040, line 38)
2.	Enter your foreign earned income exclusion and/or housing exclusion (Form 2555, line 45, or Form 2555-EZ, line 18) 2.
3.	Enter your foreign housing deduction (Form 2555, line 50)
4.	Enter the amount of income from Puerto Rico you are excluding 4
5.	Enter the amount of income from American Samoa you are excluding (Form 4563, line 15) 5
6.	Add the amounts on lines 2, 3, 4, and 5 6
7.	Add the amounts on lines 1 and 6. This is your modified adjusted gross income. Enter here and on Form 8863, line 11.

**Phaseout.** If your MAGI is within the range of incomes where the credit must be reduced, you will figure your reduced credit using lines 9–15 of Form 8863. The same method is shown in the following example.

**Example.** You are filing a joint return and your MAGI is \$165,000. In 2009, you paid \$5,000 of qualified education expenses.

You figure a tentative American opportunity credit of \$2,500 (100% of the first \$2,000 of qualified education expenses, plus 25% of the next \$2,000 of qualified education expenses).

Because your MAGI is within the range of incomes where the credit must be reduced, you must multiply your tentative credit (\$2,500) by a fraction. The numerator of the fraction is \$180,000 (the upper limit for those filing a joint return) minus your MAGI. The denominator is \$20,000, the range of incomes for the phaseout (\$160,000 to \$180,000). The result is the amount of your phased out (reduced) American opportunity credit (\$1,875).

$$\$2,500 \times \frac{\$180,000 - \$165,000}{\$20,000} = \$1,875$$

### **Refundable Part of Credit**

Forty percent of the American opportunity credit is refundable for most taxpayers. However, if you were under age 24 at the end of 2009 and the conditions listed below apply to you, you **cannot** claim any part of the American opportunity credit as a refundable credit on your tax return. Instead, your allowed credit (figured on Form 8863, Part V) will be used to reduce your tax as a nonrefundable credit only.

You do **not** qualify for a refund if items 1, 2, and 3 below apply to you.

- 1. You were:
  - a. Under age 18 at the end of 2009, or
  - Age 18 at the end of 2009 and your earned income (defined below) was less than one-half of your support (defined below), or
  - c. A full-time student over age 18 and under age 24 at the end of 2009 and your earned income (defined below) was less than one-half of your support (defined below).
- At least one of your parents was alive at the end of 2009.
- 3. You are not filing a joint return for 2009.

**Earned income.** Examples of earned income include wages, salaries, tips, and other taxable employee pay; net earnings from self-employment; and gross income received as a statutory employee. Statutory employees include full-time life insurance agents, certain agent or commission drivers and traveling salespersons, and certain homeworkers.

**Support.** Your support includes all amounts spent to provide you with food, lodging, clothing, education, medical and dental care, recreation, transportation, and similar necessities. To figure your support, count support provided by you, your parents, and others. However, a scholarship received by you is not considered support if you are a full-time student. See Publication 501, Exemptions, Standard Deduction, and Filing Information, for details.

# **Claiming the Credit**

You claim the American opportunity credit by completing Parts I, IV, and V of Form 8863 and submitting it with your Form 1040 or 1040A. Enter the nonrefundable part of the credit on Form 1040, line 49, or on Form 1040A, line 31.

Enter the refundable part of the credit on Form 1040, line 66, or on Form 1040A, line 43. A filled-in Form 8863 is shown at the end of this chapter.

# When Must the Credit Be Repaid (Recaptured)

If, after you file your 2009 tax return, you or someone else receives tax-free educational assistance for, or a refund of, an expense you used to figure an American opportunity credit on that return, you may have to repay all or part of the credit. You must refigure your American opportunity credit for 2009 as if the assistance or refund was received in 2009. Subtract the amount of the refigured credit from the amount of the credit you claimed. The result is the amount you must repay. Add the repayment (recapture) to your tax liability for the year in which you receive the assistance or refund. See the instructions for your tax return for that year to find out how to report the recapture amount. Your original 2009 tax return does not change.

**Example.** You paid \$7,000 tuition and fees in August 2009, and your child began college in September 2009. You filed your 2009 tax return on February 15, 2010, and claimed an American opportunity credit of \$2,500. After you filed your return, you received a refund of \$4,000. You

must refigure your 2009 American opportunity credit using \$3,000 of qualified education expenses instead of \$7,000. The refigured credit is \$2,250. Include the difference of \$250 in the total on the "Tax" line of your 2010 Form 1040 or 1040A.

# **Illustrated Example**

Bill Pass, age 28 and a single taxpayer, enrolled full-time at a local college to earn a degree in law enforcement. This is the first year of his postsecondary education. During 2009, he paid \$5,600 for his qualified 2009 tuition. He received Form 1098-T (shown below) from the college. He and the college meet all of the requirements for the American opportunity credit. Bill's MAGI is \$57,000. His income tax liability, before credits, is \$8,106. Bill claims no credits other than the American opportunity credit. He figures his American opportunity credit of \$2,500, of which \$1,000 is refundable, as shown on the Form 8863 on pages 18 and 19.

**Note.** In <u>Appendix A</u> at the end of this publication there is an example illustrating the use of Form 8863 when both the American opportunity credit and the lifetime learning credit are claimed on the same tax return.

		☐ CORRE	ΞC	CTED				
FILER'S name, street address, city, s  Monroe College Hometown, VA 22222	tate, ZIP	code, and telephone number	\$	Payments received for qualified tuition and related expenses 5600	Ol	MB No. 1545-1574		Tuition Statement
777-555-0000			\$	qualified tuition and related expenses		Form <b>1098-T</b>		Otatement
FILER'S federal identification no.		NT'S social security number	3	If this box is checked, your has changed its reporting n				Copy B
10-3456789	135-0	00-2468	L				Ш	For Student
STUDENT'S name			4	Adjustments made for a	5	Scholarships or grants	.	
Bill Pass				prior year				
			\$	}	\$			This is important
Street address (including apt. no.)			6	Adjustments to	7	Checked if the amour		tax information
5555 Happy Lane				scholarships or grants for a prior year		in box 1 or 2 includes amounts for an	5	and is being
City, state, and ZIP code				, ,		academic period beginning January -		furnished to the Internal Revenue
Hometown, VA 22222			\$			March 2010 ►		Service.
Service Provider/Acct. No. (see instr.	.)	8 Checked if at least	9	Checked if a	10	Ins. contract reimb./re	fund	
		half-time student		graduate student	\$			

Form **1098-T** (keep for your records)

Department of the Treasury - Internal Revenue Service

# Form **8863**

Education Credits (American Opportunity, Hope, and Lifetime Learning Credits)

► See separate Instructions to find out if you are eligible to take the credits.

► Attach to Form 1040 or Form 1040A.

OMB No. 1545-0074

2009

Attachment Sequence No. 50

Department of the Treasury Internal Revenue Service (99) Name(s) shown on return

Your social security number

Bill Pass 135-00-2468 Caution: You cannot take both an education credit and the tuition and fees deduction (see Form 8917) for the same student for the same year. Part I **American Opportunity Credit** Use Part II if you are claiming the Hope credit for a student attending school in a Midwestern disaster area. If you use Part II. vou cannot use Part I for any student. Caution: You cannot take the American opportunity credit for more than 4 tax years for the same student. 1 (c) Qualified (f) If column (d) is zero. (a) Student's name (b) Student's (d) Subtract \$2,000 (e) Multiply the expenses (see enter the amount from social security from the amount in amount in column (as shown on page 1 instructions). Do column (c). Otherwise, number (as column (c). If zero (d) by 25% (.25) of your tax return) not enter more add \$2,000 to the shown on page 1 or less, enter -0-. First name than \$4,000 for amount in column (e). of your tax return) Last name each student. Bill 135-00-2468 4,000 500 2,500 2,000 2 Tentative American opportunity credit. Add the amounts on line 1, column (f). Skip Part II if line 2 is more than zero. If you are taking the lifetime learning credit for a different student, go to Part III; Part II **Hope Credit** Use this part if you are claiming the Hope credit for a student attending school in a Midwestern disaster area and elect to waive the computation method in Part I for all students. Caution: You cannot take the Hope credit for more than 2 tax years for the same student. 3 (c) Qualified (a) Student's name (b) Student's (d) Enter the smaller (e) Add (f) Enter one-half expenses (see (as shown on page 1 column (c) and of the amount in social security of the amount in instructions). Do column (c) or of your tax return) number (as column (d) column (e) not enter more First name shown on page 1 of \$1,200\* than \$2,400\* for Last name your tax return) each student. \*For each student who attended an eligible educational institution in a Midwestern disaster area, **do not** enter more than \$4,800. \*\*For each student who attended an eligible educational institution in a Midwestern disaster area, enter the smaller of the amount in column (c) or \$2,400. Tentative Hope credit. Add the amounts on line 3, column (f). If you are taking the lifetime learning credit for a different student, go to Part III; otherwise, go to Part V . . . . . . . . . . . . . . Part III Lifetime Learning Credit. Caution: You cannot take the American opportunity credit or the Hope credit and the lifetime learning credit for the same student in the same year. 5 (a) Student's name (as shown on page 1 of your tax return) (b) Student's social security (c) Qualified number (as shown on page expenses (see 1 of your tax return) instructions) First name Last name Add the amounts on line 5, column (c), and enter the total . . . 6 7a Enter the smaller of line 6 or \$10,000 7a . . . . . . . . . . . . . . . For students who attended an eligible educational institution in a Midwestern disaster area, enter the smaller of \$10,000 or their qualified expenses included on line 6 (see special rules on page 3 of the instructions) . 7b 7с c Subtract line 7b from line 7a 8a Multiply line 7b by 40% (.40) 8a **b** Multiply line 7c by 20% (.20) 8b

For Paperwork Reduction Act Notice, see page 5 of separate instructions.

c Tentative lifetime learning credit. Add lines 8a and 8b. If you have an entry on line 2, go to Part IV; otherwise go to Part V

Cat. No. 25379M

Form **8863** (2009)

8c

Form 8863 (2009) Page **2** 

Part	IV Refundable American Opportunity Credit		
9	Enter the amount from line 2	9	2,500
10	Enter: \$180,000 if married filing jointly; \$90,000 if single, head of household, or qualifying widow(er)		
11	Enter the amount from Form 1040, line 38,* or Form 1040A, line 22		
12	Subtract line 11 from line 10. If zero or less, <b>stop</b> ; you cannot take any		
	education credit		
13	Enter: \$20,000 if married filing jointly; \$10,000 if single, head of household, or qualifying widow(er)		
14	If line 12 is:		
	• Equal to or more than line 13, enter 1.000 on line 14		
	Less than line 13, divide line 12 by line 13. Enter the result as a decimal (rounded to at least three places)	14	1 .000
15	Multiply line 9 by line 14. Caution: If you were under age 24 at the end of the year and meet		
	the conditions on page 5 of the instructions, you <b>cannot</b> take the refundable American opportunity		
	credit. Skip line 16, enter the amount from line 15 on line 17, and check this box	15	2,500
16	<b>Refundable American opportunity credit.</b> Multiply line 15 by 40% (.40). Enter the amount here and		
	on Form 1040, line 66, or Form 1040A, line 43. Then go to line 17 below	16	1,000
Part		47	1500
17	Subtract line 16 from line 15	17	1,500
18	Add line 4 and line 8c. If you have no entry on these lines, skip lines 19 through 24, and enter the amount from line 17 on line 25	18	0
19	Enter: \$120,000 if married filing jointly; \$60,000 if single, head of household, or qualifying widow(er)		
20	Enter the amount from Form 1040, line 38,* or Form 1040A, line 22		
21	Subtract line 20 from line 19. If zero or less, skip lines 22 and 23, and enter zero on line 24		
22	Enter: \$20,000 if married filing jointly; \$10,000 if single, head of household,		
	or qualifying widow(er)		
23	If line 21 is:		
	• Equal to or more than line 22, enter the amount from line 18 on line 24 and go to line 25		
	• Less than line 22, divide line 21 by line 22. Enter the result as a decimal (rounded to at least three places)	23	
24	Multiply line 18 by line 23	24	
25	Add line 17 and line 24. If zero, <b>stop;</b> you <b>cannot</b> take any nonrefundable education credit	25	1,500
26	Enter the amount from Form 1040, line 46, or Form 1040A, line 28	26	8,106
27	Enter the total, if any, of your credits from:		
	• Form 1040, lines 47, 48, and the amount from Schedule R entered on line 53 .	27	0
	● Form 1040A, lines 29 and 30		
28	Subtract line 27 from line 26. If zero or less, <b>stop</b> ; you <b>cannot</b> take any nonrefundable education		
	credit	28	8,106
29	Nonrefundable education credits. Enter the smaller of line 25 or line 28 here and on Form 1040, line 49, or Form 1040A, line 31	29	1,500
	*If you are filing Form 2555, 2555-F7, or 4563, or you are excluding income from Puerto Rico, see Pub. 970 for the	amour	nt to enter

Form **8863** (2009)

## 3.

# **Hope Credit**

### What's New

Additional requirements for claiming the Hope credit. The new American opportunity credit (chapter 2) has replaced the Hope credit for most taxpayers. However, a larger Hope credit (\$3,600 maximum) is available for students meeting the special rules for the Midwestern disaster areas. In order to claim the Hope credit for 2009, you must:

- Claim the Hope credit for at least one student attending an eligible institution in a Midwestern disaster area, and
- Choose not to claim the American opportunity credit for any student in 2009.

**Income limits increased.** The amount of your Hope credit for 2009 is gradually reduced (phased out) if your modified adjusted gross income (MAGI) is between \$50,000 and \$60,000 (\$100,000 and \$120,000 if you file a joint return). You cannot claim a credit if your MAGI is \$60,000 or more (\$120,000 or more if you file a joint return). This is an increase from the 2008 limits of \$48,000 and \$58,000 (\$96,000 and \$116,000 if filing a joint return). See *Effect of the Amount of Your Income on the Amount of Your Credit*, later, for more information.

## Introduction

For 2009, there are three tax credits available to help you offset the costs of higher education by reducing the amount of your income tax. They are the American opportunity credit, the Hope credit, and the lifetime learning credit. This chapter discusses the Hope credit. The American opportunity credit is discussed in <a href="mailto:chapter 2">chapter 2</a>. The lifetime learning credit is discussed in <a href="mailto:chapter 4">chapter 4</a>.

This chapter explains:

- Who can claim the Hope credit,
- What expenses qualify for the credit,
- Who is an eligible student,
- Who can claim a dependent's expenses,
- How to figure the credit,
- How to claim the credit, and
- When the credit must be repaid.

What is the tax benefit of the Hope credit. For the tax year, you may be able to claim a Hope credit of up to \$1,800 (\$3,600 if a student in a Midwestern disaster area) for qualified education expenses paid for each eligible student.

A tax credit reduces the amount of income tax you may have to pay. Unlike a deduction, which reduces the amount of income subject to tax, a credit directly reduces the tax itself. The Hope credit is a nonrefundable credit. This means that it can reduce your tax to zero, but if the credit is more than your tax the excess will not be refunded to you.

Your allowable Hope credit may be limited by the amount of your income and the amount of your tax.

Students in Midwestern disaster areas. To qualify for the special rules, a student must attend an eligible educational institution in a Midwestern disaster area. See <u>Table 4-2</u> at the end of chapter 4 for a list of qualifying disaster areas. For the expanded definition of qualified education expenses, see <u>Students in Midwestern disaster areas</u> under <u>Qualified Education Expenses</u>, later in this chapter.



You can choose the education benefit that will give you the lowest tax. You may want to compare the tuition and fees deduction (chapter 7) to

one or more of the education credits.

Overview of the Hope credit. See <u>Table 3-1</u>, below, for the basics of the Hope credit. The details are discussed in this chapter.

Can you claim more than one education credit this year. For each student, you can elect for any year only one of the credits. For example, if you elect to take the Hope credit for a child on your 2009 tax return, you cannot, for that same child, also claim the lifetime learning credit for 2009.

If you are eligible to claim the Hope credit and you are also eligible to claim the lifetime learning credit for the

Table 3-1. Overview of the Hope Credit

Maximum credit	Up to \$1,800 (\$3,600 if a student in a Midwestern disaster area) credit per eligible student
Additional requirement for 2009	At least one eligible student must be attending an eligible educational institution in a Midwestern disaster area
Limit on modified adjusted gross income (MAGI)	\$120,000 if married filling jointly; \$60,000 if single, head of household, or qualifying widow(er)
Refundable or nonrefundable	Nonrefundable — credit limited to the amount of tax you must pay on your taxable income
Number of years of postsecondary education	Available <b>ONLY</b> for the first <b>2</b> years of postsecondary education
Number of tax years credit available	Available <b>ONLY</b> for <b>2</b> tax years per eligible student
Type of degree required	Student must be pursuing an undergraduate degree or other recognized education credential
Number of courses	Student must be enrolled at least half time for at least one academic period that begins during the tax year
Felony drug conviction	No felony drug convictions on student's records
Qualified expenses	Tuition and fees required for enrollment (including amounts required to be paid to the institution for course-related books, supplies, and equipment). Additional expenses allowed for students in Midwestern disaster areas.
Payments for academic periods	Payments made in 2009 for academic periods beginning in 2009 and in the first 3 months of 2010

same student in the same year, you can choose to claim either credit, but not both.

If you pay qualified education expenses for more than one student in the same year, you can choose to take the Hope and lifetime learning credits on a per-student, per-year basis. This means that, for example, you can claim the Hope credit for one student and the lifetime learning credit for another student in the same year.

However, you cannot claim the Hope credit for one student and the American opportunity credit for another student in the same year. If you want to claim either of these credits for 2009, you must use the same credit (Hope or American opportunity) for all eligible students. And, in order to claim the Hope credit for any student, at least one of the students must qualify under the rules for the Midwestern disaster areas. None of the requirements in this paragraph will prevent any eligible student from claiming the lifetime learning credit.

Differences between the American opportunity, Hope, and lifetime learning credits. There are several differences between these three credits. For example, you can claim the Hope credit based on the same student's expenses for no more than 2 tax years. The American opportunity credit can be claimed for the same student for no more than 4 tax years, but any year in which the Hope credit was claimed counts towards the 4 years. There is no limit on the number of years for which you can claim a lifetime learning credit based on the same student's expenses. The differences between the three credits are shown in Appendix B near the end of this publication.

### Can You Claim the Credit

The following rules will help you determine if you are eligible to claim the Hope credit on your tax return.

### Who Can Claim the Credit

Generally, you can claim the Hope credit if all four of the following requirements are met.

- You pay qualified education expenses of higher education.
- You pay the education expenses for an eligible student.
- The eligible student is either yourself, your spouse, or a dependent for whom you claim an exemption on your tax return.
- You have at least one student attending an eligible educational institution in a Midwestern disaster area and choose not to claim the American opportunity credit for any student in 2009.

**Note.** Qualified education expenses paid by a dependent for whom you claim an exemption, or by a third party for that dependent, are considered paid by you.

"Qualified education expenses" are defined on this page under *What Expenses Qualify*. "Eligible students" are defined later under *Who Is an Eligible Student*. A "dependent for whom you claim an exemption" is defined later under *Who Can Claim a Dependent's Expenses*.

You may find Figure 3-1, on the next page, helpful in determining if you can claim a Hope credit on your tax return.

### Who Cannot Claim the Credit

You cannot claim the Hope credit for 2009 if any of the following apply.

- Your filing status is married filing separately.
- You are listed as a dependent in the Exemptions section on another person's tax return (such as your parents'). See Who Can Claim a Dependent's Expenses, later.
- Your modified adjusted gross income (MAGI) is \$60,000 or more (\$120,000 or more in the case of a joint return). MAGI is explained later under <u>Effect of the Amount of Your Income on the Amount of Your</u> <u>Credit.</u>
- You (or your spouse) were a nonresident alien for any part of 2009 and the nonresident alien did not elect to be treated as a resident alien for tax purposes. More information on nonresident aliens can be found in Publication 519, U.S. Tax Guide for Aliens.
- You claim the lifetime learning credit or a tuition and fees deduction for the same student in 2009.
- You claim the <u>American opportunity credit</u> for any student in 2009.

# What Expenses Qualify

The Hope credit is based on qualified education expenses you pay for yourself, your spouse, or a dependent for whom you claim an exemption on your tax return. Generally, the credit is allowed for qualified education expenses paid in 2009 for an academic period beginning in 2009 or in the first 3 months of 2010.

For example, if you paid \$1,500 in December 2009 for qualified tuition for the spring 2010 semester beginning in January 2010, you may be able to use that \$1,500 in figuring your 2009 credit.

**Academic period.** An academic period includes a semester, trimester, quarter, or other period of study (such as a summer school session) as reasonably determined by an educational institution. In the case of an educational institution that uses credit hours or clock hours and does not have academic terms, each payment period can be treated as an academic period.

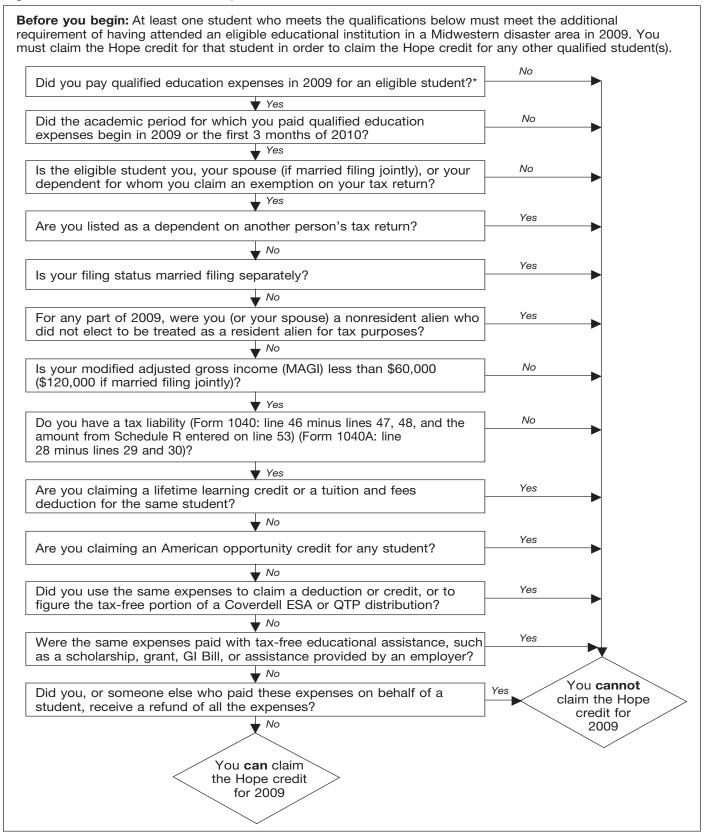
Paid with borrowed funds. You can claim a Hope credit for qualified education expenses paid with the proceeds of a loan. Use the expenses to figure the Hope credit for the year in which the expenses are paid, not the year in which the loan is repaid. Treat loan payments sent directly to the educational institution as paid on the date the institution credits the student's account.

**Student withdraws from class(es).** You can claim a Hope credit for qualified education expenses not refunded when a student withdraws.

# **Qualified Education Expenses**

For purposes of the Hope credit, qualified education expenses are tuition and certain related expenses required for enrollment or attendance at an eligible educational institution.

Figure 3-1. Can You Claim the Hope Credit for 2009?



<sup>\*</sup>Qualified education expenses paid by a dependent for whom you claim an exemption, or by a third party for that dependent, are considered paid by you.

Eligible educational institution. An eligible educational institution is any college, university, vocational school, or other postsecondary educational institution eligible to participate in a student aid program administered by the U.S. Department of Education. It includes virtually all accredited public, nonprofit, and proprietary (privately owned profit-making) postsecondary institutions. The educational institution should be able to tell you if it is an eligible educational institution.

Certain educational institutions located outside the United States also participate in the U.S. Department of Education's Federal Student Aid (FSA) programs.

**Related expenses.** Student-activity fees and expenses for course-related books, supplies, and equipment are included in qualified education expenses only if the fees and expenses must be paid to the institution as a condition of enrollment or attendance.

In the following examples, assume that each student is an eligible student at an eligible educational institution.

**Example 1.** Jackson is a sophomore in University V's degree program in dentistry. This year, in addition to tuition, he is required to pay a fee to the university for the rental of the dental equipment he will use in this program. Because the equipment rental fee must be paid to University V for enrollment and attendance, Jackson's equipment rental fee is a qualified expense.

**Example 2.** Donna and Charles, both first-year students at College W, are required to have certain books and other reading materials to use in their mandatory first-year classes. The college has no policy about how students should obtain these materials, but any student who purchases them from College W's bookstore will receive a bill directly from the college. Charles bought his books from a friend, so what he paid for them is not a qualified education expense. Donna bought hers at College W's bookstore. Although Donna paid College W directly for her first-year books and materials, her payment is not a qualified expense because the books and materials are not required to be purchased from College W for enrollment or attendance at the institution.

**Example 3.** When Marci enrolled at College X for her freshman year, she had to pay a separate student activity fee in addition to her tuition. This activity fee is required of all students, and is used solely to fund on-campus organizations and activities run by students, such as the student newspaper and the student government. No portion of the fee covers personal expenses. Although labeled as a student activity fee, the fee is required for Marci's enrollment and attendance at College X. Therefore, it is a qualified expense.

**Students in Midwestern disaster areas.** The definition of qualified education expenses is expanded for students in these areas. In addition to tuition and fees required for enrollment or attendance at an eligible educational institution, qualified education expenses for students in Midwestern disaster areas include the following.

- Books, supplies, and equipment required for enrollment or attendance at an eligible educational institution.
- For a special needs student, expenses that are necessary for that person's enrollment or attendance at an eligible educational institution.

- For a student who is at least a half-time student, the reasonable costs of room and board, but only to the extent that the costs are not more than the greater of the following two amounts.
  - a. The allowance for room and board, as determined by the eligible educational institution, that was included in the cost of attendance (for federal financial aid purposes) for a particular academic period and living arrangement of the student.
  - The actual amount charged if the student is residing in housing owned or operated by the eligible educational institution.

You will need to contact the eligible educational institution for qualified room and board costs.

### No Double Benefit Allowed

You cannot do any of the following.

- Deduct higher education expenses on your income tax return (as, for example, a business expense) and also claim a Hope credit based on those same expenses.
- Claim a Hope credit in the same year that you are claiming a tuition and fees deduction for the same student.
- Claim a Hope credit and a lifetime learning credit based on the same qualified education expenses.
- Claim a Hope credit based on the same expenses used to figure the tax-free portion of a distribution from a Coverdell education savings account (ESA) or qualified tuition program (QTP). See Coordination With American Opportunity, Hope, and Lifetime Learning Credits in chapter 8 (Coverdell ESA) and chapter 9 (QTP).
- Claim a credit based on qualified education expenses paid with tax-free educational assistance, such as a scholarship, grant, or assistance provided by an employer. See Adjustments to Qualified Education Expenses, next.

# Adjustments to Qualified Education Expenses

If you pay qualified education expenses with certain tax-free funds, you cannot claim a credit for those amounts. You must reduce the qualified education expenses by the amount of any tax-free educational assistance and refund(s) you received.

Tax-free educational assistance. This includes:

- The tax-free parts of scholarships and fellowships (see chapter 1),
- Pell grants (see chapter 1),
- Employer-provided educational assistance (see chapter 12),
- Veterans' educational assistance (see <u>chapter 1</u>) and
- Any other nontaxable (tax-free) payments (other than gifts or inheritances) received as educational assistance.

**Refunds.** Qualified education expenses do not include expenses for which you, or someone else who paid qualified education expenses on behalf of a student, receive a refund. (For information on expenses paid by a dependent student or third party, see <a href="Who Can Claim a Dependent's Expenses">Who Can Claim a Dependent's Expenses</a>, later in this chapter.)

If a refund of expenses paid in 2009 is received before you file your tax return for 2009, simply reduce the amount of the expenses paid by the amount of the refund received. If the refund is received after you file your 2009 tax return, see When Must the Credit Be Repaid (Recaptured), later.

You are considered to receive a refund of expenses when an eligible educational institution refunds loan proceeds to the lender on behalf of the borrower. Follow the above instructions according to when you are considered to receive the refund.

Amounts that do not reduce qualified education expenses. Do not reduce qualified education expenses by amounts paid with funds the student receives as:

- Payment for services, such as wages,
- A loan,
- A gift,
- · An inheritance, or
- A withdrawal from the student's personal savings.

Do not reduce the qualified education expenses by any scholarship or fellowship reported as income on the student's tax return in the following situations.

- The use of the money is restricted to costs of attendance (such as room and board) other than qualified education expenses.
- The use of the money is not restricted and is used to pay education expenses that are not qualified (such as room and board).

For examples, see <u>Adjustments to Qualified Education</u> <u>Expenses</u> in chapter 2.

## **Expenses That Do Not Qualify**

Qualified education expenses do not include amounts paid for:

- Insurance,
- Medical expenses (including student health fees),
- Room and board (but see <u>Students in Midwestern</u> <u>disaster areas</u> under <u>Qualified Education Expenses</u>, earlier, for an exception),
- Transportation, or
- Similar personal, living, or family expenses.

This is true even if the amount must be paid to the institution as a condition of enrollment or attendance.

**Sports, games, hobbies, and noncredit courses.** Qualified education expenses generally do not include expenses that relate to any course of instruction or other education that involves sports, games or hobbies, or any noncredit course. However, if the course of instruction or other education is part of the student's degree program, these expenses can qualify.

Comprehensive or bundled fees. Some eligible educational institutions combine all of their fees for an academic

period into one amount. If you do not receive or do not have access to an allocation showing how much you paid for qualified education expenses and how much you paid for personal expenses, such as those listed above, contact the institution. The institution is required to make this allocation and provide you with the amount you paid (or were billed) for qualified education expenses on Form 1098-T, Tuition Statement. See <u>Figuring the Credit</u>, later, for more information about Form 1098-T.

# Who Is an Eligible Student

To claim the Hope credit, the student for whom you pay qualified education expenses must be an eligible student. This is a student who meets all of the following requirements.

- The student did not have expenses that were used to figure a Hope credit in any 2 earlier tax years.
- The student had not completed the first 2 years of postsecondary education (generally, the freshman and sophomore years of college) before 2009.
- For at least one academic period beginning in 2009, the student was enrolled at least half-time in a program leading to a degree, certificate, or other recognized educational credential.
- The student has not been convicted of any federal or state felony for possessing or distributing a controlled substance as of the end of 2009.

These requirements are also shown in <u>Figure 3-2</u> on the next page.

Completion of first 2 years. A student who was awarded 2 years of academic credit for postsecondary work completed before 2009 has completed the first 2 years of postsecondary education. This student generally would not be an eligible student for purposes of the Hope credit.

**Exception.** Any academic credit awarded solely on the basis of the student's performance on proficiency examinations is disregarded in determining whether the student has completed 2 years of postsecondary education.

**Enrolled at least half-time.** A student was enrolled at least half-time if the student was taking at least half the normal full-time work load for his or her course of study.

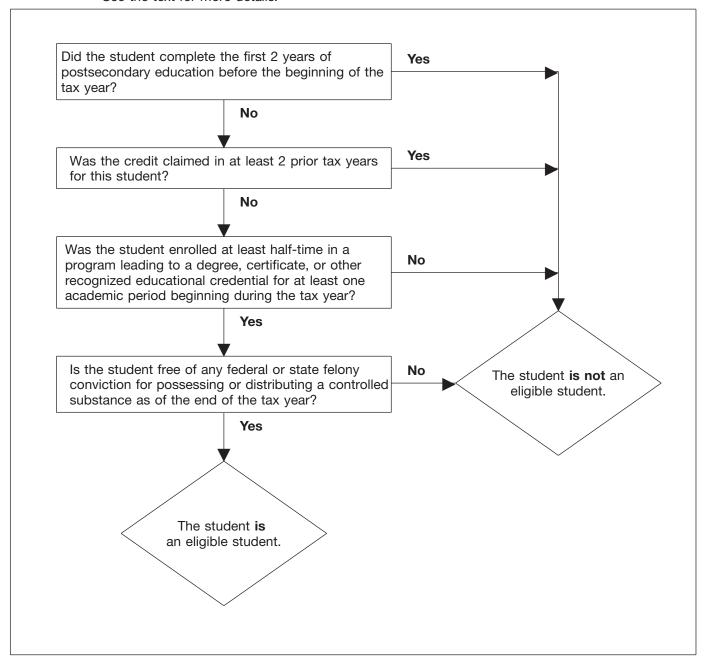
The standard for what is half of the normal full-time work load is determined by each eligible educational institution. However, the standard may not be lower than any of those established by the U.S. Department of Education under the Higher Education Act of 1965.

**Example 1.** Marty graduated from high school in June 2008. In September, he enrolled in an undergraduate degree program at College U, and attended full-time for both the 2008 fall and 2009 spring semesters. For the 2009 fall semester, Marty was enrolled less than half-time. Because Marty was enrolled in an undergraduate degree program on at least a half-time basis for at least one academic period that began during 2008 and at least one academic period that began during 2009, he is an eligible student for tax years 2008 and 2009 (including the 2009 fall semester when he enrolled at College U on less than a half-time basis).

**Example 2.** After taking classes at College V on a half-time basis for the 2008 spring and fall semesters,

Figure 3-2. Who Is an Eligible Student for the Hope Credit?

This chart is provided to help you quickly decide whether a student is eligible for the Hope credit. See the text for more details.



Sharon became a full-time student for the 2009 spring semester. College V classified Sharon as a second-semester sophomore for the 2009 spring semester and as a first-semester junior for the 2009 fall semester. Because College V did not classify Sharon as having completed the first 2 years of postsecondary education as of the beginning of 2009, Sharon is an eligible student for tax year 2009. Therefore, the qualified education expenses paid for the 2009 spring semester and the 2009 fall semester are taken into account in calculating any Hope credit for 2009.

**Example 3.** During the 2008 fall semester, Luis was a high school student who took classes on a half-time basis at College X. Luis was not enrolled as part of a degree

program at College X because College X only admits students to a degree program if they have a high school diploma or equivalent. Because Luis was not enrolled in a degree program at College X during 2008, Luis was not an eligible student for tax year 2008.

**Example 4.** The facts are the same as in *Example 3*. During the 2009 spring semester, Luis again attended College X but not as part of a degree program. Luis graduated from high school in June 2009. For the 2009 fall semester, Luis enrolled as a full-time student in College X as part of a degree program, and College X awarded Luis credit for his prior coursework at College X. Because Luis was enrolled in a degree program at College X for the 2009 fall term on at least a half-time basis, Luis is an eligible

student for all of tax year 2009. Therefore, the qualified education expenses paid for classes taken at College X during both the 2009 spring semester (during which Luis was not enrolled in a degree program) and the 2009 fall semester are taken into account in computing any Hope credit.

Example 5. Diana graduated from high school in June 2007. In January 2008, Diana enrolled in a 1-year postsecondary certificate program on a full-time basis to obtain a certificate as a travel agent. Diana completed the program in December 2008 and was awarded a certificate. In January 2009, she enrolled in a 1-year postsecondary certificate program on a full-time basis to obtain a certificate as a computer programmer. Diana is an eligible student for both tax years 2008 and 2009 because she meets the degree requirement, the work load requirement, and the year of study requirement for those years.

# Who Can Claim a Dependent's Expenses

If there are qualified education expenses for your dependent during a tax year, either you or your dependent, but not both of you, can claim a Hope credit for your dependent's expenses for that year.

For you to claim a Hope credit for your dependent's expenses, you must also claim an exemption for your dependent. You do this by listing your dependent's name and other required information on Form 1040 (or Form 1040A), line 6c.

IF you	THEN only
claim an exemption on your tax return for a dependent who is an eligible student	you can claim the Hope credit based on that dependent's expenses. The dependent cannot claim the credit.
do <b>not</b> claim an exemption on your tax return for a dependent who is an eligible student (even if entitled to the exemption)	the dependent can claim the Hope credit. You cannot claim the credit based on this dependent's expenses.

Expenses paid by dependent. If you claim an exemption on your tax return for an eligible student who is your dependent, treat any expenses paid (or deemed paid) by your dependent as if you had paid them. Include these expenses when figuring the amount of your Hope credit.



Qualified education expenses paid directly to an eligible educational institution for your dependent under a court-approved divorce decree are

treated as paid by your dependent.

Expenses paid by you. If you claim an exemption for a dependent who is an eligible student, only you can include any expenses you paid when figuring the amount of the Hope credit. If neither you nor anyone else claims an exemption for the dependent, only the dependent can include any expenses you paid when figuring the Hope

**Expenses paid by others.** Someone other than you, your spouse, or your dependent (such as a relative or former spouse) may make a payment directly to an eligible educational institution to pay for an eligible student's qualified education expenses. In this case, the student is treated as receiving the payment from the other person and, in turn, paying the institution. If you claim an exemption on your tax return for the student, you are considered to have paid the expenses.

**Example.** In 2009, Ms. Allen makes a payment directly to an eligible educational institution for her grandson Todd's qualified education expenses. For purposes of claiming a Hope credit, Todd is treated as receiving the money as a gift from his grandmother and, in turn, paying his qualified education expenses himself.

Unless an exemption for Todd is claimed on someone else's 2009 tax return, only Todd can use the payment to claim a Hope credit.

If anyone, such as Todd's parents, claims an exemption for Todd on his or her 2009 tax return, whoever claims the exemption may be able to use the expenses to claim a Hope credit. If anyone else claims an exemption for Todd, Todd cannot claim a Hope credit.

Tuition reduction. When an eligible educational institution provides a reduction in tuition to an employee of the institution (or spouse or dependent child of an employee), the amount of the reduction may or may not be taxable. If it is taxable, the employee is treated as receiving a payment of that amount and, in turn, paying it to the educational institution on behalf of the student. For more information on tuition reductions, see Qualified Tuition Reduction in chap-

# **Figuring the Credit**

The amount of the Hope credit (per eligible student) is the sum of:

- 1. 100% of the first \$1,200 (\$2,400 if a student in a Midwestern disaster area) of qualified education expenses you paid for the eligible student, and
- 50% of the next \$1,200 (\$2,400 if a student in a Midwestern disaster area) of qualified education expenses you paid for that student.

The maximum amount of Hope credit you can claim in 2009 is \$1,800 (\$3,600 if a student in a Midwestern disaster area) times the number of eligible students. You can claim the full \$1,800 (\$3,600) for each eligible student for whom you paid at least \$2,400 (\$4,800) of qualified education expenses. However, the credit may be reduced based on your MAGI. See Effect of the Amount of Your Income on the Amount of Your Credit on the next page.

Example. Jon and Karen Frost are married and file a joint tax return. For 2009, they claim an exemption for their dependent daughter on their tax return. Their MAGI is \$70,000. Their daughter is in her sophomore (second) year of studies at the local university, which is in a Midwestern disaster area. Jon and Karen paid qualified education expenses of \$4,300 in 2009.

Jon and Karen, their daughter, and the local university meet all of the requirements for the Hope credit. Jon and Karen can claim a \$3,350 Hope credit in 2009. This is 100% of the first \$2,400 of qualified education expenses, plus 50% of the remaining \$1,900.

Form 1098-T. To help you figure your Hope credit, you should receive Form 1098-T. Generally, an eligible educational institution (such as a college or university) must send Form 1098-T (or acceptable substitute) to each enrolled student by February 1, 2010. An institution may choose to report either payments received (box 1), or amounts billed (box 2), for qualified education expenses. However, the amounts in boxes 1 and 2 of Form 1098-T might be different from what you actually paid. When figuring the credit, use only the amounts you paid or were deemed to have paid in 2009 for qualified education expenses.

In addition, your Form 1098-T should give you other information for that institution, such as adjustments made for prior years, the amount of scholarships or grants, reimbursements or refunds, and whether you were enrolled at least half-time or were a graduate student.

The eligible educational institution may ask for a completed Form W-9S, Request for Student's or Borrower's Taxpayer Identification Number and Certification, or similar statement to obtain the student's name, address, and taxpayer identification number.

# Effect of the Amount of Your Income on the Amount of Your Credit

The amount of your Hope credit is phased out (gradually reduced) if your MAGI is between \$50,000 and \$60,000 (\$100,000 and \$120,000 if you file a joint return). You cannot claim a Hope credit if your MAGI is \$60,000 or more (\$120,000 or more if you file a joint return).

**Modified adjusted gross income (MAGI).** For most taxpayers, MAGI is adjusted gross income (AGI) as figured on their federal income tax return.

**MAGI when using Form 1040A.** If you file Form 1040A, your MAGI is the AGI on line 22 of that form.

**MAGI when using Form 1040.** If you file Form 1040, your MAGI is the AGI on line 38 of that form, modified by adding back any:

- 1. Foreign earned income exclusion,
- 2. Foreign housing exclusion,
- 3. Foreign housing deduction,
- Exclusion of income by bona fide residents of American Samoa, and
- Exclusion of income by bona fide residents of Puerto Rico.

You can use Worksheet 3-1, next, to figure your MAGI.

### Worksheet 3-1. MAGI for the Hope Credit

1.	Enter your adjusted gross income (Form 1040, line 38)	1
2.	Enter your foreign earned income exclusion and/or housing exclusion (Form 2555, line 45, or Form 2555-EZ, line 18) 2	
3.	Enter your foreign housing deduction (Form 2555, line 50)	
4.	Enter the amount of income from Puerto Rico you are excluding 4.	
5.	Enter the amount of income from American Samoa you are excluding (Form 4563, line 15) 5	
6.	Add the amounts on lines 2, 3, 4, and 5	6
7.	Add the amounts on lines 1 and 6. This is your <b>modified adjusted gross income</b> . Enter this amount on Form 8863, line 20	7

**Phaseout.** If your MAGI is within the range of incomes where the credit must be reduced, you will figure your reduced credit using lines 17–29 of Form 8863. The same method is shown in the following example.

**Example.** You are filing a joint return and your MAGI is \$101,000. In 2009, you paid \$5,000 of qualified education expenses.

You figure a tentative Hope credit of \$1,800 (100% of the first \$1,200 of qualified education expenses, plus 50% of the next \$1,200 of qualified education expenses).

Because your MAGI is within the range of incomes where the credit must be reduced, you must multiply your tentative credit (\$1,800) by a fraction. The numerator of the fraction is \$120,000 (the upper limit for those filing a joint return) minus your MAGI. The denominator is \$20,000, the range of incomes for the phaseout (\$100,000 to \$120,000). The result is the amount of your phased out (reduced) Hope credit (\$1,710).

$$$1,800 \times \frac{$120,000 - $101,000}{$20,000} = $1,710$$

# **Claiming the Credit**

You claim the Hope credit by completing Parts II and V of Form 8863 and submitting it with your Form 1040 or 1040A. Enter the credit on Form 1040, line 49, or on Form 1040A, line 31. A filled-in Form 8863 is shown at the end of this chapter.

# When Must the Credit Be Repaid (Recaptured)

If, after you file your 2009 tax return, you or someone else receives tax-free educational assistance for, or a refund of, an expense you used to figure a Hope credit on that return, you may have to repay all or part of the credit. You must refigure your Hope credit for 2009 as if the assistance or refund was received in 2009. Subtract the amount of the refigured credit from the amount of the credit you claimed. The result is the amount you must repay. Add the repayment (recapture) to your tax liability for the year in which you receive the assistance or refund. See the instructions for your tax return for that year to find out how to report the recapture amount. Your original 2009 tax return does not change.

**Example.** You paid \$8,000 tuition and fees in December 2009, and your child began college in January 2010. You filed your 2009 tax return on February 15, 2010, and claimed a Hope credit of \$1,800. After you filed your return, your child dropped two courses and you received a refund of \$6,000. You must refigure your 2009 Hope credit using \$2,000 of qualified education expenses instead of \$8,000. The refigured credit is \$1,600. Include the difference of \$200 in the total on the "Tax" line of your 2010 Form 1040 or 1040A.

# **Illustrated Example**

Jim Grant, a single taxpayer, enrolled full-time at a local college in a Midwestern disaster area to earn a degree in computer science. This is the first year of his postsecondary education. During 2009, he paid \$5,000 for his qualified 2009 tuition. He received Form 1098-T (shown below) from the college. He and the college meet all of the requirements for the Hope credit. Jim's MAGI is \$37,000. His income tax liability, before credits, is \$3,734. He claims no credits other than the Hope credit. He figures his credit of \$3,600 as shown on the Form 8863 on pages 29 and 30.

□ CORRECTED □ □ □ □ □ □ □ □ □ □ □ □ □ □ □ □ □ □ □							
FILER'S name, street address, city, state, ZIP code, and telephone number  State University  Metropolis, OH 72727			Payments received for qualified tuition and related expenses 5000	OMB No. 1545-1574		Tuition	
			Amounts billed for qualified tuition and related expenses	Form 1098-T		Statement	
FILER'S federal identification no. 10-1234567	STUDENT'S social security numb		If this box is checked, your has changed its reporting m			Copy B For Student	
STUDENT'S name			Adjustments made for a	5 Scholarships or gra	nts		
Jim Grant		\$	prior year	\$		This is important	
Street address (including apt. no.)			Adjustments to	7 Checked if the amo		tax information	
1010 Anywhere St.			scholarships or grants for a prior year	in box 1 or 2 included amounts for an	des	and is being furnished to the	
City, state, and ZIP code				academic period beginning January	_	Internal Revenue	
Hometown, OH 77777		\$		March 2010 ►		Service.	
Service Provider/Acct. No. (see instr.	) 8 Checked if at least	9	Checked if a	10 Ins. contract reimb	./refund		
	half-time student		graduate student	\$			

Form 1098-T (keep for your records)

Department of the Treasury - Internal Revenue Service

# Form **8863**

Education Credits (American Opportunity, Hope, and Lifetime Learning Credits)

► See separate Instructions to find out if you are eligible to take the credits.

► Attach to Form 1040 or Form 1040A.

OMB No. 1545-0074

2009

Attachment Sequence No. 50

Department of the Treasury
Internal Revenue Service (99)

Your social security number

	) shown on return						and security number	
	lim Grant <b>on: Y</b> ou <b>cannot</b> take both an e	duantian aradit and tha	tuition and food de	aduation (ago For	n 9017) for the		000-00-4321	
Part	American Opportu Use Part II if you are of Part II, you cannot us		dit for a student a	attending school	in a Midweste	ern disaster	area. If you use	;ai
-	(a) Student's name (as shown on page 1 of your tax return) First name Last name	(b) Student's social security number (as shown on page 1 of your tax return)	(c) Qualified expenses (see instructions). Do not enter more than \$4,000 for each student.	(d) Subtract \$	(e) M amour zero (d) by	fultiply the at in column v 25% (.25)	(f) If column (d) is z enter the amount fi column (c). Otherw add \$2,000 to th amount in column	rom /ise, ne
r	Fentative American opport more than zero. If you are otherwise, go to Part IV	taking the lifetime lea	arning credit for	a different stud	ent, go to Pa	ırt III;		
Part	Use this part if you ar waive the computation	e claiming the Hope c on method in Part I for take the Hope credit	all students.	-			er area and elect	t to
3	(a) Student's name (as shown on page 1 of your tax return) First name Last name	(b) Student's social security number (as shown on page 1 of your tax return)	(c) Qualified expenses (see instructions). Do not enter more than \$2,400* for each student.	¢1 200*	nt in colur	e) Add mn (c) and lumn (d)	and of the amount in	
-	Jim Ərant	000-00-4321	4,800	2,400		7,200	3,600	
4 1	For each student who attended *For each student who attended to a student who attended to a student. Additionally the student, and the student, and the student is student, and the student is student.	an eligible educational inst	itution in a Midweste 3, column (f). If	ern disaster area, er you are taking t	nter the <b>smaller</b> o he lifetime lea	of the amount		400.
Part	III Lifetime Learning		u <b>cannot</b> take th	e American opp				he
5		(a) Student's name (as shown on page 1 of your tax return)  (b) Student's number (as 1 of your tax return)		(b) Student's s number (as sh 1 of your to	own on page	wn on page expenses (see		
6 7a b	Add the amounts on line 5 Enter the <b>smaller</b> of line 6 For students who attended a of \$10,000 or their qualified 6	or \$10,000 n eligible educational in	stitution in a Midw	estern disaster ar	 ea, enter the <b>sn</b>	I		
с 8а	Subtract line 7b from line 7 Multiply line 7b by 40% (.4	7a				. 7c . 8a		

c Tentative lifetime learning credit. Add lines 8a and 8b. If you have an entry on line 2, go to Part IV; otherwise go to Part V

8c

Form 8863 (2009) Page **2** 

Part	IV Refundable American Opportunity Credit		
9	Enter the amount from line 2	9	
10	Enter: \$180,000 if married filing jointly; \$90,000 if single, head of		
	household, or qualifying widow(er)		
11	Enter the amount from Form 1040, line 38,* or Form 1040A, line 22		
12	Subtract line 11 from line 10. If zero or less, <b>stop</b> ; you cannot take any		
	education credit	_	
13	Enter: \$20,000 if married filing jointly; \$10,000 if single, head of household, or qualifying widow(er)		
14	If line 12 is:		
	• Equal to or more than line 13, enter 1.000 on line 14		
	Less than line 13, divide line 12 by line 13. Enter the result as a decimal (rounded to at least three places)	14	
15	Multiply line 9 by line 14. Caution: If you were under age 24 at the end of the year and meet		
	the conditions on page 5 of the instructions, you <b>cannot</b> take the refundable American opportunity	45	
16	credit. Skip line 16, enter the amount from line 15 on line 17, and check this box <b>Parameters</b> Refundable American opportunity credit. Multiply line 15 by 40% (.40). Enter the amount here and	15	
16	on Form 1040, line 66, or Form 1040A, line 43. Then go to line 17 below	16	
Part		10	
17	Subtract line 16 from line 15	17	
18	Add line 4 and line 8c. If you have no entry on these lines, skip lines 19 through 24, and enter the		
	amount from line 17 on line 25	18	3,600
19	Enter: \$120,000 if married filing jointly; \$60,000 if single, head of		
	household, or qualifying widow(er)		
20	Enter the amount from Form 1040, line 38,* or Form 1040A, line 22 <b>20</b> 37,000		
21	Subtract line 20 from line 19. If zero or less, skip lines 22 and 23, and enter		
	zero on line 24	_	
22	Enter: \$20,000 if married filing jointly; \$10,000 if single, head of household, or qualifying widow(er)		
23	or qualifying widow(er)		
20	• Equal to or more than line 22, enter the amount from line 18 on line 24 and go to line 25		
	• Less than line 22, divide line 21 by line 22. Enter the result as a decimal (rounded to at least three		
	places)	23	
24	Multiply line 18 by line 23	24	3,600
25	Add line 17 and line 24. If zero, <b>stop;</b> you <b>cannot</b> take any nonrefundable education credit	25	3,600
26	Enter the amount from Form 1040, line 46, or Form 1040A, line 28	26	3,734
27	Enter the total, if any, of your credits from:		
	• Form 1040, lines 47, 48, and the amount from Schedule R entered on line 53 .	. 27	0
	• Form 1040A, lines 29 and 30		
28	Subtract line 27 from line 26. If zero or less, <b>stop</b> ; you <b>cannot</b> take any nonrefundable education		3,734
29	credit	28	U, / UFT
29	line 49, or Form 1040A, line 31	, 29	3,600
	**If you are filing Form 2555-555-57 or 4563, or you are excluding income from Puerto Pice, see Pub. 970 for the		

Form **8863** (2009)

# **Lifetime Learning** Credit

### What's New

Income limits increased. The amount of your lifetime learning credit for 2009 is gradually reduced (phased out) if your modified adjusted gross income (MAGI) is between \$50,000 and \$60,000 (\$100,000 and \$120,000 if you file a joint return). You cannot claim a credit if your MAGI is \$60,000 or more (\$120,000 or more if you file a joint return). This is an increase from the 2008 limits of \$48,000 and \$58,000 (\$96,000 and \$116,000 if filing a joint return). See Effect of the Amount of Your Income on the Amount of Your Credit, later, for more information.

### Introduction

For 2009, there are three tax credits available to help you offset the costs of higher education by reducing the amount of your income tax. They are the American opportunity credit, the Hope credit, and the lifetime learning credit. This chapter discusses the lifetime learning credit. The American opportunity credit is discussed in chapter 2. The Hope credit is discussed in chapter 3.

This chapter explains:

- Who can claim the lifetime learning credit,
- What expenses qualify for the credit,
- Who is an eligible student,
- Who can claim a dependent's expenses,
- How to figure the credit,
- How to claim the credit, and
- When the credit must be repaid.

What is the tax benefit of the lifetime learning credit. For the tax year, you may be able to claim a lifetime learning credit of up to \$2,000 (\$4,000 for students in Midwestern disaster areas) for qualified education expenses paid for all eligible students. There is no limit on the number of years the lifetime learning credit can be claimed for each student.

A tax credit reduces the amount of income tax you may have to pay. Unlike a deduction, which reduces the amount of income subject to tax, a credit directly reduces the tax itself. The lifetime learning credit is a nonrefundable credit. This means that it can reduce your tax to zero, but if the credit is more than your tax the excess will not be refunded to you.

Your allowable lifetime learning credit may be limited by the amount of your income and the amount of your tax.

Students in Midwestern disaster areas. To qualify for the special rules, a student must attend an eligible educational institution in a Midwestern disaster area. See Table 4-2 at the end of this chapter for a list of qualifying disaster areas. For the expanded definition of qualified education expenses, see Students in Midwestern disaster areas, under Qualified Education Expenses, later in this chapter.



You can choose the education benefit that will give you the lowest tax. You may want to compare the tuition and fees deduction (chapter 7) to one or more of the education credits.

Can you claim more than one education credit this **year.** For each student, you can elect for any year only one of the credits. For example, if you elect to take the lifetime learning credit for a child on your 2009 tax return, you cannot, for that same child, also claim the Hope credit or an American opportunity credit for 2009.

If you are eligible to claim the lifetime learning credit and you are also eligible to claim the American opportunity credit (or the Hope credit) for the same student in the same year, you can choose to claim either credit, but not both.

If you pay qualified education expenses for more than one student in the same year, you can choose to take certain credits on a per-student, per-year basis. This means that, for example, you can claim the Hope credit (or the American opportunity credit) for one student and the lifetime learning credit for another student in the same year. However, this does not apply when the choice is between the American opportunity credit and the Hope credit. See this section in chapter 2 (American opportunity credit) or chapter 3 (Hope credit).

Differences between the American opportunity, Hope, and lifetime learning credits. There are several differences between these three credits. For example, you can claim the Hope credit based on the same student's expenses for no more than 2 tax years. The American opportunity credit can be claimed for the same student for no more 4 tax years, but any year in which the Hope credit was claimed counts toward the 4 years. However, there is no limit on the number of years for which you can claim a lifetime learning credit based on the same student's expenses. The differences between the three credits are shown in *Appendix B* near the end of this publication.

Overview of the lifetime learning credit. See Table 4-1 (on the next page) for the basics of the lifetime learning credit. The details are discussed in this chapter.

## Can You Claim the Credit

The following rules will help you determine if you are eligible to claim the lifetime learning credit on your tax return.

### Who Can Claim the Credit

Generally, you can claim the lifetime learning credit if all three of the following requirements are met.

- You pay qualified education expenses of higher education.
- You pay the education expenses for an eligible student.
- The eligible student is either yourself, your spouse, or a dependent for whom you claim an exemption on your tax return.

Table 4-1. Overview of the Lifetime Learning Credit

Maximum credit	Up to \$2,000 (\$4,000 if a student in a Midwestern disaster area) credit per return
Limit on modified adjusted gross income (MAGI)	\$120,000 if married filling jointly; \$60,000 if single, head of household, or qualifying widow(er)
Refundable or nonrefundable	Nonrefundable — credit limited to the amount of tax you must pay on your taxable income
Number of years of postsecondary education	Available for all years of postsecondary education and for courses to acquire or improve job skills
Number of tax years credit available	Available for an unlimited number of years
Type of degree required	Student does not need to be pursuing a degree or other recognized education credential
Number of courses	Available for one or more courses
Felony drug conviction	Felony drug convictions are permitted
Qualified expenses	Tuition and fees required for enrollment (including amounts required to be paid to the institution for course-related books, supplies, and equipment). Additional expenses allowed for students in Midwestern disaster areas.
Payments for academic periods	Payments made in 2009 for academic periods beginning in 2009 and in the first 3 months of 2010

Note. Qualified education expenses paid by a dependent for whom you claim an exemption, or by a third party for that dependent, are considered paid by you.

'Qualified Education Expenses" are defined on this page. "Eligible students" are defined later under Who Is an Eligible Student. A "dependent for whom you claim an exemption" is defined later under Who Can Claim a Dependent's Expenses.

You may find Figure 4-1, on the next page, helpful in determining if you can claim a lifetime learning credit on your tax return.

### Who Cannot Claim the Credit

You cannot claim the lifetime learning credit for 2009 if any of the following apply.

- Your filing status is married filing separately.
- You are listed as a dependent in the Exemptions section on another person's tax return (such as your parents'). See Who Can Claim a Dependent's Expenses, later.
- Your modified adjusted gross income (MAGI) is \$60,000 or more (\$120,000 or more in the case of a joint return). MAGI is explained later under Effect of the Amount of Your Income on the Amount of Your Credit.
- You (or your spouse) were a nonresident alien for any part of 2009 and the nonresident alien did not

elect to be treated as a resident alien for tax purposes. More information on nonresident aliens can be found in Publication 519, U.S. Tax Guide for Aliens.

You claim the American opportunity credit, Hope credit, or a tuition and fees deduction for the same student in 2009.

# What Expenses Qualify

The lifetime learning credit is based on qualified education expenses you pay for yourself, your spouse, or a dependent for whom you claim an exemption on your tax return. Generally, the credit is allowed for qualified education expenses paid in 2009 for an academic period beginning in 2009 or in the first 3 months of 2010.

For example, if you paid \$1,500 in December 2009 for qualified tuition for the spring 2010 semester beginning in January 2010, you may be able to use that \$1,500 in figuring your 2009 credit.

Academic period. An academic period includes a semester, trimester, quarter, or other period of study (such as a summer school session) as reasonably determined by an educational institution. In the case of an educational institution that uses credit hours or clock hours and does not have academic terms, each payment period can be treated as an academic period.

Paid with borrowed funds. You can claim a lifetime learning credit for qualified education expenses paid with the proceeds of a loan. You use the expenses to figure the lifetime learning credit for the year in which the expenses are paid, not the year in which the loan is repaid. Treat loan payments sent directly to the educational institution as paid on the date the institution credits the student's account.

Student withdraws from class(es). You can claim a lifetime learning credit for qualified education expenses not refunded when a student withdraws.

# **Qualified Education Expenses**

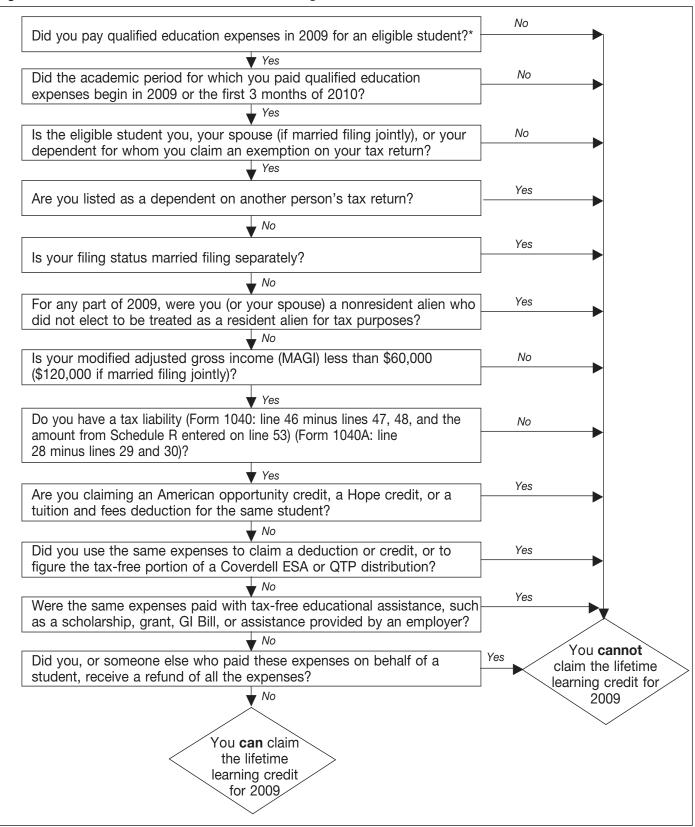
For purposes of the lifetime learning credit, qualified education expenses are tuition and certain related expenses required for enrollment in a course at an eligible educational institution. The course must be either part of a postsecondary degree program or taken by the student to acquire or improve job skills.

Eligible educational institution. An eligible educational institution is any college, university, vocational school, or other postsecondary educational institution eligible to participate in a student aid program administered by the U.S. Department of Education. It includes virtually all accredited public, nonprofit, and proprietary (privately owned profit-making) postsecondary institutions. The educational institution should be able to tell you if it is an eligible educational institution.

Certain educational institutions located outside the United States also participate in the U.S. Department of Education's Federal Student Aid (FSA) programs.

Related expenses. Student-activity fees and expenses for course-related books, supplies, and equipment are included in qualified education expenses only if the fees and expenses must be paid to the institution as a condition of enrollment or attendance. For examples, see Related

Figure 4-1. Can You Claim the Lifetime Learning Credit for 2009?



<sup>\*</sup>Qualified education expenses paid by a dependent for whom you claim an exemption, or by a third party for that dependent, are considered paid by you.

expenses in chapter 3 under Qualified Education Expenses.

Students in Midwestern disaster areas. The definition of qualified education expenses is expanded for students in these areas. In addition to tuition and fees required for enrollment or attendance at an eligible educational institution, qualified education expenses for students in Midwestern disaster areas include the following.

- Books, supplies, and equipment required for enrollment or attendance at an eligible educational institution.
- 2. For a special needs student, expenses that are necessary for that person's enrollment or attendance at an eligible educational institution.
- For a student who is at least a half-time student, the reasonable costs of room and board, but only to the extent that the costs are not more than the greater of the following two amounts.
  - a. The allowance for room and board, as determined by the eligible educational institution, that was included in the cost of attendance (for federal financial aid purposes) for a particular academic period and living arrangement of the student.
  - The actual amount charged if the student is residing in housing owned or operated by the eligible educational institution.

You will need to contact the eligible educational institution for qualified room and board costs.

### No Double Benefit Allowed

You cannot do any of the following:

- Deduct higher education expenses on your income tax return (as, for example, a business expense) and also claim a lifetime learning credit based on those same expenses.
- Claim a lifetime learning credit in the same year that you are claiming a tuition and fees deduction for the same student.
- Claim a lifetime learning credit and a Hope credit (or an American opportunity credit) based on the same qualified education expenses.
- Claim a lifetime learning credit based on the same expenses used to figure the tax-free portion of a distribution from a Coverdell education savings account (ESA) or qualified tuition program (QTP). See Coordination With American Opportunity, Hope, and Lifetime Learning Credits in chapter 8 (Coverdell ESA) and chapter 9 (QTP).
- Claim a credit based on qualified education expenses paid with tax-free educational assistance, such as a scholarship, grant, or assistance provided by an employer. See Adjustments to Qualified Education Expenses, next.

# Adjustments to Qualified Education Expenses

If you pay qualified education expenses with certain tax-free funds, you cannot claim a credit for those

amounts. You must reduce the qualified education expenses by the amount of any tax-free educational assistance and refund(s) you received.

#### Tax-free educational assistance. This includes:

- The tax-free part of scholarships and fellowships (see chapter 1),
- Pell grants (see chapter 1),
- Employer-provided educational assistance (see chapter 12),
- Veterans' educational assistance (see <u>chapter 1</u>), and
- Any other nontaxable (tax-free) payments (other than gifts or inheritances) received as educational assistance.

**Refunds.** Qualified education expenses do not include expenses for which you, or someone else who paid qualified education expenses on behalf of a student, receive a refund. (For information on expenses paid by a dependent student or third party, see <a href="Who Can Claim a Dependent's Expenses">Who Can Claim a Dependent's Expenses</a>, on the next page.)

If a refund of expenses paid in 2009 is received before you file your tax return for 2009, simply reduce the amount of the expenses paid by the amount of the refund received. If the refund is received after you file your 2009 tax return, see When Must the Credit Be Repaid (Recaptured), later.

You are considered to receive a refund of expenses when an eligible educational institution refunds loan proceeds to the lender on behalf of the borrower. Follow the above instructions according to when you are considered to receive the refund.

Amounts that do not reduce qualified education expenses. Do not reduce qualified education expenses by amounts paid with funds the student receives as:

- Payment for services, such as wages,
- A loan,
- A gift,
- An inheritance, or
- A withdrawal from the student's personal savings.

Do not reduce the qualified education expenses by any scholarship or fellowship reported as income on the student's tax return in the following situations.

- The use of the money is restricted to costs of attendance (such as room and board) other than qualified education expenses.
- The use of the money is not restricted and is used to pay education expenses that are not qualified (such as room and board).

For examples, see <u>Adjustments to Qualified Education</u> <u>Expenses</u> in chapter 2.

# **Expenses That Do Not Qualify**

Qualified education expenses do not include amounts paid for:

- Insurance,
- Medical expenses (including student health fees),

- Room and board (but see Students in Midwestern disaster areas under Qualified Education Expenses, earlier, for an exception),
- Transportation, or
- Similar personal, living, or family expenses.

This is true even if the amount must be paid to the institution as a condition of enrollment or attendance.

Sports, games, hobbies, and noncredit courses. Qualified education expenses generally do not include expenses that relate to any course of instruction or other education that involves sports, games or hobbies, or any noncredit course. However, if the course of instruction or other education is part of the student's degree program or is taken by the student to acquire or improve job skills, these expenses can qualify.

Comprehensive or bundled fees. Some eligible educational institutions combine all of their fees for an academic period into one amount. If you do not receive or do not have access to an allocation showing how much you paid for qualified education expenses and how much you paid for personal expenses, such as those listed above, contact the institution. The institution is required to make this allocation and provide you with the amount you paid (or were billed) for qualified education expenses on Form 1098-T, Tuition Statement. See Figuring the Credit, on this page, for more information about Form 1098-T.

# Who Is an Eligible Student

For purposes of the lifetime learning credit, an eligible student is a student who is enrolled in one or more courses at an eligible educational institution (as defined under Qualified Education Expenses, earlier).

# Who Can Claim a **Dependent's Expenses**

If there are qualified education expenses for your dependent during a tax year, either you or your dependent, but not both of you, can claim a lifetime learning credit for your dependent's expenses for that year.

For you to claim a lifetime learning credit for your dependent's expenses, you must also claim an exemption for your dependent. You do this by listing your dependent's name and other required information on Form 1040 (or Form 1040A), line 6c.

IF you	THEN only		
claim an exemption on your tax return for a dependent who is an eligible student	you can claim the lifetime learning credit based on that dependent's expenses. The dependent cannot claim the credit.		
do <b>not</b> claim an exemption on your tax return for a dependent who is an eligible student (even if entitled to the exemption)	the dependent can claim the lifetime learning credit. You cannot claim the credit based on this dependent's expenses.		

**Expenses paid by dependent.** If you claim an exemption on your tax return for an eligible student who is your dependent, treat any expenses paid (or deemed paid) by your dependent as if you had paid them. Include these expenses when figuring the amount of your lifetime learning credit.



Qualified education expenses paid directly to an eligible educational institution for your dependent under a court-approved divorce decree are treated as paid by your dependent.

**Expenses paid by you.** If you claim an exemption for a dependent who is an eligible student, only you can include any expenses you paid when figuring the amount of the lifetime learning credit. If neither you nor anyone else claims an exemption for the dependent, only the dependent can include any expenses you paid when figuring the lifetime learning credit.

Expenses paid by others. Someone other than you, your spouse, or your dependent (such as a relative or former spouse) may make a payment directly to an eligible educational institution to pay for an eligible student's qualified education expenses. In this case, the student is treated as receiving the payment from the other person and, in turn, paying the institution. If you claim an exemption on your tax return for the student, you are considered to have paid the expenses.

**Example.** In 2009, Ms. Allen makes a payment directly to an eligible educational institution for her grandson Todd's qualified education expenses. For purposes of claiming a lifetime learning credit, Todd is treated as receiving the money as a gift from his grandmother and, in turn, paying his qualified education expenses himself.

Unless an exemption for Todd is claimed on someone else's 2009 tax return, only Todd can use the payment to claim a lifetime learning credit.

If anyone, such as Todd's parents, claims an exemption for Todd on his or her 2009 tax return, whoever claims the exemption may be able to use the expenses to claim a lifetime learning credit. If anyone else claims an exemption for Todd, Todd cannot claim a lifetime learning credit.

Tuition reduction. When an eligible educational institution provides a reduction in tuition to an employee of the institution (or spouse or dependent child of an employee), the amount of the reduction may or may not be taxable. If it is taxable, the employee is treated as receiving a payment of that amount and, in turn, paying it to the educational institution on behalf of the student. For more information on tuition reductions, see Qualified Tuition Reduction in chapter 1.

# Figuring the Credit

The amount of the lifetime learning credit is 20% of the first \$10,000 of qualified education expenses you paid for all eligible students. The maximum amount of lifetime learning credit you can claim for 2009 is \$2,000 (20%  $\times$ \$10,000). However, that amount may be reduced based on your MAGI. See Effect of the Amount of Your Income on the Amount of Your Credit on the next page.

Students in Midwestern disaster areas. For students in Midwestern disaster areas, the credit rate is modified to 40% of qualified expenses paid, with a maximum lifetime learning credit allowed on your return of \$4,000. If you are claiming a lifetime learning credit for both students in a Midwestern disaster area and other students, the qualified

education expenses taken into account for other students cannot exceed \$10,000 reduced by the qualified education expenses of the students in the Midwestern disaster areas.

**Example 1.** Bruce and Toni Harper are married and file a joint tax return. For 2009, their MAGI is \$75,000. Toni is attending a local college (an eligible educational institution) to earn credits toward a degree in nursing. The college is not in a Midwestern disaster area. She already has a bachelor's degree in history and wants to become a nurse. In August 2009, Toni paid \$5,000 of qualified education expenses for her fall 2009 semester. Bruce and Toni can claim a \$1,000 ( $20\% \times $5,000$ ) lifetime learning credit on their 2009 joint tax return.

**Example 2.** The facts are the same as *Example 1*, except that Bruce and Toni have a child attending college in a Midwestern disaster area. They paid \$6,500 of qualified education expenses for the child's fall 2009 semester. Bruce and Toni can claim a lifetime learning credit of \$3,300 on their 2009 joint tax return. Their credit is figured on Form 8863 as follows. First, the amount of credit for their daughter (attending a school in a Midwestern disaster area) is figured as \$2,600 (\$6,500 x .40). Second, the amount of credit for Toni is figured. As they have already used \$6,500 expenses in figuring the credit for their daughter, they are limited to \$3,500 (\$10,000 limit – \$6,500). The credit for Toni's expenses is \$700 (\$3,500 x .20). Their total lifetime learning credit is \$3,300 (\$2,600 + \$700).

Form 1098-T. To help you figure your lifetime learning credit, you should receive Form 1098-T. Generally, an eligible educational institution (such as a college or university) must send Form 1098-T (or acceptable substitute) to each enrolled student by February 1, 2010. An institution may choose to report either payments received (box 1), or amounts billed (box 2), for qualified education expenses. However, the amounts in boxes 1 and 2 of Form 1098-T might be different from what you actually paid. When figuring the credit, use only the amounts you paid or were deemed to have paid in 2009 for qualified education expenses.

In addition, your Form 1098-T should give you other information for that institution, such as adjustments made for prior years, the amount of scholarships or grants, reimbursements or refunds, and whether you were enrolled at least half-time or were a graduate student.

The eligible educational institution may ask for a completed Form W-9S, Request for Student's or Borrower's Taxpayer Identification Number and Certification, or similar statement to obtain the student's name, address, and taxpayer identification number.

# Effect of the Amount of Your Income on the Amount of Your Credit

The amount of your lifetime learning credit is phased out (gradually reduced) if your MAGI is between \$50,000 and \$60,000 (\$100,000 and \$120,000 if you file a joint return). You cannot claim a lifetime learning credit if your MAGI is \$60,000 or more (\$120,000 or more if you file a joint return).

**Modified adjusted gross income (MAGI).** For most taxpayers, MAGI is adjusted gross income (AGI) as figured on their federal income tax return.

**MAGI when using Form 1040A.** If you file Form 1040A, your MAGI is the AGI on line 22 of that form.

**MAGI when using Form 1040.** If you file Form 1040, your MAGI is the AGI on line 38 of that form, modified by adding back any:

- 1. Foreign earned income exclusion,
- 2. Foreign housing exclusion,
- 3. Foreign housing deduction,
- Exclusion of income by bona fide residents of American Samoa, and
- Exclusion of income by bona fide residents of Puerto Rico.

You can use Worksheet 4-1 to figure your MAGI.

# Worksheet 4-1. MAGI for the Lifetime Learning Credit

1.	Enter your adjusted gross income (Form 1040, line 38)	1
2.	Enter your foreign earned income exclusion and/or housing exclusion (Form 2555, line 45, or Form 2555-EZ, line 18)	
3.	Enter your foreign housing deduction (Form 2555, line 50)	
4.	Enter the amount of income from Puerto Rico you are excluding 4.	
5.	Enter the amount of income from American Samoa you are excluding (Form 4563, line 15) 5	
6.	Add the amounts on lines 2, 3, 4, and 5	6
7.	Add the amounts on lines 1 and 6. This is your <b>modified adjusted gross income</b> . Enter this amount	_
	on Form 8863 line 20	7

**Phaseout.** If your MAGI is within the range of incomes where the credit must be reduced, you will figure your reduced credit using lines 17–29 of Form 8863. The same method is shown in the following example.

**Example.** You are filing a joint return with a MAGI of \$110,000. In 2009, you paid \$6,600 of qualified education expenses.

You figure the tentative lifetime learning credit (20% of the first 10,000 of qualified education expenses you paid for all eligible students). The result is a 1,320 (20% x 6,600) tentative credit.

Because your MAGI is within the range of incomes where the credit must be reduced, you must multiply your tentative credit (\$1,320) by a fraction. The numerator of the fraction is \$120,000 (the upper limit for those filing a joint return) minus your MAGI. The denominator is \$20,000, the range of incomes for the phaseout (\$100,000 to \$120,000). The result is the amount of your phased out (reduced) lifetime learning credit (\$660).

$$$1,320 \times \frac{$120,000 - $110,000}{$20,000} = $660$$

### **Claiming the Credit**

You claim the lifetime learning credit by completing Parts III and V of Form 8863 and submitting it with your Form 1040 or 1040A. Enter the credit on Form 1040, line 49, or Form 1040A, line 31. A filled-in Form 8863 is shown at the end of this chapter.

# When Must the Credit Be Repaid (Recaptured)

If, after you file your 2009 tax return, you or someone else receives tax-free educational assistance for, or a refund of, an expense you used to figure a lifetime learning credit on that return, you may have to repay all or part of the credit. You must refigure your lifetime learning credit for 2009 as if the assistance or refund was received in 2009. Subtract the amount of the refigured credit from the amount of the credit you claimed. The result is the amount you must repay. Add the repayment (recapture) to your tax liability for the year in which you receive the assistance or refund. See the instructions for your tax return for that year to find out how to report the recapture amount. Your original 2009 tax return does not change.

**Example.** You paid \$9,300 tuition and fees in December 2009, and your child began college in January 2010. You filed your 2009 tax return on February 15, 2010, and claimed a lifetime learning credit of \$1,860. After you filed

your return, your child dropped two courses and you received a refund of \$2,900. You must refigure your 2009 lifetime learning credit using \$6,400 of qualified education expenses instead of \$9,300. The refigured credit is \$1,280. Include the difference of \$580 in the total on the "Tax" line of your 2010 Form 1040 or 1040A.

#### **Illustrated Example**

Judy Green, a single taxpayer, is taking courses at a community college (not in a Midwestern disaster area) to be recertified to teach in public schools. Her MAGI is \$27,000. Her tax, before credits, is \$2,234. She claims no credits other than the lifetime learning credit. In July 2009 she paid \$700 for the summer 2009 semester; in August 2009 she paid \$1,900 for the fall 2009 semester; and in December 2009 she paid another \$1,900 for the spring semester beginning January 2010. She received Form 1098-T (shown below) from the college. Judy and the college meet all the requirements for the lifetime learning credit. She can use all of the \$4,500 tuition she paid in 2009 when figuring her credit for her 2009 tax return. She figures her credit as shown on the filled-in Form 8863 on the next page.

**Note.** In *Appendix A* at the end of this publication, there is an example illustrating the use of Form 8863 when both the American opportunity credit and the lifetime learning credit are claimed on the same tax return.

☐ CORRECTED								
FILER'S name, street address, city, state, ZIP code, and telephone number  City Community College  1111 Brown Street			1	Payments received for qualified tuition and related expenses 4500	0	MB No. 1545-1574		Tuition
Downtown, IL 66666 222-555-0000		2	Amounts billed for qualified tuition and related expenses		Form <b>1098-T</b>		Statement	
FILER'S federal identification no. 10-1234567		ENT'S social security number	3	3 If this box is checked, your educational institution has changed its reporting method for 2009				Copy B For Student
STUDENT'S name		4	Adjustments made for a prior year	5	5 Scholarships or grants			
Judy Green		\$		\$			This is important	
Street address (including apt. no.) 4444 Blue Ave.		6	Adjustments to scholarships or grants for a prior year	7	Checked if the amo in box 1 or 2 includ- amounts for an		tax information and is being furnished to the	
City, state, and ZIP code		١	, ,		academic period beginning January - March 2010 ►		Internal Revenue	
Chicago, IL 66666			\$	3			Service.	
Service Provider/Acct. No. (see instr.	.)	8 Checked if at least	9		L.	Ins. contract reimb./	retund	
		half-time student		graduate student	\$			

Form **1098-T** (keep for your records)

Department of the Treasury - Internal Revenue Service

### Form **8863**

Education Credits (American Opportunity, Hope, and Lifetime Learning Credits)

► See separate Instructions to find out if you are eligible to take the credits.
► Attach to Form 1040 or Form 1040A.

OMB No. 1545-0074

2009

Attachment Sequence No. 50

Department of the Treasury Internal Revenue Service (99) Name(s) shown on return

Your social security number

000-00-7777 Judy Green Caution: You cannot take both an education credit and the tuition and fees deduction (see Form 8917) for the same student for the same year. Part I **American Opportunity Credit** Use Part II if you are claiming the Hope credit for a student attending school in a Midwestern disaster area. If you use Part II. vou cannot use Part I for any student. Caution: You cannot take the American opportunity credit for more than 4 tax years for the same student. 1 (c) Qualified (d) Subtract \$2,000 (f) If column (d) is zero. (a) Student's name (b) Student's (e) Multiply the expenses (see enter the amount from social security from the amount in amount in column (as shown on page 1 instructions). Do column (c). Otherwise, number (as column (c). If zero (d) by 25% (.25) of your tax return) not enter more add \$2,000 to the shown on page 1 or less, enter -0-. First name than \$4,000 for amount in column (e). of your tax return) Last name each student. 2 Tentative American opportunity credit. Add the amounts on line 1, column (f). Skip Part II if line 2 is more than zero. If you are taking the lifetime learning credit for a different student, go to Part III; Part II **Hope Credit** Use this part if you are claiming the Hope credit for a student attending school in a Midwestern disaster area and elect to waive the computation method in Part I for all students. Caution: You cannot take the Hope credit for more than 2 tax years for the same student. 3 (c) Qualified (a) Student's name (b) Student's (d) Enter the smaller (e) Add (f) Enter one-half expenses (see (as shown on page 1 column (c) and of the amount in social security of the amount in instructions). Do column (c) or of your tax return) number (as column (d) column (e) not enter more First name shown on page 1 of \$1,200\* than \$2,400\* for Last name your tax return) each student. \*For each student who attended an eligible educational institution in a Midwestern disaster area, **do not** enter more than \$4,800. \*\*For each student who attended an eligible educational institution in a Midwestern disaster area, enter the smaller of the amount in column (c) or \$2,400. Tentative Hope credit. Add the amounts on line 3, column (f). If you are taking the lifetime learning credit for a different student, go to Part III; otherwise, go to Part V . . . . . . . . . . . . . . Part III Lifetime Learning Credit. Caution: You cannot take the American opportunity credit or the Hope credit and the lifetime learning credit for the same student in the same year. 5 (a) Student's name (as shown on page 1 of your tax return) (b) Student's social security (c) Qualified number (as shown on page expenses (see 1 of your tax return) instructions) First name Last name 000-00-7777 4,500 Judy Green Add the amounts on line 5, column (c), and enter the total . . . 6 4.500 7a 4,500 For students who attended an eligible educational institution in a Midwestern disaster area, enter the smaller of \$10,000 or their qualified expenses included on line 6 (see special rules on page 3 of the instructions) . 7b 7с **c** Subtract line 7b from line 7a 4.500 8a Multiply line 7b by 40% (.40) 8a **b** Multiply line 7c by 20% (.20) 900 8b

c Tentative lifetime learning credit. Add lines 8a and 8b. If you have an entry on line 2, go to Part IV; otherwise go to Part V

8c

Form 8863 (2009) Page **2** 

Part	IV Refundable American Opportunity Credit		
9	Enter the amount from line 2	9	
10	Enter: \$180,000 if married filing jointly; \$90,000 if single, head of		
	household, or qualifying widow(er)		
11	Enter the amount from Form 1040, line 38,* or Form 1040A, line 22		
12	Subtract line 11 from line 10. If zero or less, <b>stop</b> ; you cannot take any		
	education credit		
13	Enter: \$20,000 if married filing jointly; \$10,000 if single, head of household,		
	or qualifying widow(er)		
14	If line 12 is:		
	• Equal to or more than line 13, enter 1.000 on line 14		
	Less than line 13, divide line 12 by line 13. Enter the result as a decimal (rounded to at least three places)	14	•
	,		
15	Multiply line 9 by line 14. <b>Caution:</b> If you were under age 24 at the end of the year <b>and</b> meet		
	the conditions on page 5 of the instructions, you <b>cannot</b> take the refundable American opportunity credit. Skip line 16, enter the amount from line 15 on line 17, and check this box	45	
16	credit. Skip line 16, enter the amount from line 15 on line 17, and check this box ► □ Refundable American opportunity credit. Multiply line 15 by 40% (.40). Enter the amount here and	15	
10	on Form 1040, line 66, or Form 1040A, line 43. Then go to line 17 below	16	
Part			
17	Subtract line 16 from line 15	17	
18	Add line 4 and line 8c. If you have no entry on these lines, skip lines 19 through 24, and enter the		
	amount from line 17 on line 25	18	900
19	Enter: \$120,000 if married filing jointly; \$60,000 if single, head of		•
	household, or qualifying widow(er)		
20	Enter the amount from Form 1040, line 38,* or Form 1040A, line 22 <b>20</b> 27,000		
21	Subtract line 20 from line 19. If zero or less, skip lines 22 and 23, and enter		
	zero on line 24		
22	Enter: \$20,000 if married filing jointly; \$10,000 if single, head of household,		
	or qualifying widow(er)		
23	If line 21 is:		
	• Equal to or more than line 22, enter the amount from line 18 on line 24 and go to line 25		
	• Less than line 22, divide line 21 by line 22. Enter the result as a decimal (rounded to at least three		
	places)	23	•
24	Multiply line 18 by line 23	24	900
25	Add line 17 and line 24. If zero, <b>stop</b> ; you <b>cannot</b> take any nonrefundable education credit	25	900
26	Enter the amount from Form 1040, line 46, or Form 1040A, line 28	26	2,234
27	Enter the total, if any, of your credits from:  • Form 1040, lines 47, 48, and the amount from Schedule R entered on line 53 .		
	Form 1040, lines 47, 48, and the amount from Schedule R entered on line 53 .      Form 1040A, lines 29 and 30	27	0
00	•		
28	Subtract line 27 from line 26. If zero or less, <b>stop</b> ; you <b>cannot</b> take any nonrefundable education credit	28	2,234
29	Nonrefundable education credits. Enter the smaller of line 25 or line 28 here and on Form 1040,	20	۷,۷۰۰۱
23	line 49, or Form 1040A, line 31	29	900
	*If you are filing Form 2555, 2555-EZ, or 4563, or you are excluding income from Puerto Rico, see Pub. 970 for the		

Form **8863** (2009)

#### Table 4-2. Midwestern Disaster Areas Eligible for Special Rules

Students attending an eligible educational institution in the counties listed below may qualify for the special Midwestern disaster area rules for the Hope or lifetime learning credit or the tuition and fees deduction.

Applicable Disaster Date*	State	Affected Counties—Midwestern Disaster Areas
05/02/2008 through 05/12/2008	Arkansas	Arkansas, Benton, Cleburne, Conway, Crittenden, Grant, Lonoke, Mississippi, Phillips, Pulaski, Saline, and Van Buren.
06/01/2008 through 07/22/2008	Illinois	Adams, Calhoun, Clark, Coles, Crawford, Cumberland, Douglas, Edgar, Hancock, Henderson, Jasper, Jersey, Lake, Lawrence, Mercer, Rock Island, Whiteside, and Winnebago.
05/30/2008 through 06/27/2008	Indiana	Adams, Bartholomew, Brown, Clay, Daviess, Dearborn, Decatur, Gibson, Grant, Greene, Hamilton, Hancock, Hendricks, Henry, Huntington, Jackson, Jefferson, Jennings, Johnson, Knox, Lawrence, Madison, Marion, Monroe, Morgan, Owen, Parke, Pike, Posey, Putnam, Randolph, Ripley, Rush, Shelby, Sullivan, Tippecanoe, Vermillion, Vigo, Washington, and Wayne.
05/25/2008 through 08/13/2008	lowa	Adair, Adams, Allamakee, Appanoose, Audubon, Benton, Black Hawk, Boone, Bremer, Buchanan, Butler, Cass, Cedar, Cerro Gordo, Chickasaw, Clarke, Clayton, Clinton, Crawford, Dallas, Davis, Decatur, Delaware, Des Moines, Dubuque, Fayette, Floyd, Franklin, Fremont, Greene, Grundy, Guthrie, Hamilton, Hancock, Hardin, Harrison, Henry, Howard, Humboldt, Iowa, Jackson, Jasper, Johnson, Jones, Keokuk, Kossuth, Lee, Linn, Louisa, Lucas, Madison, Mahaska, Marion, Marshall, Mills, Mitchell, Monona, Monroe, Montgomery, Muscatine, Page, Polk, Pottawattamie, Poweshiek, Ringgold, Scott, Story, Tama, Union, Van Buren, Wapello, Warren, Washington, Webster, Winnebago, Winneshiek, Worth, and Wright.
05/10/2008 through 05/11/2008	Missouri	Barry, Jasper, and Newton.
06/01/2008 through 08/13/2008	Missouri	Adair, Andrew, Callaway, Cass, Chariton, Clark, Gentry, Greene, Harrison, Holt, Johnson, Lewis, Lincoln, Linn, Livingston, Macon, Marion, Monroe, Nodaway, Pike, Putnam, Ralls, St. Charles, Stone, Taney, Vernon, and Webster.
05/22/2008 through 06/24/2008	Nebraska	Buffalo, Butler, Colfax, Custer, Dawson, Douglas, Gage, Hamilton, Holt, Jefferson, Kearney, Lancaster, Platte, Richardson, Sarpy, and Saunders.
06/05/2008 through 07/25/2008	Wisconsin	Adams, Calumet, Crawford, Columbia, Dane, Dodge, Fond du Lac, Grant, Green, Green Lake, Iowa, Jefferson, Juneau, Kenosha, La Crosse, Manitowoc, Marquette, Milwaukee, Monroe, Ozaukee, Racine, Richland, Rock, Sauk, Sheboygan, Vernon, Walworth, Washington, Waukesha, and Winnebago.

<sup>\*</sup> For more details, go to www.fema.gov

5.

# Student Loan Interest Deduction

#### What's New

Income limits increased. The amount of your student loan interest deduction for 2009 is gradually reduced (phased out) if your modified adjusted gross income (MAGI) is between \$60,000 and \$75,000 (\$120,000 and \$150,000 if you file a joint return). You cannot take a deduction if your MAGI is \$75,000 or more (\$150,000 or more if you file a joint return). This is an increase from the 2008 limits of \$55,000 and \$70,000 (\$115,000 and \$145,000 if you file a joint return). See Effect of the Amount of Your Income on the Amount of Your Deduction, later, for more information.

#### Introduction

Generally, personal interest you pay, other than certain mortgage interest, is not deductible on your tax return. However, if your modified adjusted gross income (MAGI) is less than \$75,000 (\$150,000 if filing a joint return) there is a special deduction allowed for paying interest on a student loan (also known as an education loan) used for higher education. For most taxpayers, MAGI is the adjusted gross income as figured on their federal income tax return before subtracting any deduction for student loan interest. This deduction can reduce the amount of your income subject to tax by up to \$2,500 in 2009.

The student loan interest deduction is taken as an adjustment to income. This means you can claim this deduction even if you do not itemize deductions on Schedule A (Form 1040).

This chapter explains:

- What type of loan interest you can deduct,
- Whether you can claim the deduction,
- What expenses you must have paid with the student loan,
- Who is an eligible student,
- · How to figure the deduction, and
- How to claim the deduction.

<u>Table 5-1</u> summarizes the features of the student loan interest deduction.

#### Student Loan Interest Defined

Student loan interest is interest you paid during the year on a qualified student loan. It includes both required and voluntary interest payments.

### Table 5-1. Student Loan Interest Deduction at a Glance

Do not rely on this table alone. Refer to the text for complete details.

Feature	Description
Maximum benefit	You can reduce your income subject to tax by up to \$2,500.
Loan qualifications	Your student loan:  must have been taken out solely to pay qualified education expenses, and cannot be from a related person or made under a qualified employer plan.
Student qualifications	The student must be: you, your spouse, or your dependent, and enrolled at least half-time in a degree program.
Time limit on deduction	You can deduct interest paid during the remaining period of your student loan.
Phaseout	The amount of your deduction depends on your income level.

#### **Qualified Student Loan**

This is a loan you took out solely to pay qualified education expenses (defined later) that were:

- For you, your spouse, or a person who was your dependent when you took out the loan,
- Paid or incurred within a reasonable period of time before or after you took out the loan, and
- For education provided during an academic period for an eligible student.

Loans from the following sources are not qualified student loans.

- A related person.
- A qualified employer plan.

**Your dependent.** Generally, your dependent is someone who is either a:

- Qualifying child, or
- Qualifying relative.

You can find more information about dependents in Publication 501, Exemptions, Standard Deduction, and Filing Information.

**Exceptions.** For purposes of the student loan interest deduction, there are the following exceptions to the general rules for dependents.

- An individual can be your dependent even if you are the dependent of another taxpayer.
- An individual can be your dependent even if the individual files a joint return with a spouse.
- An individual can be your dependent even if the individual had gross income for the year that was equal to or more than the exemption amount for the year (\$3,650 for 2009).

**Reasonable period of time.** Qualified education expenses are treated as paid or incurred within a reasonable period of time before or after you take out the loan if they are paid with the proceeds of student loans that are part of a federal postsecondary education loan program.

Even if not paid with the proceeds of that type of loan, the expenses are treated as paid or incurred within a reasonable period of time if both of the following requirements are met.

- The expenses relate to a specific academic period, and
- The loan proceeds are disbursed within a period that begins 90 days before the start of that academic period and ends 90 days after the end of that academic period.

If neither of the above situations applies, the reasonable period of time usually is determined based on all the relevant facts and circumstances.

**Academic period.** An academic period includes a semester, trimester, quarter, or other period of study (such as a summer school session) as reasonably determined by an educational institution. In the case of an educational institution that uses credit hours or clock hours and does not have academic terms, each payment period can be treated as an academic period.

**Eligible student.** This is a student who was enrolled at least half-time in a program leading to a degree, certificate, or other recognized educational credential.

**Enrolled at least half-time.** A student was enrolled at least half-time if the student was taking at least half the normal full-time work load for his or her course of study.

The standard for what is half of the normal full-time work load is determined by each eligible educational institution. However, the standard may not be lower than any of those established by the U.S. Department of Education under the Higher Education Act of 1965.

**Related person.** You cannot deduct interest on a loan you get from a related person. Related persons include:

- Your spouse,
- Your brothers and sisters,
- Your half brothers and half sisters,
- Your ancestors (parents, grandparents, etc.),
- Your lineal descendants (children, grandchildren, etc.), and
- Certain corporations, partnerships, trusts, and exempt organizations.

**Qualified employer plan.** You cannot deduct interest on a loan made under a qualified employer plan or under a contract purchased under such a plan.

#### **Qualified Education Expenses**

For purposes of the student loan interest deduction, these expenses are the total costs of attending an eligible educational institution, including graduate school. They include amounts paid for the following items.

- Tuition and fees.
- Room and board.

- Books, supplies, and equipment.
- Other necessary expenses (such as transportation).

The cost of room and board qualifies only to the extent that it is not more than the greater of:

- The allowance for room and board, as determined by the eligible educational institution, that was included in the cost of attendance (for federal financial aid purposes) for a particular academic period and living arrangement of the student, or
- The actual amount charged if the student is residing in housing owned or operated by the eligible educational institution.

Eligible educational institution. An eligible educational institution is any college, university, vocational school, or other postsecondary educational institution eligible to participate in a student aid program administered by the U.S. Department of Education. It includes virtually all accredited public, nonprofit, and proprietary (privately owned profit-making) postsecondary institutions.

Certain educational institutions located outside the United States also participate in the U.S. Department of Education's Federal Student Aid (FSA) programs.

For purposes of the student loan interest deduction, an eligible educational institution also includes an institution conducting an internship or residency program leading to a degree or certificate from an institution of higher education, a hospital, or a health care facility that offers postgraduate training.

An educational institution must meet the above criteria only during the academic period(s) for which the student loan was incurred. The deductibility of interest on the loan is not affected by the institution's subsequent loss of eligibility.



The educational institution should be able to tell you if it is an eligible educational institution.

#### Adjustments to Qualified Education Expenses

You must reduce your qualified education expenses by the total amount paid for them with the following tax-free items.

- Employer-provided educational assistance. See chapter 12.
- Tax-free distribution of earnings from a Coverdell education savings account (ESA). See chapter 8.
- Tax-free distribution of earnings from a qualified tuition program (QTP). See chapter 9.
- U.S. savings bond interest that you exclude from income because it is used to pay qualified education expenses. See chapter 11.
- The tax-free part of scholarships and fellowships.
   See chapter 1.
- Veterans' educational assistance. See chapter 1.
- Any other nontaxable (tax-free) payments (other than gifts or inheritances) received as educational assistance.

#### **Include As Interest**

In addition to simple interest on the loan, if all other requirements are met, the items discussed below can be student loan interest.

Loan origination fee. In general, this is a one-time fee charged by the lender when a loan is made. To be deductible as interest, a loan origination fee must be for the use of money rather than for property or services (such as commitment fees or processing costs) provided by the lender. A loan origination fee treated as interest accrues over the term of the loan.

Loan origination fees were not required to be reported on Form 1098-E, Student Loan Interest Statement, for loans made before September 1, 2004. If loan origination fees are not included in the amount reported on your Form 1098-E, you can use any reasonable method to allocate the loan origination fees over the term of the loan. The method shown in the example below allocates equal portions of the loan origination fee to each payment required under the terms of the loan. A method that results in the double deduction of the same portion of a loan origination fee would not be reasonable.

*Example.* In August 2004, Bill took out a student loan for \$16,000 to pay the tuition for his senior year of college. The lender charged a 3% loan origination fee (\$480) that was withheld from the funds Bill received. Bill began making payments on his student loan in 2009. Because the loan origination fee was not included in his 2009 Form 1098-E, Bill can use any reasonable method to allocate that fee over the term of the loan. Bill's loan is payable in 120 equal monthly payments. He allocates the \$480 fee equally over the total number of payments (\$480  $\div$  120 months = \$4 per month). Bill made 7 payments in 2009, so he paid \$28 (\$4  $\times$  7) of interest attributable to the loan origination fee. To determine his student loan interest deduction, he will add the \$28 to the amount of other interest reported to him on Form 1098-E.

Capitalized interest. This is unpaid interest on a student loan that is added by the lender to the outstanding principal balance of the loan. Capitalized interest is treated as interest for tax purposes and is deductible as payments of principal are made on the loan. No deduction for capitalized interest is allowed in a year in which no loan payments were made.

Interest on revolving lines of credit. This interest, which includes interest on credit card debt, is student loan interest if the borrower uses the line of credit (credit card) only to pay qualified education expenses. See *Qualified Education Expenses*, earlier.

**Interest on refinanced student loans.** This includes interest on both:

- Consolidated loans—loans used to refinance more than one student loan of the same borrower, and
- Collapsed loans—two or more loans of the same borrower that are treated by both the lender and the borrower as one loan.



If you refinance a qualified student loan for more than your original loan and you use the additional amount for any purpose other than qualified edu-

cation expenses, you cannot deduct any interest paid on the refinanced loan. **Voluntary interest payments.** These are payments made on a qualified student loan during a period when interest payments are not required, such as when the borrower has been granted a deferment or the loan has not yet entered repayment status.

**Example.** The payments on Roger's student loan were scheduled to begin in June 2008, 6 months after he graduated from college. He began making payments as required. In September 2009, Roger enrolled in graduate school on a full-time basis. He applied for and was granted deferment of his loan payments while in graduate school. Wanting to pay down his student loan as much as possible, he made loan payments in October and November 2009. Even though these were voluntary (not required) payments, Roger can deduct the interest paid in October and November.

# Allocating Payments Between Interest and Principal

The allocation of payments between interest and principal for tax purposes might not be the same as the allocation shown on the Form 1098-E or other statement you receive from the lender or loan servicer. To make the allocation for tax purposes, a payment generally applies first to stated interest that remains unpaid as of the date the payment is due, second to any loan origination fees allocable to the payment, third to any capitalized interest that remains unpaid as of the date the payment is due, and fourth to the outstanding principal.

**Example.** In August 2008, Peg took out a \$10,000 student loan to pay the tuition for her senior year of college. The lender charged a 3% loan origination fee (\$300) that was withheld from the funds Peg received. The interest (5% simple) on this loan accrued while she completed her senior year and for 6 months after she graduated. At the end of that period, the lender determined the amount to be repaid by capitalizing all accrued but unpaid interest (\$625 interest accrued from August 2008 through October 2009) and adding it to the outstanding principal balance of the loan. The loan is payable over 60 months, with a payment of \$200.51 due on the first of each month, beginning November 2009.

Peg did not receive a Form 1098-E for 2009 from her lender because the amount of interest she paid did not require the lender to issue an information return. However, she did receive an account statement from the lender that showed the following 2009 payments on her outstanding loan of \$10,625 (\$10,000 principal + \$625 accrued but unpaid interest).

Payment Date	<u>Payment</u>	Stated Interest	<u>Principal</u>
November 2009 December 2009	\$200.51 \$200.51	\$44.27 \$43.62	\$156.24 \$156.89
Totals	\$401.02	\$87.89	\$313.13

To determine the amount of interest that could be deducted on the loan for 2009, Peg starts with the total amount of stated interest she paid, \$87.89. Next, she uses a reasonable method to allocate the loan origination fee over the term of the loan ( $\$300 \div 60$  months = \$5 per month). A total of \$10 (\$5 of each of the two principal payments) should be treated as interest for tax purposes. Peg then applies the unpaid capitalized interest (\$625) to the two principal payments in the order in which they were

made, and determines that the remaining amount of principal of both payments is treated as interest for tax purposes. Assuming that Peg qualifies to take the student loan interest deduction, she can deduct \$401.02 (\$87.89 + \$10 + \$303.13).

For 2010, Peg will continue to allocate \$5 of the loan origination fee to the principal portion of each monthly payment she makes and treat that amount as interest for tax purposes. She also will apply the remaining amount of capitalized interest (\$625 - \$303.13 = \$321.87) to the principal payments in the order in which they are made until the balance is zero, and treat those amounts as interest for tax purposes.

#### Do Not Include As Interest

You cannot claim a student loan interest deduction for any of the following items.

- Interest you paid on a loan if, under the terms of the loan, you are not legally obligated to make interest payments.
- Loan origination fees that are payments for property or services provided by the lender, such as commitment fees or processing costs.
- Interest you paid on a loan to the extent payments were made through your participation in the National Health Service Corps Loan Repayment Program (the "NHSC Loan Repayment Program") or certain other loan repayment assistance programs. For more information, see Student Loan Repayment Assistance in chapter 6.

#### When Must Interest Be Paid

You can deduct all interest you paid during the year on your student loan, including voluntary payments, until the loan is paid off.

#### Can You Claim the Deduction

Generally, you can claim the deduction if all of the following requirements are met.

- Your filing status is any filing status except married filing separately.
- No one else is claiming an exemption for you on his or her tax return.
- You are legally obligated to pay interest on a qualified student loan.
- You paid interest on a qualified student loan.

Claiming an exemption for you. Another taxpayer is claiming an exemption for you if he or she lists your name and other required information on his or her Form 1040 (or Form 1040A), line 6c, or Form 1040NR, line 7c.

**Example 1.** During 2009, Josh paid \$600 interest on his qualified student loan. Only he is legally obligated to make the payments. No one claimed an exemption for Josh for 2009. Assuming all other requirements are met, Josh can deduct the \$600 of interest he paid on his 2009 Form 1040 or 1040A.

**Example 2.** During 2009, Jo paid \$1,100 interest on her qualified student loan. Only she is legally obligated to make the payments. Jo's parents claimed an exemption for her on their 2009 tax return. In this case, neither Jo nor her parents may deduct the student loan interest Jo paid in 2009.

**Interest paid by others.** If you are the person legally obligated to make interest payments and someone else makes a payment of interest on your behalf, you are treated as receiving the payments from the other person and, in turn, paying the interest.

**Example 1.** Darla obtained a qualified student loan to attend college. After Darla's graduation from college, she worked as an intern for a nonprofit organization. As part of the internship program, the nonprofit organization made an interest payment on behalf of Darla. This payment was treated as additional compensation and reported in box 1 of her Form W-2. Assuming all other qualifications are met, Darla can deduct this payment of interest on her tax return.

**Example 2.** Ethan obtained a qualified student loan to attend college. After graduating from college, the first monthly payment on his loan was due in December. As a gift, Ethan's mother made this payment for him. No one is claiming a dependency exemption for Ethan on his or her tax return. Assuming all other qualifications are met, Ethan can deduct this payment of interest on his tax return.

#### No Double Benefit Allowed

You cannot deduct as interest on a student loan any amount that is an allowable deduction under any other provision of the tax law (for example, as home mortgage interest).

#### **Figuring the Deduction**

Your student loan interest deduction for 2009 is generally the smaller of:

- \$2,500, or
- The interest you paid in 2009.

However, the amount determined above may be gradually reduced (phased out) or eliminated based on your filing status and MAGI as explained below. You can use <u>Worksheet 5-1</u> (at the end of this chapter) to figure both your <u>MAGI</u> and your deduction.

**Form 1098-E.** To help you figure your student loan interest deduction, you should receive Form 1098-E. Generally, an institution (such as a bank or governmental agency) that received interest payments of \$600 or more during 2009 on one or more qualified student loans must send Form 1098-E (or acceptable substitute) to each borrower by February 1, 2010.

For qualified student loans taken out before September 1, 2004, the institution is required to include on Form 1098-E only payments of stated interest. Other interest payments, such as certain loan origination fees and capitalized interest, may not appear on the form you receive. However, if you pay qualifying interest that is not included on Form 1098-E, you can also deduct those amounts. See *Allocating Payments Between Interest and Principal*, earlier.

The lender may ask for a completed Form W-9S, Request for Student's or Borrower's Taxpayer Identification Number and Certification, or similar statement to obtain the borrower's name, address, and taxpayer identification number. The form may also be used by the borrower to certify that the student loan was incurred solely to pay for qualified education expenses.

# Effect of the Amount of Your Income on the Amount of Your Deduction

The amount of your student loan interest deduction is phased out (gradually reduced) if your MAGI is between \$60,000 and \$75,000 (\$120,000 and \$150,000 if you file a joint return). You cannot take a student loan interest deduction if your MAGI is \$75,000 or more (\$150,000 or more if you file a joint return).

**Modified adjusted gross income (MAGI).** For most taxpayers, MAGI is adjusted gross income (AGI) as figured on their federal income tax return before subtracting any deduction for student loan interest. However, as discussed below, there may be other modifications.

Table 5-2 shows how the amount of your MAGI can affect your student loan interest deduction.

Table 5-2. **Effect of MAGI on Student Loan** Interest Deduction

IF your filing status is	AND your MAGI is	THEN your student loan interest deduction is
single, head of	not more than \$60,000	not affected by the phaseout.
household, or qualifying widow(er)	more than \$60,000 but less than \$75,000	reduced because of the phaseout.
(2)	\$75,000 or more	eliminated by the phaseout.
married filing joint	not more than \$120,000	not affected by the phaseout.
return	more than \$120,000 but less than \$150,000	reduced because of the phaseout.
	\$150,000 or more	eliminated by the phaseout.

**MAGI** when using Form 1040A. If you file Form 1040A, your MAGI is the AGI on line 22 of that form figured without taking into account any amount on line 18 (Student loan interest deduction) and line 19 (Tuition and fees deduction).

**MAGI** when using Form 1040. If you file Form 1040, your MAGI is the AGI on line 38 of that form figured without taking into account any amount on line 33 (Student loan interest deduction), line 34 (Tuition and fees deduction), and line 35 (Domestic production activities deduction), and modified by adding back any:

- 1. Foreign earned income exclusion,
- 2. Foreign housing exclusion,
- 3. Foreign housing deduction,

- Exclusion of income by bona fide residents of American Samoa, and
- 5. Exclusion of income by bona fide residents of Puerto Rico.

**MAGI** when using Form 1040NR. If you file Form 1040NR, your MAGI is the AGI on line 36 of that form figured without taking into account any amount on line 32 (Student loan interest deduction) and line 33 (Domestic production activities deduction).

**MAGI when using Form 1040NR-EZ.** If you file Form 1040NR-EZ, your MAGI is the AGI on line 10 of that form figured without taking into account any amount on line 9 (Student loan interest deduction).

**Phaseout.** If your MAGI is within the range of incomes where the credit must be reduced, you must figure your reduced deduction. To figure the phaseout, multiply your interest deduction (before the phaseout) by a fraction. The numerator is your MAGI minus \$60,000 (\$120,000 in the case of a joint return). The denominator is \$15,000 (\$30,000 in the case of a joint return). Subtract the result from your deduction (before the phaseout) to give you the amount you can deduct.

**Example 1.** During 2009 you paid \$800 interest on a qualified student loan. Your 2009 MAGI is \$145,000 and you are filing a joint return. You must reduce your deduction by \$667, figured as follows.

$$\$800 \times \frac{\$145,000 - \$120,000}{\$30,000} = \$667$$

Your reduced student loan interest deduction is \$133 (\$800 – \$667).

**Example 2.** The facts are the same as in *Example 1* except that you paid \$2,750 interest. Your maximum deduction for 2009 is \$2,500. You must reduce your maximum deduction by \$2,083, figured as follows.

$$$2,500 \times \frac{$145,000 - $120,000}{$30,000} = $2,083$$

In this example, your reduced student loan interest deduction is \$417 (\$2,500 – \$2,083).

#### Which Worksheet To Use

Generally, you figure the deduction using the Student Loan Interest Deduction Worksheet in the instructions for Form 1040, Form 1040A, or Form 1040NR. However, if you are filing Form 2555, 2555-EZ, or 4563, or you are excluding income from sources within Puerto Rico, you must complete Worksheet 5-1 at the end of this chapter.

#### **Claiming the Deduction**

The student loan interest deduction is an adjustment to income. To claim the deduction, enter the allowable amount on line 33 (Form 1040), line 18 (Form 1040A), line 32 (Form 1040NR), or line 9 (Form 1040NR-EZ).

#### Worksheet 5-1. Student Loan Interest Deduction Worksheet



Use this worksheet instead of the worksheet in the Form 1040 instructions if you are filing **Form 2555**, **2555-EZ**, or **4563**, or you are excluding income from sources within Puerto Rico. Before using this worksheet, you must complete **Form 1040**, lines 7 through 32, plus any amount to be entered on the dotted line next to line 36.

1.	Enter the total interest you paid in 2009 on qualified student loans. <b>Do not enter more than \$2,500</b>	1	
2.	Enter the amount from Form 1040, line 22		
3.	Enter the total of the amounts from Form 1040, lines 23 through 32		
4.	Enter the total of any amounts entered on the dotted line next to Form 1040, line 36 4.		
5.	Add lines 3 and 4		
6.	Subtract line 5 from line 2		
7.	Enter any foreign earned income exclusion and/or housing exclusion (Form 2555, line 45, or Form 2555-EZ, line 18)		
8.	Enter any foreign housing deduction (Form 2555, line 50) 8.		
9.	Enter the amount of income from Puerto Rico you are excluding 9.		
10.	Enter the amount of income from American Samoa you are excluding (Form 4563, line 15)		
11.	Add lines 6 through 10. This is your <b>modified adjusted gross income</b>	11	
12.	Enter the amount shown below for your filing status	12	
	• Single, head of household, or qualifying widow(er)—\$60,000		
	Married filing jointly—\$120,000		
13.	Is the amount on line 11 more than the amount on line 12?		
	■ No. Skip lines 13 and 14, enter -0- on line 15, and go to line 16.		
	☐ <b>Yes.</b> Subtract line 12 from line 11	13.	
14.	Divide line 13 by \$15,000 (\$30,000 if married filing jointly). Enter the result as a decimal (rounded to at least three places). If the result is 1.000 or more, enter 1.000	14	
15.	Multiply line 1 by line 14	15	
16.	<b>Student loan interest deduction.</b> Subtract line 15 from line 1. Enter the result here and on Form 1040, line 33. <b>Do not</b> include this amount in figuring any other deduction on your return (such as on Schedule A, C, E, etc.)	16.	

#### 6.

### Student Loan Cancellations and Repayment Assistance

#### Introduction

If you fulfill certain requirements, two types of student loan assistance may be tax free. The types of assistance discussed in this chapter are:

- Student loan cancellation, and
- Student loan repayment assistance.

#### **Student Loan Cancellation**

Generally, if you are responsible for making loan payments, and the loan is canceled (forgiven), you must include the amount that was forgiven in your gross income for tax purposes. However, if your student loan is canceled, you may not have to include any amount in income. This section describes the requirements for tax-free treatment of canceled student loans.

#### **Qualifying Loans**

To qualify for tax-free treatment, your loan must contain a provision that all or part of the debt will be canceled if you work:

- For a certain period of time,
- In certain professions, and
- For any of a broad class of employers.

The loan must have been made by a qualified lender to assist the borrower in attending an eligible educational institution.

**Qualified lenders.** These include the following.

- 1. The government—federal, state, or local, or an instrumentality, agency, or subdivision thereof.
- A tax-exempt public benefit corporation that has assumed control of a state, county, or municipal hospital and whose employees are considered public employees under state law.
- 3. An eligible educational institution, if the loan is made:
  - a. As part of an agreement with an entity described in (1) or (2) under which the funds to make the loan were provided to the educational institution, or
  - b. Under a program of the educational institution that is designed to encourage its students to serve in occupations with unmet needs or in areas with unmet needs where the services required of the students are for or under the direction of a governmental unit or a tax-exempt section 501(c)(3) organization.



In satisfying the service requirement in item 3b, the student must not provide services for the lender organization.

**Section 501(c)(3) organization.** This is any corporation, community chest, fund, or foundation organized and operated exclusively for one or more of the following purposes.

- · Charitable.
- · Religious.
- Educational.
- Scientific.
- · Literary.
- Testing for public safety.
- Fostering national or international amateur sports competition (but only if none of its activities involve providing athletic facilities or equipment).
- The prevention of cruelty to children or animals.

**Eligible educational institution.** This is an educational institution that maintains a regular faculty and curriculum and normally has a regularly enrolled body of students in attendance at the place where it carries on its educational activities.

#### **Refinanced Loan**

If you refinanced a student loan with another loan from an eligible educational institution or a tax-exempt organization, that loan may also be considered as made by a qualified lender. It is considered made by a qualified lender if it meets the requirements of item 3b under <u>Qualified lenders</u> earlier on this page.

# Student Loan Repayment Assistance

Loan repayment assistance programs (LRAP) provide help in repaying student loans for those who work in public service occupations or in areas with unmet needs. Examples of such occupations are health care professionals in underserved areas, attorneys in legal-aid offices and prosecutor's or public defender's offices, and classroom teachers in subject areas with shortages.

An LRÁP loan refinances your original student loan(s). After you work for a certain minimum period of time in a qualifying position, all or part of your student loan indebtedness is forgiven.

The amount of your loan that is forgiven is tax-free if the LRAP meets certain criteria. Repayment assistance received under the following programs has been determined to be tax free.

- National Health Service Corps (NHSC) Loan Repayment Program.
- State programs eligible for funds under the Public Health Service Act.
- Law school LRAP.

If your repayment assistance is from a source other than those listed, contact the program administrator to see if the LRAP qualifies for tax-free assistance. The program must meet the qualifications listed earlier in this chapter under *Qualifying Loans*.



You cannot deduct the interest you paid on a student loan to the extent payments were made through your participation in the above programs.

7.

# **Tuition and Fees Deduction**

#### Introduction

You may be able to deduct qualified education expenses paid during the year for yourself, your spouse, or your dependent(s). You cannot claim this deduction if your filing status is married filing separately or if another person can claim an exemption for you as a dependent on his or her tax return. The qualified expenses must be for higher education, as explained later under *Qualified Education Expenses*.

What is the tax benefit of the tuition and fees deduction. The tuition and fees deduction can reduce the amount of your income subject to tax by up to \$4,000.

This deduction is taken as an adjustment to income. This means you can claim this deduction even if you do not itemize deductions on Schedule A (Form 1040). This deduction may be beneficial to you if you do not qualify for the American opportunity, Hope, or lifetime learning credits.

Students in Midwestern disaster areas. To qualify for the special rules, a student must attend an eligible educational institution in a Midwestern disaster area. See <u>Table 4-2</u> at the end of chapter 4 for a list of qualifying disaster areas. For the expanded definition of qualified education expenses, see <u>Students in Midwestern disaster areas</u> under <u>Qualified Education Expenses</u>, later in this chapter.



You can choose the education benefit that will give you the lowest tax. You may want to compare the tuition and fees deduction to one or more

of the education credits (chapters 2, 3, and 4).

Table 7-1 summarizes the features of the tuition

<u>Table 7-1</u> summarizes the features of the tuition and fees deduction.

#### Can You Claim the Deduction

The following rules will help you determine if you can claim the tuition and fees deduction.

#### Who Can Claim the Deduction

Generally, you can claim the tuition and fees deduction if all three of the following requirements are met.

- You pay qualified education expenses of higher education.
- You pay the education expenses for an eligible student.
- The eligible student is yourself, your spouse, or your dependent for whom you claim an exemption on your tax return.

"Qualified Education Expenses" are defined on the next page. "Eligible students" are defined later under Who Is an Eligible Student. A "dependent for whom you claim an exemption" is defined later under Who Can Claim a Dependent's Expenses.

### Table 7-1. Tuition and Fees Deduction at a Glance

Do not rely on this table alone. Refer to the text for complete details.

Question	Answer
What is the maximum benefit?	You can reduce your income subject to tax by up to \$4,000.
Where is the deduction taken?	As an adjustment to income on Form 1040 or Form 1040A.
For whom must the expenses be paid?	A student enrolled in an eligible educational institution who is either:  you,  your spouse, or  your dependent for whom you claim an exemption.
What tuition and fees are deductible?	Tuition and fees required for enrollment or attendance at an eligible postsecondary educational institution, but not including personal, living, or family expenses, such as room and board.

#### Who Cannot Claim the Deduction

You cannot claim the tuition and fees deduction if any of the following apply.

- Your filing status is married filing separately.
- Another person can claim an exemption for you as a dependent on his or her tax return. You cannot take the deduction even if the other person does not actually claim that exemption.
- Your modified adjusted gross income (MAGI) is more than \$80,000 (\$160,000 if filing a joint return).
- You (or your spouse) were a nonresident alien for any part of 2009 and the nonresident alien did not elect to be treated as a resident alien for tax purposes. More information on nonresident aliens can be found in Publication 519, U.S. Tax Guide for Aliens
- You or anyone else claims an American opportunity, Hope, or lifetime learning credit in 2009 with respect to expenses of the student for whom the qualified education expenses were paid.

#### What Expenses Qualify

The tuition and fees deduction is based on qualified education expenses you pay for yourself, your spouse, or a dependent for whom you claim an exemption on your tax return. Generally, the deduction is allowed for qualified education expenses paid in 2009 in connection with enrollment at an institution of higher education during 2009 or for an academic period beginning in 2009 or in the first 3 months of 2010.

For example, if you paid \$1,500 in December 2009 for qualified tuition for the spring 2010 semester beginning in January 2010, you may be able to use that \$1,500 in figuring your 2009 deduction.

**Academic period.** An academic period includes a semester, trimester, quarter, or other period of study (such as a summer school session) as reasonably determined by an educational institution. In the case of an educational institution that uses credit hours or clock hours and does not have academic terms, each payment period can be treated as an academic period.

Paid with borrowed funds. You can claim a tuition and fees deduction for qualified education expenses paid with the proceeds of a loan. Use the expenses to figure the deduction for the year in which the expenses are paid, not the year in which the loan is repaid. Treat loan payments sent directly to the educational institution as paid on the date the institution credits the student's account.

**Student withdraws from class(es).** You can claim a tuition and fees deduction for qualified education expenses not refunded when a student withdraws.

#### **Qualified Education Expenses**

For purposes of the tuition and fees deduction, qualified education expenses are tuition and certain related expenses required for enrollment or attendance at an eligible educational institution.

Eligible educational institution. An eligible educational institution is any college, university, vocational school, or other postsecondary educational institution eligible to participate in a student aid program administered by the U.S. Department of Education. It includes virtually all accredited public, nonprofit, and proprietary (privately owned profit-making) postsecondary institutions. The educational institution should be able to tell you if it is an eligible educational institution.

Certain educational institutions located outside the United States also participate in the U.S. Department of Education's Federal Student Aid (FSA) programs.

**Related expenses.** Student-activity fees and expenses for course-related books, supplies, and equipment are included in qualified education expenses only if the fees and expenses must be paid to the institution as a condition of enrollment or attendance.

In the following examples, assume that each student is an eligible student and each college or university an eligible educational institution.

**Example 1.** Jackson is a sophomore in University V's degree program in dentistry. This year, in addition to tuition, he is required to pay a fee to the university for the rental of the dental equipment he will use in this program. Because the equipment rental fee must be paid to University V for enrollment and attendance, Jackson's equipment rental fee is a qualified expense.

**Example 2.** Donna and Charles, both first-year students at College W, are required to have certain books and other reading materials to use in their mandatory first-year classes. The college has no policy about how students should obtain these materials, but any student who purchases them from College W's bookstore will receive a bill directly from the college. Charles bought his books from a friend, so what he paid for them is not a qualified education expense. Donna bought hers at College W's bookstore. Although Donna paid College W directly for her first-year books and materials, her payment is not a qualified education expense because the books and materials

are not required to be purchased from College W for enrollment or attendance at the institution.

**Example 3.** When Marci enrolled at College X for her freshman year, she had to pay a separate student activity fee in addition to her tuition. This activity fee is required of all students, and is used solely to fund on-campus organizations and activities run by students, such as the student newspaper and the student government. No portion of the fee covers personal expenses. Although labeled as a student activity fee, the fee is required for Marci's enrollment and attendance at College X. Therefore, it is a qualified expense.

**Students in Midwestern disaster areas.** The definition of qualified education expenses is expanded for students in these areas. In addition to tuition and fees required for enrollment or attendance at an eligible educational institution, qualified education expenses for students in Midwestern disaster areas include the following.

- Books, supplies, and equipment required for enrollment or attendance at an eligible educational institution
- For a special needs student, expenses that are necessary for that person's enrollment or attendance at an eligible educational institution.
- For a student who is at least a half-time student, the reasonable costs of room and board, but only to the extent that the costs are not more than the greater of the following two amounts.
  - a. The allowance for room and board, as determined by the eligible educational institution, that was included in the cost of attendance (for federal financial aid purposes) for a particular academic period and living arrangement of the student.
  - The actual amount charged if the student is residing in housing owned or operated by the eligible educational institution.

You will need to contact the eligible educational institution for qualified room and board costs.

#### No Double Benefit Allowed

You cannot do any of the following.

- Deduct qualified education expenses you deduct under any other provision of the law, for example, as a business expense.
- Deduct qualified education expenses for a student on your income tax return if you or anyone else claims an American opportunity, Hope, or lifetime learning credit for that same student in the same year.
- Deduct qualified education expenses that have been used to figure the tax-free portion of a distribution from a Coverdell education savings account (ESA) or a qualified tuition program (QTP). For a QTP, this applies only to the amount of tax-free earnings that were distributed, not to the recovery of contributions to the program. See Coordination With Tuition and Fees Deduction in chapter 9.
- Deduct qualified education expenses that have been paid with tax-free interest on U.S. savings bonds

(Form 8815). See Figuring the Tax-Free Amount in chapter 11.

 Deduct qualified education expenses that have been paid with tax-free educational assistance, such as a scholarship, grant, or assistance provided by an employer. See the following section on Adjustments to Qualified Education Expenses.

# Adjustments to Qualified Education Expenses

If you pay qualified education expenses with certain tax-free funds, you cannot claim a deduction for those amounts. You must reduce the qualified education expenses by the amount of any tax-free educational assistance and refund(s) you received.

#### Tax-free educational assistance. This includes:

- The tax-free part of scholarships and fellowships (see chapter 1),
- Pell grants (see chapter 1),
- Employer-provided educational assistance (see chapter 12),
- Veterans' educational assistance (see <u>chapter 1</u>), and
- Any other nontaxable (tax-free) payments (other than gifts or inheritances) received as educational assistance.

**Refunds.** Qualified education expenses do not include expenses for which you, or someone else who paid qualified education expenses on behalf of a student, receive a refund. (For information on expenses paid by a dependent student or third party, see <a href="https://www.who.can.claim.angle.com/who.can.claim.angle.c

If a refund of expenses paid in 2009 is received before you file your tax return for 2009, simply reduce the amount of the expenses paid by the amount of the refund received. If the refund is received after you file your 2009 tax return, see <a href="When Must the Deduction Be Repaid">When Must the Deduction Be Repaid (Recaptured)</a>, near the end of this chapter.

You are considered to receive a refund of expenses when an eligible educational institution refunds loan proceeds to the lender on behalf of the borrower. Follow the above instructions according to when you are considered to receive the refund.

Amounts that do not reduce qualified education expenses. Do not reduce qualified education expenses by amounts paid with funds the student receives as:

- Payment for services, such as wages,
- A loan,
- A gift,
- · An inheritance, or
- A withdrawal from the student's personal savings.

Do not reduce the qualified education expenses by any scholarship or fellowship reported as income on the student's tax return in the following situations.

The use of the money is restricted to costs of attendance (such as room and board) other than qualified education expenses.

• The use of the money is not restricted and is used to pay education expenses that are not qualified (such as room and board).

**Example 1.** In 2009, Jackie paid \$3,000 for tuition and \$5,000 for room and board at University X. The university did not require her to pay any fees in addition to her tuition in order to enroll in or attend classes. To help pay these costs, she was awarded a \$2,000 scholarship and a \$4,000 student loan.

The terms of the scholarship state that it can be used to pay any of Jackie's college expenses. Because she applied it toward her tuition, the scholarship is tax free. Therefore, for purposes of figuring the tuition and fees deduction, she must first use the \$2,000 scholarship to reduce her tuition (her only qualified education expense). The student loan is not tax-free educational assistance, so she does not use it to reduce her qualified expenses. Jackie is treated as having paid \$1,000 in qualified education expenses (\$3,000 tuition – \$2,000 scholarship) in 2009.

**Example 2.** The facts are the same as in *Example 1*, except that Jackie uses the \$2,000 scholarship to pay room and board and, therefore, reports her entire scholarship as income on her tax return. In this case, the scholarship is allocated to expenses other than qualified education expenses. Jackie is treated as paying the entire \$3,000 tuition with other funds, and can figure her tuition and fees deduction on the entire \$3,000.

#### **Expenses That Do Not Qualify**

Qualified education expenses do not include amounts paid for:

- Insurance,
- Medical expenses (including student health fees),
- Room and board (see <u>Students in Midwestern disaster areas</u> under <u>Qualified Education Expenses</u> earlier, for an exception),
- Transportation, or
- Similar personal, living, or family expenses.

This is true even if the amount must be paid to the institution as a condition of enrollment or attendance.

**Sports, games, hobbies, and noncredit courses.** Qualified education expenses generally do not include expenses that relate to any course of instruction or other education that involves sports, games or hobbies, or any noncredit course. However, if the course of instruction or other education is part of the student's degree program, these expenses can qualify.

Comprehensive or bundled fees. Some eligible educational institutions combine all of their fees for an academic period into one amount. If you do not receive, or do not have access to, an allocation showing how much you paid for qualified education expenses and how much you paid for personal expenses, such as those listed above, contact the institution. The institution is required to make this allocation and provide you with the amount you paid (or were billed) for qualified education expenses on Form 1098-T, Tuition Statement. See *Figuring the Deduction*, later, for more information about Form 1098-T.

#### Who Is an Eligible Student

For purposes of the tuition and fees deduction, an eligible student is a student who is enrolled in one or more courses at an eligible educational institution (as defined under *Qualified Education Expenses*, earlier). The student must have either a high school diploma or a General Educational Development (GED) credential.

# Who Can Claim a Dependent's Expenses

Generally, in order to claim the tuition and fees deduction for qualified education expenses for a dependent, you must:

- 1. Have paid the expenses, and
- 2. Claim an exemption for the student as a dependent.

For you to be able to deduct qualified education expenses for your dependent, you must claim an exemption for that individual. You do this by listing your dependent's name and other required information on Form 1040 (or Form 1040A), line 6c.

IF your dependent is an eligible student and you	AND	THEN
claim an exemption for your dependent	you paid all qualified education expenses for your dependent	only <b>you</b> can deduct the qualified education expenses that you paid. Your dependent cannot take a deduction.
claim an exemption for your dependent	your dependent paid all qualified education expenses	no one is allowed to take a deduction.
do not claim an exemption for your dependent, but are eligible to	you paid all qualified education expenses	<b>no one</b> is allowed to take a deduction.
do not claim an exemption for your dependent, but are eligible to	your dependent paid all qualified education expenses	no one is allowed to take a deduction.
are <b>not</b> eligible to claim an exemption for your dependent	you paid all qualified education expenses	only your <b>dependent</b> can deduct the amount you paid. The amount you paid is treated as a gift to your dependent.
are <b>not</b> eligible to claim an exemption for your dependent	your dependent paid all qualified education expenses	only your <b>dependent</b> can take a deduction.

**Expenses paid by dependent.** If your dependent pays qualified education expenses and you can claim an exemption for your dependent on your tax return, no one can take a tuition and fees deduction for those expenses. Neither you nor your dependent can deduct the expenses.

For purposes of the tuition and fees deduction, you are not treated as paying any expenses actually paid by a dependent for whom you or anyone other than the dependent can claim an exemption. This rule applies even if you do not claim an exemption for your dependent on your tax return.

However, if your dependent pays qualified education expenses and no one can claim an exemption for your dependent on his or her tax return, your dependent can take a tuition and fees deduction for those expenses, even if they are paid with the proceeds of a student loan.

**Expenses paid by you.** If you claim an exemption for a dependent who is an eligible student, only you can include any expenses you paid when figuring your tuition and fees deduction. If neither you nor anyone else can claim an exemption for a dependent who is an eligible student, the dependent can include any expenses you paid when figuring the amount of his or her tuition and fees deduction.

**Expenses paid under divorce decree.** Qualified education expenses paid directly to an eligible educational institution for a student under a court-approved divorce decree are treated as paid by the student. Only the student would be eligible to take a tuition and fees deduction for that payment, and then only if no one else could claim an exemption for the student.

Expenses paid by others. Someone other than you, your spouse, or your dependent (such as a relative or former spouse) may make a payment directly to an eligible educational institution to pay for an eligible student's qualified education expenses. In this case, the student is treated as receiving the payment from the other person and, in turn, paying the institution. If you claim, or can claim, an exemption on your tax return for the student, you are not considered to have paid the expenses and you cannot deduct them. If the student is not a dependent, only the student can deduct payments made directly to the institution for his or her expenses. If the student is your dependent, no one can deduct the payments.

**Example.** In 2009, Ms. Baker makes a payment directly to an eligible educational institution for her grandson Dan's qualified education expenses. For purposes of deducting tuition and fees, Dan is treated as receiving the money as a gift from his grandmother and, in turn, paying his own qualified education expenses.

If an exemption cannot be claimed for Dan on anyone else's tax return, only Dan can claim a tuition and fees deduction for his grandmother's payment. If someone else can claim an exemption for Dan, no one will be allowed a deduction for Ms. Baker's payment.

**Tuition reduction.** When an eligible educational institution provides a reduction in tuition to an employee of the institution (or spouse or dependent child of an employee), the amount of the reduction may or may not be taxable. If it is taxable, the employee is treated as receiving a payment of that amount and, in turn, paying it to the educational institution on behalf of the student. For more information on tuition reductions, see *Qualified Tuition Reduction* in chapter 1.

#### **Figuring the Deduction**

The maximum tuition and fees deduction in 2009 is \$4,000, \$2,000, or \$0, depending on the amount of your MAGI. See *Effect of the Amount of Your Income on the Amount of Your Deduction*, below.

Form 1098-T. To help you figure your tuition and fees deduction, you should receive Form 1098-T (see chapter 4 for an example). Generally, an eligible educational institution (such as a college or university) must send Form 1098-T (or acceptable substitute) to each enrolled student by February 1, 2010. An institution may choose to report either payments received (box 1), or amounts billed (box 2), for qualified education expenses. However, the amount in boxes 1 and 2 of Form 1098-T might be different than what you actually paid. When figuring the deduction, use only the amounts you paid in 2009 for qualified education expenses.

In addition, your Form 1098-T should give you other information for that institution, such as adjustments made for prior years, the amount of scholarships or grants, reimbursements or refunds, and whether you were enrolled at least half-time or were a graduate student.

The eligible educational institution may ask for a completed Form W-9S, Request for Student's or Borrower's Taxpayer Identification Number and Certification, or similar statement to obtain the student's name, address, and taxpayer identification number.

# Effect of the Amount of Your Income on the Amount of Your Deduction

If your MAGI is not more than \$65,000 (\$130,000 if you are married filing jointly), your maximum tuition and fees deduction is \$4,000. If your MAGI is larger than \$65,000 (\$130,000 if you are married filing jointly), but is not more than \$80,000 (\$160,000 if you are married filing jointly), your maximum deduction is \$2,000. No tuition and fees deduction is allowed if your MAGI is larger than \$80,000 (\$160,000 if you are married filing jointly).

**Modified adjusted gross income (MAGI).** For most taxpayers, MAGI is adjusted gross income (AGI) as figured on their federal income tax return before subtracting any deduction for tuition and fees. However, as discussed below, there may be other modifications.

**MAGI when using Form 1040A.** If you file Form 1040A, your MAGI is the AGI on line 22 of that form, figured without taking into account any amount on line 19 (Tuition and fees deduction).

**MAGI when using Form 1040.** If you file Form 1040, your MAGI is the AGI on line 38 of that form, figured without taking into account any amount on line 34 (Tuition and fees deduction) or line 35 (Domestic production activities deduction), and modified by adding back any:

- 1. Foreign earned income exclusion,
- 2. Foreign housing exclusion,
- 3. Foreign housing deduction,
- Exclusion of income by bona fide residents of American Samoa, and
- Exclusion of income by bona fide residents of Puerto Rico.

Table 7-2 shows how the amount of your MAGI can affect your tuition and fees deduction.

You can use Worksheet 7-1 on the next page to figure your MAGI.

Table 7-2. **Effect of MAGI on Maximum Tuition and Fees Deduction** 

IF your filing status is	AND your MAGI is	THEN your maximum tuition and fees deduction is
single, head of	not more than \$65,000	\$4,000.
household, or qualifying widow(er)	more than \$65,000 but not more than \$80,000	\$2,000.
, ,	AND your MAGI is maximum tuition and fees deduction is s4,000. \$4,000. more than \$65,000 but not more than	
married filing joint	1,10011110110	\$4,000.
return	but not more than	\$2,000.
	more than \$160,000	\$0.

#### **Claiming the Deduction**

You claim a tuition and fees deduction by completing Form 8917 and submitting it with your Form 1040 or Form 1040A. Enter the deduction on Form 1040, line 34, or Form 1040A, line 19. A filled-in Form 8917 is shown at the end of this chapter.

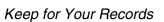
# When Must the Deduction Be Repaid (Recaptured)

If, after you file your 2009 tax return, you or someone else receives tax-free educational assistance for, or a refund of, an expense you used to figure a tuition and fees deduction on that return, you may have to repay all or part of the deduction. This applies to assistance and refunds received by the individual claiming the deduction, and, in the case of a student who claims the deduction, refunds received by anyone else who paid such expenses for the student.

You must include the assistance or refund in income in the year you receive it to the extent that the deduction of the refunded amount reduced your tax in 2009. Refigure your tuition and fees deduction for 2009 as if the tax-free assistance or refund was received in 2009. Subtract the amount of the refigured deduction from the amount of the deduction you claimed on your 2009 tax return. The result is the amount you must include in income (recapture). Add the recapture amount to your income for the year in which you received the assistance or refund by entering it on the "Other income" line of Form 1040. Form 1040A cannot be used. Your 2009 tax return does not change.

**Example.** You and your spouse paid \$3,000 tuition and fees in December 2009 for your child who began college in January 2010. You filed your 2009 Form 1040 on February 15, 2010, showing a MAGI of \$150,000. On that return you claimed a tuition and fees deduction of \$2,000 (MAGI

#### Worksheet 7-1. MAGI for the Tuition and Fees Deduction





Use this worksheet if you are filing **Form 2555, 2555-EZ**, or **4563**, or you are excluding income from sources within Puerto Rico. Before using this worksheet, you must complete **Form 1040**, lines 7 through 33 and figure any amount to be entered on the dotted line next to line 36.

1.	Enter the amount from Form 1040, line 22	1	
2.	Enter the total from Form 1040, lines 23 through 33		
3.	Enter the total of any amounts entered on the dotted line next to Form 1040, line 36 3.		
4.	Add lines 2 and 3	4	
5.	Subtract line 4 from line 1	5	
6.	Enter your foreign earned income exclusion and/or housing exclusion (Form 2555, line 45, or Form 2555-EZ, line 18)	6	
7.	Enter your foreign housing deduction (Form 2555, line 50)	7	
8.	Enter the amount of income from Puerto Rico you are excluding	8	
9.	Enter the amount of income from American Samoa you are excluding (Form 4563, line 15)	9	
10.	Add lines 5 through 9. This is your <b>modified adjusted gross income</b>		10
	<b>Note.</b> If the amount on line 10 is more than \$80,000 (\$160,000 if married you cannot take the deduction for tuition and fees.	filing jointly),	

limitation). After you filed your return, your child dropped two courses and you received a refund of \$1,400. You must refigure your 2009 tuition and fees deduction using \$1,600 of qualified education expenses instead of \$3,000. Your refigured deduction is \$1,600. You must include the difference of \$400 (\$2,000 original deduction — \$1,600 refigured deduction) on the "Other income" line of your 2010 Form 1040.

#### **Illustrated Example**

Tim Pfister, a single taxpayer, enrolled full-time at a local college to earn a degree in engineering. This is the first year of his postsecondary education. During 2009, he paid \$3,600 for his qualified 2009 tuition expense. Both he and the college meet all of the requirements for the tuition and fees deduction. Tim's total income (Form 1040, line 22) and MAGI are \$26,000. He figures his deduction of \$3,600 as shown on Form 8917 on the next page.

Department of the Treasury Internal Revenue Service

#### **Tuition and Fees Deduction**

See Instructions. ► Attach to Form 1040 or Form 1040A. OMB No. 1545-0074 Sequence No. 163

Name(s) shown on return

Tim Pfister

Your social security number

000 00 5432



You cannot take both an education credit from Form 8863 and the tuition and fees deduction from this form for the same student for the same tax year.

3et	ore you begin:	To see if you qualify for this de	duction, see <i>Who</i> (	Can Take the De	eduction i	n the	instructions belo	ow.
		✓ If you file Form 1040, figure any 1040, line 36. See the 2009 For	,		ed on the	dotte	d line next to Fo	orm
1				<b>(b)</b> Student's social security number (as shown on page			(c) Qualified expenses (see	
	First name	Last name		1 of your t		)	instructions	)
	Tim	Pfister		000 00	5432		3,600	
2	Add the amounts	s on line 1, column (c), and enter the	total			2	3,600	
3	Enter the amoun	t from Form 1040, line 22, or Form 10	040A, line 15	3 26,00	00			
4	• Form 1040, lir entered on the d	om either: nes 23 through 33, plus any write-in otted line next to Form 1040, line 36, ines 16 through 18	or '	4 -0-				
5		om line 3.* If the result is more than \$ t take the deduction for tuition and fe			ointly),	5	26,000	
	see Effect of the	Form 2555, 2555-EZ, or 4563, or you Amount of Your Income on the Amour mount to enter on line 5.						
6	Tuition and fee filing jointly)?	s deduction. Is the amount on line 5	more than \$65,000	0 (\$130,000 if n	narried			
	☐ <b>Yes.</b> Enter th	ne <b>smaller</b> of line 2, or \$2,000.				6	3,600	
	X No. Enter the	ne <b>smaller</b> of line 2, or \$4,000.			'			
	Also enter this a	mount on Form 1040, line 34, or Forn	n 1040A, line 19.					

Section references are to the Internal Revenue Code unless otherwise noted.

#### **General Instructions**

#### **Purpose of Form**

Use Form 8917 to figure and take the deduction for tuition and fees expenses paid in 2009.

This deduction is based on qualified education expenses paid to an eligible postsecondary educational institution. See What Expenses Qualify, on page 2, for more information.



You may be able to take the American opportunity credit, Hope credit, or lifetime learning credit for your education expenses instead of the tuition and fees deduction. Figure your tax both ways and

choose the one that gives you the lower tax. See Form 8863, Education Credits, and Pub. 970, Tax Benefits for Education, for more information about these credits.

#### Who Can Take the Deduction

You may be able to take the deduction if you, your spouse, or a dependent you claim on your tax return was a student enrolled at or attending an eligible educational institution. The deduction is based on the amount of qualified education expenses you paid for the student in 2009 for academic periods beginning in 2009 and the first 3 months of 2010.



Qualified education expenses must be reduced by any expenses paid directly or indirectly using tax-free educational assistance. See Tax-free educational assistance and refunds of qualified education expenses on page 2.

Generally, in order to claim the deduction for qualified education expenses for a dependent, you must have paid the expenses in 2009 and must claim an exemption for the student as a dependent on your 2009 tax return (line 6c of Form 1040 or 1040A). For additional information, see chapter 7 of Pub. 970.

For Paperwork Reduction Act Notice, see page 3.

Cat. No. 37728P

Form 8917 (2009)

### Coverdell Education Savings Account (ESA)

#### Introduction

If your modified adjusted gross income (MAGI) is less than \$110,000 (\$220,000 if filing a joint return), you may be able to establish a Coverdell ESA to finance the qualified education expenses of a designated beneficiary. For most taxpayers, MAGI is the adjusted gross income as figured on their federal income tax return.

There is no limit on the number of separate Coverdell ESAs that can be established for a designated beneficiary. However, total contributions for the beneficiary in any year cannot be more than \$2,000, no matter how many accounts have been established. See *Contributions*, later.



This benefit applies not only to higher education expenses, but also to elementary and secondary education expenses.

What is the tax benefit of the Coverdell ESA. Contributions to a Coverdell ESA are not deductible, but amounts deposited in the account grow tax free until distributed.

If, for a year, distributions from an account are not more than a designated beneficiary's qualified education expenses at an eligible educational institution, the beneficiary will not owe tax on the distributions. See Tax-Free Distributions, later.

Table 8-1 summarizes the main features of the Coverdell ESA.

#### Table 8-1. Coverdell ESA at a Glance

Do not rely on this table alone. It provides only general highlights. See the text for definitions of terms in bold type and for more complete explanations.

Question	Answer
What is a Coverdell ESA?	A savings account that is set up to pay the qualified education expenses of a designated beneficiary.
Where can it be established?	It can be opened in the United States at any bank or other IRS-approved entity that offers Coverdell ESAs.
Who can have a Coverdell ESA?	Any beneficiary who is under age 18 or is a special needs beneficiary.
Who can contribute to a Coverdell ESA?	Generally, any individual (including the beneficiary) whose <b>modified adjusted gross income</b> for the year is less than \$110,000 (\$220,000 in the case of a joint return).
Are distributions tax free?	Yes, if the distributions are not more than the beneficiary's <b>adjusted qualified education expenses</b> for the year.

#### What Is a Coverdell ESA

A Coverdell ESA is a trust or custodial account created or organized in the United States only for the purpose of paying the qualified education expenses of the designated beneficiary (defined below) of the account.

When the account is established, the designated beneficiary must be under age 18 or a special needs beneficiary.

To be treated as a Coverdell ESA, the account must be designated as a Coverdell ESA when it is created.

The document creating and governing the account must be in writing and must satisfy the following requirements.

- 1. The trustee or custodian must be a bank or an entity approved by the IRS.
- 2. The document must provide that the trustee or custodian can only accept a contribution that meets all of the following conditions.
  - a. The contribution is in cash.
  - b. The contribution is made before the beneficiary reaches age 18, unless the beneficiary is a special needs beneficiary.
  - c. The contribution would not result in total contributions for the year (not including rollover contributions) being more than \$2,000.
- 3. Money in the account cannot be invested in life insurance contracts.
- 4. Money in the account cannot be combined with other property except in a common trust fund or common investment fund.
- 5. The balance in the account generally must be distributed within 30 days after the earlier of the following events.
  - a. The beneficiary reaches age 30, unless the beneficiary is a special needs beneficiary.
  - b. The beneficiary's death.

#### **Qualified Education Expenses**

Generally, these are expenses required for the enrollment or attendance of the designated beneficiary at an eligible educational institution. For purposes of Coverdell ESAs, the expenses can be either qualified higher education expenses or qualified elementary and secondary education expenses.

Designated beneficiary. This is the individual named in the document creating the trust or custodial account to receive the benefit of the funds in the account.

Contributions to a qualified tuition program (QTP). A contribution to a QTP is a qualified education expense if the contribution is on behalf of the designated beneficiary of the Coverdell ESA. In the case of a change in beneficiary, this is a qualified expense only if the new beneficiary is a family member of that designated beneficiary. See chapter 9, Qualified Tuition Plan (QTP).

#### **Eligible Educational Institution**

For purposes of Coverdell ESAs, an eligible educational institution can be either an eligible postsecondary school or an eligible elementary or secondary school.

Eligible postsecondary school. This is any college, university, vocational school, or other postsecondary educational institution eligible to participate in a student aid program administered by the U.S. Department of Education. It includes virtually all accredited public, nonprofit, and proprietary (privately owned profit-making) postsecondary institutions. The educational institution should be able to tell you if it is an eligible educational institution.

Certain educational institutions located outside the United States also participate in the U.S. Department of Education's Federal Student Aid (FSA) programs.

**Eligible elementary or secondary school.** This is any public, private, or religious school that provides elementary or secondary education (kindergarten through grade 12), as determined under state law.

#### **Qualified Higher Education Expenses**

These are expenses related to enrollment or attendance at an eligible postsecondary school. As shown in the following list, to be qualified, some of the expenses must be required by the school and some must be incurred by students who are enrolled at least half-time.

- 1. The following expenses must be required for enrollment or attendance of a designated beneficiary at an eligible postsecondary school.
  - a. Tuition and fees.
  - b. Books, supplies, and equipment.
- 2. Expenses for special needs services needed by a special needs beneficiary must be incurred in connection with enrollment or attendance at an eligible postsecondary school.
- Expenses for room and board must be incurred by students who are enrolled at least half-time (defined below).

The expense for room and board qualifies only to the extent that it is not more than the greater of the following two amounts.

- a. The allowance for room and board, as determined by the school, that was included in the cost of attendance (for federal financial aid purposes) for a particular academic period and living arrangement of the student.
- b. The actual amount charged if the student is residing in housing owned or operated by the school.

**Half-time student.** A student is enrolled "at least half-time" if he or she is enrolled for at least half the full-time academic work load for the course of study the student is pursuing, as determined under the standards of the school where the student is enrolled.

# **Qualified Elementary and Secondary Education Expenses**

These are expenses related to enrollment or attendance at an eligible elementary or secondary school. As shown in the following list, to be qualified, some of the expenses must be required or provided by the school. There are special rules for computer-related expenses.

- The following expenses must be incurred by a designated beneficiary in connection with enrollment or attendance at an eligible elementary or secondary school.
  - a. Tuition and fees.
  - b. Books, supplies, and equipment.
  - c. Academic tutoring.
  - d. Special needs services for a special needs beneficiary.
- The following expenses must be required or provided by an eligible elementary or secondary school in connection with attendance or enrollment at the school.
  - a. Room and board.
  - b. Uniforms.
  - c. Transportation.
  - d. Supplementary items and services (including extended day programs).
- 3. The purchase of computer technology, equipment, or Internet access and related services is a qualified elementary and secondary education expense if it is to be used by the beneficiary and the beneficiary's family during any of the years the beneficiary is in elementary or secondary school. (This does not include expenses for computer software designed for sports, games, or hobbies unless the software is predominantly educational in nature.)

#### **Contributions**

Any individual (including the designated beneficiary) can contribute to a Coverdell ESA if the individual's MAGI (defined later under *Contribution Limits*) for the year is less than \$110,000. For individuals filing joint returns, that amount is \$220,000.

Organizations, such as corporations and trusts, can also contribute to Coverdell ESAs. There is no requirement that an organization's income be below a certain level.

Contributions must meet all of the following requirements.

- 1. They must be in cash.
- They cannot be made after the beneficiary reaches age 18, unless the beneficiary is a special needs beneficiary, and
- 3. They must be made by the due date of the contributor's tax return (not including extensions).

Contributions can be made to one or several Coverdell ESAs for the same designated beneficiary provided that the total contributions are not more than the contribution limits (defined later) for a year.

Contributions can be made, without penalty, to both a Coverdell ESA and a QTP in the same year for the same beneficiary.

Table 8-2 summarizes many of the features of contributing to a Coverdell ESA.

When contributions considered made. Contributions made to a Coverdell ESA for the preceding tax year are considered to have been made on the last day of the preceding year. They must be made by the due date (not including extensions) for filing your return for the preceding year.

For example, if you make a contribution to a Coverdell ESA in February 2010, and you designate it as a contribution for 2009, you are considered to have made that contribution on December 31, 2009.

#### **Contribution Limits**

There are two yearly limits:

- One on the total amount that can be contributed for each designated beneficiary in any year, and
- 2. One on the amount that any individual can contribute for any one designated beneficiary for a year.

**Limit for each designated beneficiary.** For 2009, the total of all contributions to all Coverdell ESAs set up for the benefit of any one designated beneficiary cannot be more than \$2,000. This includes contributions (other than rollovers) to all the beneficiary's Coverdell ESAs from all sources. Rollovers are discussed under *Rollovers and Other Transfers*, later.

*Example.* When Maria Luna was born in 2008, three separate Coverdell ESAs were set up for her, one by her parents, one by her grandfather, and one by her aunt. In 2009, the total of all contributions to Maria's three Coverdell ESAs cannot be more than \$2,000. For example, if her grandfather contributed \$2,000 to one of her Coverdell ESAs, no one else could contribute to any of her three accounts. Or, if her parents contributed \$1,000 and her aunt \$600, her grandfather or someone else could contribute no more than \$400. These contributions could be put into any of Maria's Coverdell ESA accounts.

**Limit for each contributor.** Generally, you can contribute up to \$2,000 for each designated beneficiary for 2009. This is the most you can contribute for the benefit of any one beneficiary for the year, regardless of the number of Coverdell ESAs set up for the beneficiary.

**Example.** The facts are the same as in the previous example except that Maria Luna's older brother, Edgar, also has a Coverdell ESA. If their grandfather contributed \$2,000 to Maria's Coverdell ESA in 2009, he could also contribute \$2,000 to Edgar's Coverdell ESA.

**Reduced limit.** Your contribution limit may be reduced. If your MAGI (defined on this page) is between \$95,000 and \$110,000 (between \$190,000 and \$220,000 if filing a joint return), the \$2,000 limit for each designated beneficiary is gradually reduced (see <u>Figuring the limit</u>, later). If your MAGI is \$110,000 or more (\$220,000 or more if filing

a joint return), you cannot contribute to anyone's Coverdell ESA.

Table 8-2. Coverdell ESA Contributions at a Glance

Do not rely on this table alone. It provides only general highlights. See the text for more complete explanations.

Question	Answer
Are contributions deductible?	No.
What is the annual contribution limit per designated beneficiary?	\$2,000 for each designated beneficiary.
What if more than one Coverdell ESA has been opened for the same designated beneficiary?	The annual contribution limit is \$2,000 for each beneficiary, no matter how many Coverdell ESAs are set up for that beneficiary.
What if more than one individual makes contributions for the same designated beneficiary?	The annual contribution limit is \$2,000 per beneficiary, no matter how many individuals contribute.
Can contributions other than cash be made to a Coverdell ESA?	No.
When must contributions stop?	No contributions can be made to a beneficiary's Coverdell ESA after he or she reaches age 18, unless the beneficiary is a special needs beneficiary.

**Modified adjusted gross income (MAGI).** For most taxpayers, MAGI is adjusted gross income (AGI) as figured on their federal income tax return.

**MAGI when using Form 1040A.** If you file Form 1040A, your MAGI is the AGI on line 22 of that form.

**MAGI when using Form 1040.** If you file Form 1040, your MAGI is the AGI on line 38 of that form, modified by adding back any:

- 1. Foreign earned income exclusion,
- 2. Foreign housing exclusion,
- 3. Foreign housing deduction,
- Exclusion of income by bona fide residents of American Samoa, and
- 5. Exclusion of income by bona fide residents of Puerto Rico.

**MAGI when using Form 1040NR.** If you file Form 1040NR, your MAGI is the AGI on line 36 of that form.

**MAGI when using Form 1040NR-EZ.** If you file Form 1040NR-EZ, your MAGI is the AGI on line 10 of that form.

You can use Worksheet 8-1 on the next page to figure your MAGI.

#### Worksheet 8-1. MAGI for a Coverdell ESA

1.	Enter your adjusted gross inco (Form 1040, line 38)		1
2.	Enter your foreign earned income exclusion and/or housing exclusion (Form 2555, line 45, or Form 2555-EZ, line 18)	2	<del>-</del>
3.	Enter your foreign housing deduction (Form 2555, line 50)	3	
4.	Enter the amount of income from Puerto Rico you are excluding	4	_
5.	Enter the amount of income from American Samoa you are excluding (Form 4563, line 15)	5	<del>-</del>
6.	Add lines 2, 3, 4, and 5		6
7.	Add lines 1 and 6. This is your modified adjusted gross inc		7.

**Figuring the limit.** To figure the limit on the amount you can contribute for each designated beneficiary, multiply \$2,000 by a fraction. The numerator (top number) is your MAGI minus \$95,000 (\$190,000 if filing a joint return). The denominator (bottom number) is \$15,000 (\$30,000 if filing a joint return). Subtract the result from \$2,000. This is the amount you can contribute for each beneficiary. You can use Worksheet 8-2 to figure the limit on your contributions.

# Worksheet 8-2. Coverdell ESA Contribution Limit

1.	Maximum contribution	<b>1.</b> \$ 2,000
2.	Enter your modified adjusted gross income (MAGI) for purposes of figuring the contribution limit to a Coverdell ESA (see definition or Worksheet 8-1 earlier)	2
3.	Enter \$190,000 if married filing jointly; \$95,000 for all other filers	3
4.	Subtract line 3 from line 2. If zero or less, enter -0- on line 4, skip lines 5 through 7, and enter \$2,000 on line 8	4
5.	Enter \$30,000 if married filing jointly; \$15,000 for all other filers	5
6.	Divide line 4 by line 5 and enter the result as a decimal (rounded to at least 3 places)	6
7.	Multiply line 1 by line 6	7
8.	Subtract line 7 from line 1	8
Note: The total Coverdell ESA contributions from all sources for the designated beneficiary during the tax year may not exceed \$2,000.		

**Example.** Paul, who is single, had a MAGI of \$96,500 for 2009. Paul can contribute up to \$1,800 in 2009 for each beneficiary, as shown in the illustrated Worksheet 8-2.

# Worksheet 8-2. **Coverdell ESA Contribution Limit—Illustrated**

1.	Maximum contribution	1	\$ 2,000
2.	Enter your modified adjusted gross income (MAGI) for purposes of figuring the contribution limit to a Coverdell ESA (see definition or Worksheet 8-1 earlier)	2	96,500
3.	Enter \$190,000 if married filing jointly; \$95,000 for all other filers	3	95,000
4.	Subtract line 3 from line 2. If zero or less, enter -0- on line 4, skip lines 5 through 7, and enter \$2,000 on line 8	4	1,500
5.	Enter \$30,000 if married filing jointly; \$15,000 for all other filers	5	15,000
6.	Divide line 4 by line 5 and enter the result as a decimal (rounded to at least 3 places)	6	.100
7.	Multiply line 1 by line 6	7	200
8.	Subtract line 7 from line 1	8	1,800
Note: The total Coverdell ESA contributions from all sources for the designated beneficiary during the tax year may not exceed \$2,000.			

#### Additional Tax on Excess Contributions

The beneficiary must pay a 6% excise tax each year on excess contributions that are in a Coverdell ESA at the end of the year. Excess contributions are the total of the following two amounts.

- Contributions to any designated beneficiary's Coverdell ESA for the year that are more than \$2,000 (or, if less, the total of each contributor's limit for the year, as discussed earlier).
- 2. Excess contributions for the preceding year, reduced by the total of the following two amounts:
  - Distributions (other than those rolled over as discussed later) during the year, and
  - b. The contribution limit for the current year minus the amount contributed for the current year.

**Exceptions.** The excise tax does not apply if excess contributions made during 2009 (and any earnings on them) are distributed before the first day of the sixth month of the following tax year (June 1, 2010, for a calendar year taxpayer).

However, you must include the distributed earnings in gross income for the year in which the excess contribution was made. You should receive Form 1099-Q, Payments From Qualified Education Programs (Under Sections 529 and 530), from each institution from which excess contributions were distributed. Box 2 of that form will show the amount of earnings on your excess contributions. Code "2" or "3" entered in the blank box below boxes 5 and 6 indicate the year in which the earnings are taxable. See

*Instructions for Recipient* on the back of copy B of your Form 1099-Q. Enter the amount of earnings on line 21 of Form 1040 (or Form 1040NR) for the applicable tax year. For more information, see *Taxable Distributions*, later.

The excise tax does not apply to any rollover contribution.

**Note.** Contributions made in one year for the preceding tax year are considered to have been made on the last day of the preceding year.

*Example.* In 2008, Greta's parents and grandparents contributed a total of \$2,300 to Greta's Coverdell ESA—an excess contribution of \$300. Because Greta did not withdraw the excess before June 1, 2009, she had to pay an additional tax of \$18 (6%  $\times$  \$300) when she filed her 2008 tax return.

In 2009, excess contributions of \$500 were made to Greta's account, however, she withdrew \$250 from that account to use for qualified education expenses. Using the steps shown on the previous page under <u>Additional Tax on Excess Contributions</u>, Greta figures the excess contribution in her account at the end of 2009 as follows.

- (1) \$500 excess contributions made in 2009
- + (2) \$300 excess contributions in ESA at end of 2008
- (2a) \$250 distribution during 2009

\$550 excess at end of 2009

 $\times$  6% = \$33

If Greta limits 2010 contributions to \$1,450 (\$2,000 maximum allowed – \$550 excess contributions from 2009), she will not owe any additional tax in 2010 for excess contributions.

Figuring and reporting the additional tax. You figure this excise tax in Part V of Form 5329, Additional Taxes on Qualified Plans (Including IRAs) and Other Tax-Favored Accounts. Report the additional tax on Form 1040, line 58 (or Form 1040NR, line 54).

#### **Rollovers and Other Transfers**

Assets can be rolled over from one Coverdell ESA to another or the designated beneficiary can be changed. The beneficiary's interest can be transferred to a spouse or former spouse because of divorce.

#### Rollovers

Any amount distributed from a Coverdell ESA is not taxable if it is rolled over to another Coverdell ESA for the benefit of the same beneficiary or a member of the beneficiary's family (including the beneficiary's spouse) who is under age 30. This age limitation does not apply if the new beneficiary is a special needs beneficiary.

An amount is rolled over if it is paid to another Coverdell ESA within 60 days after the date of the distribution.

Do not report qualifying rollovers (those that meet the above criteria) anywhere on Form 1040 or 1040NR. These are not taxable distributions.

**Members of the beneficiary's family.** For these purposes, the beneficiary's family includes the beneficiary's spouse and the following other relatives of the beneficiary.

- Son, daughter, stepchild, foster child, adopted child, or a descendant of any of them.
- 2. Brother, sister, stepbrother, or stepsister.
- 3. Father or mother or ancestor of either.
- 4. Stepfather or stepmother.
- 5. Son or daughter of a brother or sister.
- 6. Brother or sister of father or mother.
- 7. Son-in-law, daughter-in-law, father-in-law, mother-in-law, brother-in-law, or sister-in-law.
- 8. The spouse of any individual listed above.
- 9. First cousin.

**Example.** When Aaron graduated from college last year he had \$5,000 left in his Coverdell ESA. He wanted to give this money to his younger sister, who was still in high school. In order to avoid paying tax on the distribution of the amount remaining in his account, Aaron contributed the same amount to his sister's Coverdell ESA within 60 days of the distribution.



Only one rollover per Coverdell ESA is allowed during the 12-month period ending on the date of the payment or distribution.

**Military death gratuity.** If you received a military death gratuity or a payment from Servicemember's Group Life Insurance (SGLI) after October 6, 2001, you may roll over all or part of the amount received to one or more Coverdell ESAs for the benefit of members of the beneficiary's family (see *Rollovers*, earlier). Such payments are made to an eligible survivor upon the death of a member of the armed forces.

This rollover contribution is subject to the contribution limits discussed earlier under <u>Contribution Limits</u>. The amount you roll over cannot exceed the total survivor benefits you received, reduced by contributions from these benefits to a Roth IRA or other Coverdell ESAs.

The contribution to a Coverdell ESA from survivor benefits received after June 16, 2008, cannot be made later than 1 year after the date on which you receive the gratuity or SGLI payment. If you received survivor benefits before June 17, 2008, with respect to a death from injury occurring after October 6, 2001, you could have contributed to a Coverdell ESA no later than June 17, 2009.

The amount contributed from the survivor benefits is treated as part of your basis (cost) in the Coverdell ESA, and will not be taxed when distributed. See <u>Distributions</u> on this page.



The limit of one rollover per Coverdell ESA during a 12-month period does not apply to a military death gratuity or SGLI payment.

#### **Changing the Designated Beneficiary**

The designated beneficiary can be changed to a member of the beneficiary's family (defined earlier). There are no tax consequences if, at the time of the change, the new beneficiary is under age 30 or a special needs beneficiary.

**Example.** Assume the same situation as in the last example. Instead of closing his Coverdell ESA and paying the distribution into his sister's Coverdell ESA, Aaron could have instructed the trustee of his account to simply change the name of the beneficiary on his account to that of his sister.

#### **Transfer Because of Divorce**

If a spouse or former spouse receives a Coverdell ESA under a divorce or separation instrument, it is not a taxable transfer. After the transfer, the spouse or former spouse treats the Coverdell ESA as his or her own.

**Example.** In their divorce settlement, Peg received her ex-husband's Coverdell ESA. In this process, the account was transferred into her name. Peg now treats the funds in this Coverdell ESA as if she were the original owner.

#### **Distributions**

The designated beneficiary of a Coverdell ESA can take a distribution at any time. Whether the distributions are tax free depends, in part, on whether the distributions are equal to or less than the amount of <u>adjusted qualified education expenses</u> (defined later on this page) that the beneficiary has in the same tax year.

See Table 8-3 for highlights.

### Table 8-3. Coverdell ESA Distributions at a Glance

Do not rely on this table alone. It provides only general highlights. See the text for definitions of terms in bold type and for more complete explanations.

Question	Answer
Is a distribution from a Coverdell ESA to pay for a designated beneficiary's qualified education expenses tax free?	Generally, yes, to the extent the amount of the distribution is not more than the designated beneficiary's adjusted qualified education expenses.
After the designated beneficiary completes his or her education at an eligible educational institution, can amounts remaining in the Coverdell ESA be distributed?	Yes. Amounts <i>must</i> be distributed when the designated beneficiary reaches age 30, unless he or she is a special needs beneficiary. Also, certain transfers to members of the beneficiary's family are permitted.
Does the designated beneficiary need to be enrolled for a minimum number of courses to take a tax-free distribution?	No.

**Adjusted qualified education expenses.** To determine if total distributions for the year are more than the amount of qualified education expenses, reduce total qualified education expenses by any tax-free educational assistance. Tax-free educational assistance includes:

- The tax-free part of scholarships and fellowships (see chapter 1),
- Veterans' educational assistance (see <u>chapter 1</u>),
- Pell grants (see <u>chapter 1</u>),
- Employer-provided educational assistance (see chapter 12), and
- Any other nontaxable (tax-free) payments (other than gifts or inheritances) received as educational assistance.

The amount you get by subtracting tax-free educational assistance from your total qualified education expenses is your adjusted qualified education expenses.

#### **Tax-Free Distributions**

Generally, distributions are tax free if they are not more than the beneficiary's adjusted qualified education expenses for the year. Do not report tax-free distributions (including qualifying rollovers) on your tax return.

#### **Taxable Distributions**

A portion of the distributions is generally taxable to the beneficiary if the distributions are more than the beneficiary's adjusted qualified education expenses for the year.

**Excess distribution.** This is the part of the total distribution that is more than the beneficiary's adjusted qualified education expenses for the year.

Earnings and basis. You will receive a Form 1099-Q for each of the Coverdell ESAs from which money was distributed in 2009. The amount of your gross distribution will be shown in box 1. For 2009, instead of dividing the gross distribution between your earnings (box 2) and your basis (already-taxed amount) (box 3), the payer or trustee may report the fair market value (account balance) of the Coverdell ESA as of December 31, 2009. This will be shown in the blank box below boxes 5 and 6.

# Figuring the Taxable Portion of a Distribution

The taxable portion is the amount of the excess distribution that represents earnings that have accumulated tax free in the account. Figure the taxable portion for 2009 as shown in the following steps.

- Multiply the total amount distributed by a fraction.
  The numerator is the basis (contributions not previously distributed) at the end of 2008 plus total contributions for 2009 and the denominator is the value (balance) of the account at the end of 2009 plus the amount distributed during 2009.
- Subtract the amount figured in (1) from the total amount distributed during 2009. The result is the amount of earnings included in the distribution(s).
- 3. Multiply the amount of earnings figured in (2) by a fraction. The numerator is the adjusted qualified education expenses paid during 2009 and the denominator is the total amount distributed during 2009.
- 4. Subtract the amount figured in (3) from the amount figured in (2). The result is the amount the beneficiary must include in income.

The taxable amount must be reported on Form 1040 or Form 1040NR, line 21.

*Example.* You received an \$850 distribution from your Coverdell ESA, to which \$1,500 had been contributed before 2009. There were no contributions in 2009. This is your first distribution from the account, so your basis in the account on December 31, 2008, was \$1,500. The value (balance) of your account on December 31, 2009, was \$950. You had \$700 of adjusted qualified education expenses (AQEE) for the year. Using the steps above, figure the taxable portion of your distribution as follows.

- 1.  $\$850 \text{ (distribution)} \times \frac{\$1,500 \text{ basis} + \$0 \text{ contributions}}{\$950 \text{ value} + \$850 \text{ distribution}}$ 
  - = \$708 (basis portion of distribution)
- 2. \$850 (distribution) \$708 (basis portion of distribution)
  - = \$142 (earnings included in distribution)
- 3. \$142 (earnings)  $\times \frac{$700 \text{ AQEE}}{$850 \text{ distribution}}$ 
  - = \$117 (tax-free earnings)
- 4. \$142 (earnings) \$117 (tax-free earnings) = \$25 (taxable earnings)

You must include \$25 in income as distributed earnings not used for qualified education expenses. Report this amount on Form 1040, line 21, listing the type and amount of income on the dotted line.

Worksheet 8-3, at the end of this chapter, can help you figure your adjusted qualified education expenses, how much of your distribution must be included in income, and the remaining basis in your Coverdell ESA(s).

# Coordination With American Opportunity, Hope, and Lifetime Learning Credits

The American opportunity, Hope, or lifetime learning credit can be claimed in the same year the beneficiary takes a tax-free distribution from a Coverdell ESA, as long as the same expenses are not used for both benefits. This means the beneficiary must reduce qualified higher education expenses by tax-free educational assistance, and then further reduce them by any expenses taken into account in determining an American opportunity, Hope, or lifetime learning credit.

**Example.** Derek Green had \$5,800 of qualified higher education expenses for 2009, his first year in college. He paid his college expenses from the following sources.

Partial tuition scholarship (tax free)	\$1,500
Coverdell ESA distribution	1,000
Gift from parents	2,100
Earnings from part-time job	1,200

Of his \$5,800 of qualified higher education expenses, \$4,000 was tuition and related expenses that also qualified for an American opportunity credit. Derek's parents claimed a \$2,500 American opportunity credit (based on \$4,000 expenses) on their tax return.

Before Derek can determine the taxable portion of his Coverdell ESA distribution, he must reduce his total qualified higher education expenses.

Total qualified higher education expenses	\$5,800
Minus: Tax-free educational assistance	-1,500
Minus: Expenses taken into account in	
figuring American opportunity credit	<u>-4,000</u>
Equals: Adjusted qualified higher education	
expenses (AQHEE)	\$ 300

Since the adjusted qualified higher education expenses (\$300) are less than the Coverdell ESA distribution (\$1,000), part of the distribution will be taxable. The balance in Derek's account was \$1,800 on December 31, 2009. Prior to 2009, \$2,100 had been contributed to this account. Contributions for 2009 totaled \$400. Using the four steps outlined earlier, Derek figures the taxable portion of his distribution as shown below.

- 1. \$1,000 (distribution)  $\times$   $\frac{\$2,100 \text{ basis} + \$400 \text{ contributions}}{\$1,800 \text{ value} + \$1,000 \text{ distribution}}$ 
  - = \$893 (basis portion of distribution)
- \$1,000 (distribution) \$893 (basis portion of distribution)\$107 (earnings included in distribution)
- 3. \$107 (earnings)  $\times \frac{\$300 \text{ AQHEE}}{\$1,000 \text{ distribution}}$ 
  - = \$32 (tax-free earnings)
- 4. \$107 (earnings) \$32 (tax-free earnings) = \$75 (taxable earnings)

Derek must include \$75 in income (Form 1040, line 21). This is the amount of distributed earnings not used for adjusted qualified higher education expenses.

# Coordination With Qualified Tuition Program (QTP) Distributions

If a designated beneficiary receives distributions from both a Coverdell ESA and a QTP in the same year, and the total distribution is more than the beneficiary's adjusted qualified higher education expenses, those expenses must be allocated between the distribution from the Coverdell ESA and the distribution from the QTP before figuring how much of each distribution is taxable. The following two examples illustrate possible allocations.

**Example 1.** In 2009, Beatrice graduated from high school and began her first semester of college. That year, she had \$1,000 of qualified elementary and secondary education expenses (QESEE) for high school and \$3,000 of qualified higher education expenses (QHEE) for college. To pay these expenses, Beatrice withdrew \$800 from her Coverdell ESA and \$4,200 from her QTP. No one claimed Beatrice as a dependent, nor was she eligible for an education credit. She did not receive any tax-free educational assistance in 2009. Beatrice must allocate her total qualified education expenses between the two distributions.

- Beatrice knows that tax-free treatment will be available if she applies her \$800 Coverdell ESA distribution toward her \$1,000 of qualified education expenses for high school. The qualified expenses are greater than the distribution, making the \$800 Coverdell ESA distribution tax free.
- 2. Next, Beatrice matches her \$4,200 QTP distribution to her \$3,000 of QHEE, and finds she has an excess QTP distribution of \$1,200 (\$4,200 QTP \$3,000 QHEE). She cannot use the extra \$200 of high school expenses (from (1) above) against the QTP distribution because those expenses do not qualify a QTP for tax-free treatment.
- Finally, Beatrice figures the taxable and tax-free portions of her QTP distribution based on her \$3,000 of QHEE. (See Figuring the Taxable Portion of a Distribution in chapter 9 for more information.)

**Example 2.** Assume the same facts as in <u>Example 1</u>, except that Beatrice withdrew \$1,800 from her Coverdell ESA and \$3,200 from her QTP. In this case, she allocates her qualified education expenses as follows.

- Using the same reasoning as in Example 1, Beatrice matches \$1,000 of her Coverdell ESA distribution to her \$1,000 of QESEE—she has \$800 of her distribution remaining.
- Because higher education expenses can also qualify a Coverdell ESA distribution for tax-free treatment, Beatrice allocates her \$3,000 of QHEE between the remaining \$800 Coverdell ESA and the \$3,200 QTP distributions (\$4,000 total).

$$\$3,000$$
  $\times$   $\frac{\$800 \text{ ESA distribution}}{\$4,000 \text{ total distribution}} = \frac{\$600}{\text{QHEE (ESA)}}$ 

$$\$3,000$$
  $\times$   $\frac{\$3,200 \text{ QTP distribution}}{\$4,000 \text{ total distribution}} = \frac{\$2,400}{\text{QHEE (QTP)}}$ 

3. Beatrice then figures the taxable part of her:

- a. Coverdell ESA distribution based on qualified education expenses of \$1,600 (\$1,000 QESEE + \$600 QHEE). See Figuring the Taxable Portion of a Distribution, earlier in this chapter.
- b. QTP distribution based on her \$2,400 of QHEE (see *Figuring the Taxable Portion of a Distribution* in chapter 9).



The above examples show two types of allocation between distributions from a Coverdell ESA and a QTP. However, you do not have to allocate your

expenses in the same way. You can use any reasonable method.

#### Losses on Coverdell ESA Investments

If you have a loss on your investment in a Coverdell ESA, you may be able to deduct the loss on your income tax return. You can deduct the loss only when all amounts from that account have been distributed and the total distributions are less than your unrecovered basis. Your basis is the total amount of contributions to that Coverdell ESA. You claim the loss as a miscellaneous itemized deduction on Schedule A (Form 1040), line 23 (Schedule A (Form 1040NR), line 11), subject to the 2%-of-adjusted-gross-income limit.

If you have distributions from more than one Coverdell ESA account during a year, you must combine the information (amount of distribution, basis, etc.) from all such accounts in order to determine your taxable earnings for the year. By doing this, the loss from one ESA account reduces the distributed earnings (if any) from any other ESA account. For examples of the calculation, see *Losses on QTP Investments* in chapter 9 under *Figuring the Taxable Portion of a Distribution*.

#### **Additional Tax on Taxable Distributions**

Generally, if you receive a taxable distribution, you also must pay a 10% additional tax on the amount included in income.

**Exceptions.** The 10% additional tax does not apply to distributions:

- Paid to a beneficiary (or to the estate of the designated beneficiary) on or after the death of the designated beneficiary.
- 2. Made because the designated beneficiary is disabled. A person is considered to be disabled if he or she shows proof that he or she cannot do any substantial gainful activity because of his or her physical or mental condition. A physician must determine that his or her condition can be expected to result in death or to be of long-continued and indefinite duration.
- Included in income because the designated beneficiary received:
  - a. A tax-free scholarship or fellowship (see chapter 1),
  - b. Veterans' educational assistance (see chapter 1),
  - c. Employer-provided educational assistance (see <u>chapter 12</u>), or

- d. Any other nontaxable (tax-free) payments (other than gifts or inheritances) received as educational assistance.
- 4. Made on account of the attendance of the designated beneficiary at a U.S. military academy (such as the USMA at West Point). This exception applies only to the extent that the amount of the distribution does not exceed the costs of advanced education (as defined in section 2005(d)(3) of title 10 of the U.S. Code) attributable to such attendance.
- Included in income only because the qualified education expenses were taken into account in determining the American opportunity, Hope, or lifetime learning credit (see Coordination With American Opportunity, Hope, and Lifetime Learning Credits, earlier).
- Made before June 1, 2010, of an excess 2009 contribution (and any earnings on it). The distributed earnings must be included in gross income for the year in which the excess contribution was made.

Exception (3) applies only to the extent the distribution is not more than the scholarship, allowance, or payment.

**Figuring the additional tax.** Use Part II of Form 5329, Additional Taxes on Qualified Plans (Including IRAs) and Other Tax-Favored Accounts, to figure any additional tax. Report the amount on Form 1040, line 58, or Form 1040NR, line 54.

#### When Assets Must Be Distributed

Any assets remaining in a Coverdell ESA must be distributed when either one of the following two events occurs.

- The designated beneficiary reaches age 30. In this
  case, the remaining assets must be distributed within
  30 days after the beneficiary reaches age 30. However, this rule does not apply if the beneficiary is a
  special needs beneficiary.
- The designated beneficiary dies before reaching age 30. In this case, the remaining assets must generally be distributed within 30 days after the date of death.

#### **Exception for Transfer to Surviving Spouse or Family Member**

If a Coverdell ESA is transferred to a surviving spouse or other family member as the result of the death of the designated beneficiary, the Coverdell ESA retains its status. ("Family member" was defined earlier under <u>Rollovers</u>.) This means the spouse or other family member can treat the Coverdell ESA as his or her own and does not need to withdraw the assets until he or she reaches age 30. This age limitation does not apply if the new beneficiary is a special needs beneficiary. There are no tax consequences as a result of the transfer.

#### **How To Figure the Taxable Earnings**

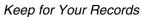
When a total distribution is made because the designated beneficiary either reached age 30 or died, the earnings that accumulated tax free in the account must be included in taxable income. You determine these earnings as shown in the following two steps.

- Multiply the amount distributed by a fraction. The numerator is the basis (contributions not previously distributed) at the end of 2008 plus total contributions for 2009 and the denominator is the balance in the account at the end of 2009 plus the amount distributed during 2009.
- 2. Subtract the amount figured in (1) from the total amount distributed during 2009. The result is the amount of earnings included in the distribution.

For an example, see steps (1) and (2) of the *Example* under *Figuring the Taxable Portion of a Distribution*, earlier.

The beneficiary or other person receiving the distribution must report this amount on Form 1040, line 21, or Form 1040NR, line 21, listing the type and amount of income on the dotted line.

#### Worksheet 8-3. Coverdell ESA—Taxable Distributions and Basis



	13/
,	

How to complete this worksheet.			
<ul> <li>Complete Part I, lines A through H, on only one worksheet.</li> <li>Complete a separate Part II, lines 1 through 15, for each of your Coverdell ESAs.</li> <li>Complete Part III, the Summary (line 16), on only one worksheet.</li> </ul>			
Part	I. Qualified Education Expenses (Complete for total expenses)		
A.	Enter your total qualified education expenses for 2009	<b>A</b>	
B.	Enter those qualified education expenses paid for with tax-free educational assistance (for example, tax-free scholarships, veterans' educational benefits, Pell grants, employer-provided educational assistance)		
C.	Enter those qualified <b>higher</b> education expenses deducted on Schedule C or C-EZ (Form 1040), Schedule F (Form 1040), or as a miscellaneous itemized deduction on Schedule A (Form 1040 or 1040NR)  C		
	Enter those qualified <b>higher</b> education expenses on which an American opportunity, Hope, or lifetime learning credit was based <b>D.</b>		
E.	Add lines B, C, and D	E	
F.	Subtract line E from line A. This is your adjusted qualified education expense for 2009	F	
G.	Enter your total distributions from <b>all</b> Coverdell ESAs during 2009. Do not include rollovers or the return of excess contributions (see instructions)	G	
Н.	Divide line F by line G. Enter the result as a decimal (rounded to at least 3 places). If the result is 1.000 or more, enter 1.000	н	
Part	II. Taxable Distributions and Basis (Complete separately for each account)		
1.	Enter the amount contributed to <b>this</b> Coverdell ESA for 2009, including contributions made for 2009 from January 1, 2010, through April 15, 2010. Do <b>not</b> include rollovers or the return of excess contributions	1	
2.	Enter your basis in <b>this</b> Coverdell ESA as of December 31, 2008 (see instructions)	2.	
	Add lines 1 and 2	3.	
	Enter the total distributions from <b>this</b> Coverdell ESA during 2009. Do <b>not</b> include rollovers or the return of excess contributions (see instructions)	4.	
5.	Multiply line 4 by line H. This is the amount of adjusted qualified education expense attributable to this Coverdell ESA		
6.	Subtract line 5 from line 4		
7.	Enter the total value of <b>this</b> Coverdell ESA as of December 31, 2009, plus any outstanding rollovers (see instructions)		
8.	Add lines 4 and 7		
9.	Divide line 3 by line 8. Enter the result as a decimal (rounded to at least 3 places). If the result is 1.000 or more, enter 1.000		
10.	Multiply line 4 by line 9. This is the amount of basis allocated to your distributions, and is tax free	10.	
	Note. If line 6 is zero, skip lines 11 through 13, enter -0- on line 14, and go to line 15.		
11.	Subtract line 10 from line 4	11	
12.	Divide line 5 by line 4. Enter the result as a decimal (rounded to at least 3 places). If the result is 1.000 or more, enter 1.000		
13.	Multiply line 12. This is the amount of qualified education expenses allocated to your distributions, and is tax free	13	
14.	Subtract line 13 from line 11. This is the portion of the distributions from this  Coverdell ESA in 2009 that you must include in income	14.	
15.	Subtract line 10 from line 3. This is your basis in this Coverdell ESA as of December 31, 2009	15.	
Part	III. Summary (Complete only once)		
16.	Taxable amount. Add together all amounts on line 14 for all your Coverdell ESAs. Enter here and include on Form 1040, line 21, or Form 1040NR, line 21, listing the type and amount of income on the dotted line	16	

#### Worksheet 8-3 Instructions. Coverdell ESA—Taxable Distributions and Basis

- **Line G.** Enter the total distributions received from **all** Coverdell ESAs during 2009. Do not include amounts rolled over to another ESA within 60 days (only one rollover is allowed during any 12-month period). Also, do not include excess contributions that were distributed with the related earnings (or less any loss) before the first day of the sixth month of the tax year following the year for which the contributions were made.
- Line 2. Your basis (amount already taxed) in this Coverdell ESA as of December 31, 2008, is the total of:
  - All contributions to this Coverdell ESA before 2009
  - Minus the tax-free portion of any distributions from this Coverdell ESA before 2009.

If your last distribution from this Coverdell ESA was before 2009, you must start with the basis in your account as of the end of the last year in which you took a distribution. For years before 2002, you can find that amount on the last line of the worksheet in the Instructions for Form 8606, Nondeductible IRAs, that you completed for that year. For years after 2001, you can find that amount by using the ending basis from the worksheet in Publication 970 for that year. You can determine your basis in this Coverdell ESA as of December 31, 2008, by adding to the basis as of the end of that year any contributions made to that account after the year of the distribution and before 2009.

**Line 4.** Enter the total distributions received from **this** Coverdell ESA in 2009. Do not include amounts rolled over to another Coverdell ESA within 60 days (only one rollover is allowed during any 12-month period).

Also, do not include excess contributions that were distributed with the related earnings (or less any loss) before the first day of the sixth month of the tax year following the year of the contributions.

**Line 7.** Enter the total value of **this** Coverdell ESA as of December 31, 2009, plus any outstanding rollovers contributed to the account after 2008, but before the end of the 60-day rollover period. A statement should be sent to you by February 1, 2010, for this Coverdell ESA showing the value on December 31, 2009.

A **rollover** is a tax-free withdrawal from one Coverdell ESA that is contributed to another Coverdell ESA. An **outstanding rollover** is any amount withdrawn within 60 days before the end of 2009 (November 2 through December 31) that was rolled over after December 31, 2009, but within the 60-day rollover period.

#### 9.

# Qualified Tuition Program (QTP)

#### What's New

**Qualified education expenses.** For 2009 and 2010, qualified education expenses include expenses paid or incurred for the purchase of computer technology, equipment, and Internet access to be used by the beneficiary and his or her family while enrolled at an eligible educational institution.

#### Introduction

Qualified tuition programs (QTPs) are also called "529 plans."

States may establish and maintain programs that allow you to either prepay or contribute to an account for paying a student's qualified education expenses at a postsecondary institution. Eligible educational institutions may establish and maintain programs that allow you to prepay a student's qualified education expenses. If you prepay tuition, the student (designated beneficiary) will be entitled to a waiver or a payment of qualified education expenses. You cannot deduct either payments or contributions to a QTP. For information on a specific QTP, you will need to contact the state agency or eligible educational institution that established and maintains it.

What is the tax benefit of a QTP. No tax is due on a distribution from a QTP unless the amount distributed is greater than the beneficiary's adjusted qualified education expenses. See *Are Distributions Taxable* on the next page for more information.



Even if a QTP is used to finance a student's education, the student or the student's parents still may be eligible to claim the American oppor-

tunity credit, Hope credit, or the lifetime learning credit. See Coordination With American Opportunity, Hope, and Lifetime Learning Credits, later.

# What Is a Qualified Tuition Program

A qualified tuition program is a program set up to allow you to either prepay, or contribute to an account established for paying, a student's qualified education expenses at an eligible educational institution. QTPs can be established and maintained by states (or agencies or instrumentalities of a state) and eligible educational institutions. The program must meet certain requirements. Your state government or the eligible educational institution in which you are interested can tell you whether or not they participate in a QTP.

**Qualified education expenses.** These are expenses related to enrollment or attendance at an <u>eligible educational institution</u> (defined on this page). As shown in the following

list, to be qualified, some of the expenses must be required by the institution and some must be incurred by students who are enrolled at least half-time (defined below).

- The following expenses must be required for enrollment or attendance of a <u>designated beneficiary</u> (defined below) at an eligible <u>educational institution</u>.
  - a. Tuition and fees.
  - b. Books, supplies, and equipment.
- The purchase of computer technology, equipment, or Internet access and related services if it is to be used by the beneficiary and the beneficiary's family during any of the years the beneficiary is enrolled at an eligible educational institution. (This does not include expenses for computer software for sports, games, or hobbies unless the software is predominantly educational in nature.)
- Expenses for special needs services needed by a special needs beneficiary must be incurred in connection with enrollment or attendance at an eligible educational institution.
- 4. Expenses for room and board must be incurred by students who are enrolled at least half-time. The expense for room and board qualifies only to the extent that it is not more than the greater of the following two amounts.
  - a. The allowance for room and board, as determined by the eligible educational institution, that was included in the cost of attendance (for federal financial aid purposes) for a particular academic period and living arrangement of the student.
  - The actual amount charged if the student is residing in housing owned or operated by the eligible educational institution.

You will need to contact the eligible educational institution for qualified room and board costs.

**Designated beneficiary.** The designated beneficiary is generally the student (or future student) for whom the QTP is intended to provide benefits. The designated beneficiary can be changed after participation in the QTP begins. If a state or local government or certain tax-exempt organizations purchase an interest in a QTP as part of a scholarship program, the designated beneficiary is the person who receives the interest as a scholarship.

**Half-time student.** A student is enrolled "at least half-time" if he or she is enrolled for at least half the full-time academic workload for the course of study the student is pursuing, as determined under the standards of the school where the student is enrolled.

**Eligible educational institution.** For purposes of a QTP, this is any college, university, vocational school, or other postsecondary educational institution eligible to participate in a student aid program administered by the U.S. Department of Education. It includes virtually all accredited public, nonprofit, and proprietary (privately owned profit-making) postsecondary institutions. The educational institution should be able to tell you if it is an eligible educational institution.

Certain educational institutions located outside the United States also participate in the U.S. Department of Education's Federal Student Aid (FSA) programs.

#### **How Much Can You Contribute**

Contributions to a QTP on behalf of any beneficiary cannot be more than the amount necessary to provide for the qualified education expenses of the beneficiary. There are no income restrictions on the individual contributors.

You can contribute to both a QTP and a Coverdell ESA in the same year for the same designated beneficiary.

#### **Are Distributions Taxable**

The part of a distribution representing the amount paid or contributed to a QTP does not have to be included in income. This is a return of the investment in the plan.

The designated beneficiary generally does not have to include in income any earnings distributed from a QTP if the total distribution is less than or equal to adjusted qualified education expenses (defined under Figuring the Taxable Portion of a Distribution, below).

**Earnings and return of investment.** You will receive a Form 1099-Q, Payments From Qualified Education Programs (Under Sections 529 and 530), from each of the programs from which you received a QTP distribution in 2009. The amount of your gross distribution (box 1) shown on each form will be divided between your earnings (box 2) and your basis, or return of investment (box 3). Form 1099-Q should be sent to you by February 1, 2010.

#### Figuring the Taxable Portion of a Distribution

To determine if total distributions for the year are more or less than the amount of qualified education expenses, you must compare the total of all QTP distributions for the tax year to the adjusted qualified education expenses.

Adjusted qualified education expenses. This amount is the total qualified education expenses reduced by any tax-free educational assistance. Tax-free educational assistance includes:

- The tax-free part of scholarships and fellowships (see chapter 1),
- Veterans' educational assistance (see chapter 1),
- Pell grants (see chapter 1),
- Employer-provided educational assistance (see chapter 12), and
- Any other nontaxable (tax-free) payments (other than gifts or inheritances) received as educational assistance.

Taxable earnings. Use the following steps to figure the taxable part.

- 1. Multiply the total distributed earnings shown in box 2 of Form 1099-Q by a fraction. The numerator is the adjusted qualified education expenses paid during the year and the denominator is the total amount distributed during the year.
- 2. Subtract the amount figured in (1) from the total distributed earnings. The result is the amount the beneficiary must include in income. Report it on Form 1040 or Form 1040NR, line 21.

**Example 1.** In 2003, Sara Clarke's parents opened a savings account for her with a QTP maintained by their state government. Over the years they contributed \$18,000 to the account. The total balance in the account was \$27,000 on the date the distribution was made. In the summer of 2009, Sara enrolled in college and had \$8,300 of qualified education expenses for the rest of the year. She paid her college expenses from the following sources.

Gift from parents	\$1,600
Partial tuition scholarship (tax-free)	3,100
QTP distribution	5.300

Before Sara can determine the taxable part of her QTP distribution, she must reduce her total qualified education expenses by any tax-free educational assistance.

Total qualified education expenses	\$8,300
Minus: Tax-free educational assistance	-3,100
Equals: Adjusted qualified	· <u></u>
education expenses (AQEE)	\$5,200

Since the remaining expenses (\$5,200) are less than the QTP distribution, part of the earnings will be taxable.

Sara's Form 1099-Q shows that \$950 of the QTP distribution is earnings. Sara figures the taxable part of the distributed earnings as follows.

- \$5,200 AQEE 1. \$950 (earnings) \$5,300 distribution = \$932 (tax-free earnings)
- 2. \$950 (earnings) \$932 (tax-free earnings) = \$18 (taxable earnings)

Sara must include \$18 in income (Form 1040, line 21) as distributed QTP earnings not used for adjusted qualified education expenses.

#### **Coordination With American Opportunity,** Hope, and Lifetime Learning Credits

An American opportunity, Hope, or lifetime learning credit (education credit) can be claimed in the same year the beneficiary takes a tax-free distribution from a QTP, as long as the same expenses are not used for both benefits. This means that after the beneficiary reduces qualified education expenses by tax-free educational assistance, he or she must further reduce them by the expenses taken into account in determining the credit.

Example 2. Assume the same facts as in Example 1, except that Sara's parents claimed an American opportunity credit of \$2,500 (based on \$4,000 expenses).

\$8,300
-3,100
<u>-4,000</u>
\$1,200

The taxable part of the distribution is figured as follows.

- \$1,200 AQEE 1. \$950 (earnings) \$5,300 distribution
  - = \$215 (tax-free earnings)
- 2. \$950 (earnings) \$215 (tax-free earnings)
  - = \$735 (taxable earnings)

Sara must include \$735 in income (Form 1040, line 21). This represents distributed earnings not used for adjusted qualified education expenses.

### Coordination With Coverdell ESA Distributions

If a designated beneficiary receives distributions from both a QTP and a Coverdell ESA in the same year, and the total of these distributions is more than the beneficiary's adjusted qualified higher education expenses, the expenses must be allocated between the distributions. For purposes of this allocation, disregard any qualified elementary and secondary education expenses.

**Example 3.** Assume the same facts as in <u>Example 2</u>, except that instead of receiving a \$5,300 distribution from her QTP, Sara received \$4,600 from that account and \$700 from her Coverdell ESA. In this case, Sara must allocate her \$1,200 of adjusted qualified higher education expenses (AQHEE) between the two distributions.

Sara then figures the taxable portion of her Coverdell ESA distribution based on qualified higher education expenses of \$158, and the taxable portion of her QTP distribution based on the other \$1,042.

**Note.** If you are required to allocate your expenses between Coverdell ESA and QTP distributions, and you have adjusted qualified elementary and secondary education expenses, see the examples in <a href="mailto:chapter8">chapter 8</a> under Coordination With Qualified Tuition Program (QTP) Distributions.

#### Coordination With Tuition and Fees Deduction

A tuition and fees deduction can be claimed in the same year the beneficiary takes a tax-free distribution from a QTP, as long as the same expenses are not used for both benefits. This means that after the beneficiary reduces qualified education expenses by tax-free educational assistance, he or she must further reduce them by the expenses taken into account in determining the deduction.

**Example 4.** In 2004, Devin Smith's parents opened a savings account for him with a QTP maintained by their state government. Over the years they contributed \$30,000 to the account. The total balance in the account was \$35,000 on the date the distribution was made. In the summer of 2009, Devin enrolled in college and had \$6,000 of qualified education expenses (\$2,000 room and board and \$4,000 tuition and fees) for the rest of the year. He paid his college expenses from a \$6,000 QTP distribution, \$1,000 of which is earnings.

The Smiths claim a \$4,000 tuition and fees deduction based on the \$4,000 tuition expense, and used the \$2,000 room and board expenses to reduce the taxable amount of distributed earnings from the QTP.

Total qualified education expenses \$6,000

Minus: Expenses taken into account in figuring tuition and fees deduction

Equals: Adjusted qualified education expenses (AQEE) \$2,000

They have taxable earnings of \$667. This is figured as follows.

- 1.  $$1,000 \text{ (earnings)} \times \frac{$2,000 \text{ AQEE}}{$6,000 \text{ distribution}}$ = \$333 (tax-free earnings)
- 2. \$1,000 (earnings) \$333 (tax-free earnings)= \$667 (taxable earnings)

#### **Losses on QTP Investments**

If you have a loss on your investment in a QTP account, you may be able to take the loss on your income tax return. You can take the loss only when all amounts from that account have been distributed and the total distributions are less than your unrecovered basis. Your basis is the total amount of contributions to that QTP account. You claim the loss as a miscellaneous itemized deduction on Schedule A (Form 1040), line 23 (Schedule A (Form 1040NR), line 11), subject to the 2%-of-adjusted-gross-income limit.

If you have distributions from more than one QTP account during a year, you must combine the information (amount of distribution, basis, etc.) from all such accounts in order to determine your taxable earnings for the year. By doing this, the loss from one QTP account reduces the distributed earnings (if any) from any other QTP accounts.

**Example 1.** In 2009, Taylor received a final distribution of \$1,000 from QTP #1. His unrecovered basis in that account before the distribution was \$3,000. If Taylor itemizes his deductions, he can claim the \$2,000 loss on Schedule A.

**Example 2.** Assume the same facts as in *Example 1*, except that Taylor also had a distribution of \$9,000 from QTP #2, giving him total distributions for 2009 of \$10,000. His total basis in these distributions was \$4,500 (\$3,000 for QTP #1 and \$1,500 for QTP #2). Taylor's adjusted qualified education expenses for 2009 totaled \$6,000. In order to figure his taxable earnings, Taylor combines the two accounts and determines his taxable earnings as follows.

- \$10,000 (total distribution) \$4,500 (basis portion of distribution)
   = \$5,500 (earnings included in distribution)
- 2. \$5,500 (earnings) x \$\frac{\$6,000 \text{ AQEE}}{\$10,000 \text{ distribution}}\$ = \$3,300 (tax-free earnings)
- 3. \$5,500 (earnings) \$3,300 (tax-free earnings)
  - = \$2,200 (taxable earnings)

Taylor must include \$2,200 in income on Form 1040, line 21. Because Taylor's accounts must be combined, he cannot deduct his \$2,000 loss (QTP #1) on Schedule A. Instead, the \$2,000 loss reduces the total earnings that were distributed, thereby reducing his taxable earnings.

#### Additional Tax on Taxable Distributions

Generally, if you receive a taxable distribution, you also must pay a 10% additional tax on the amount included in income.

**Exceptions.** The 10% additional tax does not apply to distributions:

- 1. Paid to a beneficiary (or to the estate of the designated beneficiary) on or after the death of the designated beneficiary.
- 2. Made because the designated beneficiary is disabled. A person is considered to be disabled if he or she shows proof that he or she cannot do any substantial gainful activity because of his or her physical or mental condition. A physician must determine that his or her condition can be expected to result in death or to be of long-continued and indefinite dura-
- 3. Included in income because the designated beneficiary received:
  - a. A tax-free scholarship or fellowship (see chapter 1),
  - b. Veterans' educational assistance (see chapter 1),
  - c. Employer-provided educational assistance (see chapter 12), or
  - d. Any other nontaxable (tax-free) payments (other than gifts or inheritances) received as educational assistance.
- 4. Made on account of the attendance of the designated beneficiary at a U.S. military academy (such as the USNA at Annapolis). This exception applies only to the extent that the amount of the distribution does not exceed the costs of advanced education (as defined in section 2005(d)(3) of title 10 of the U.S. Code) attributable to such attendance.
- 5. Included in income only because the qualified education expenses were taken into account in determining the American opportunity, Hope, or lifetime learning credit (see Coordination With American Opportunity, Hope, and Lifetime Learning Credits, earlier.

Exception (3) applies only to the extent the distribution is not more than the scholarship, allowance, or payment.

Figuring the additional tax. Use Part II of Form 5329, Additional Taxes on Qualified Plans (Including IRAs) and Other Tax-Favored Accounts, to figure any additional tax. Report the amount on Form 1040, line 58, or Form 1040NR, line 54.

#### **Rollovers and Other Transfers**

Assets can be rolled over or transferred from one QTP to another. In addition, the designated beneficiary can be changed without transferring accounts.

#### Rollovers

Any amount distributed from a QTP is not taxable if it is rolled over to another QTP for the benefit of the same beneficiary or for the benefit of a member of the beneficiary's family (including the beneficiary's spouse). An amount is rolled over if it is paid to another QTP within 60 days after the date of the distribution.

Do not report qualifying rollovers (those that meet the above criteria) anywhere on Form 1040 or 1040NR. These are not taxable distributions.

Members of the beneficiary's family. For these purposes, the beneficiary's family includes the beneficiary's spouse and the following other relatives of the beneficiary.

- 1. Son, daughter, stepchild, foster child, adopted child, or a descendant of any of them.
- 2. Brother, sister, stepbrother, or stepsister.
- 3. Father or mother or ancestor of either.
- 4. Stepfather or stepmother.
- Son or daughter of a brother or sister.
- Brother or sister of father or mother.
- 7. Son-in-law, daughter-in-law, father-in-law, mother-in-law, brother-in-law, or sister-in-law.
- 8. The spouse of any individual listed above.
- First cousin.

**Example.** When Aaron graduated from college last year he had \$5,000 left in his QTP. He wanted to give this money to his younger brother, who was in junior high school. In order to avoid paying tax on the distribution of the amount remaining in his account, Aaron contributed the same amount to his brother's QTP within 60 days of the distribution.



If the rollover is to another QTP for the same beneficiary, only one rollover is allowed within 12 months of a previous transfer to any QTP for that designated beneficiary.

#### Changing the Designated Beneficiary

There are no income tax consequences if the designated beneficiary of an account is changed to a member of the beneficiary's family (defined above).

**Example.** Assume the same situation as in the last example. Instead of closing his QTP and paying the distribution into his brother's QTP, Aaron could have instructed the trustee of his account to simply change the name of the beneficiary on his account to that of his brother.

#### 10.

# Education Exception to Additional Tax on Early IRA Distributions

#### Introduction

Generally, if you take a distribution from your IRA before you reach age 59½, you must pay a 10% additional tax on the early distribution. This applies to any IRA you own, whether it is a traditional IRA (including a SEP-IRA), a Roth IRA, or a SIMPLE IRA. The additional tax on an early distribution from a SIMPLE IRA may be as high as 25%. See Publication 560, Retirement Plans for Small Business, for information on SEP-IRAs, and Publication 590, Individual Retirement Arrangements (IRAs), for information about all other IRAs.

However, you can take distributions from your IRAs for qualified higher education expenses without having to pay the 10% additional tax. You may owe income tax on at least part of the amount distributed, but you may not have to pay the 10% additional tax.

Generally, if the taxable part of the distribution is less than or equal to the adjusted qualified education expenses (AQEE), none of the distribution is subject to the additional tax. If the taxable part of the distribution is more than the AQEE, only the excess is subject to the additional tax.

### Who Is Eligible

You can take a distribution from your IRA before you reach age 59½ and not have to pay the 10% additional tax if, for the year of the distribution, you pay qualified education expenses for:

- yourself,
- your spouse, or
- your or your spouse's child, foster child, adopted child, or descendant of any of them.

**Qualified education expenses.** For purposes of the 10% additional tax, these expenses are tuition, fees, books, supplies, and equipment required for enrollment or attendance at an eligible educational institution. They also include expenses for special needs services incurred by or for special needs students in connection with their enrollment or attendance.

In addition, if the student is at least a half-time student, room and board are qualified education expenses.

The expense for room and board qualifies only to the extent that it is not more than the greater of the following two amounts.

 The allowance for room and board, as determined by the eligible educational institution, that was included in the cost of attendance (for federal financial aid purposes) for a particular academic period and living arrangement of the student. The actual amount charged if the student is residing in housing owned or operated by the eligible educational institution.

You will need to contact the eligible educational institution for qualified room and board costs.

Eligible educational institution. An eligible educational institution is any college, university, vocational school, or other postsecondary educational institution eligible to participate in a student aid program administered by the U.S. Department of Education. It includes virtually all accredited public, nonprofit, and proprietary (privately owned profit-making) postsecondary institutions. The educational institution should be able to tell you if it is an eligible educational institution.

Certain educational institutions located outside the United States also participate in the U.S. Department of Education's Federal Student Aid (FSA) programs.

**Half-time student.** A student is enrolled "at least half-time" if he or she is enrolled for at least half the full-time academic work load for the course of study the student is pursuing as determined under the standards of the school where the student is enrolled.

# Figuring the Amount Not Subject to the 10% Tax

To determine the amount of your distribution that is not subject to the 10% additional tax, first figure your adjusted qualified education expenses. You do this by reducing your total qualified education expenses by any tax-free educational assistance, which includes:

- Expenses used to figure the tax-free portion of distributions from a Coverdell education savings account (ESA) (see chapter 8),
- The tax-free part of scholarships and fellowships (see chapter 1),
- Pell grants (see chapter 1),
- Veterans' educational assistance (see chapter 1),
- Employer-provided educational assistance (see chapter 12), and
- Any other nontaxable (tax-free) payments (other than gifts or inheritances) received as educational assistance.

Do not reduce the qualified education expenses by amounts paid with funds the student receives as:

- Payment for services, such as wages,
- A loan,
- A gift,
- An inheritance given to either the student or the individual making the withdrawal, or
- A withdrawal from personal savings (including savings from a qualified tuition program (QTP)).

If your IRA distribution is equal to or less than your adjusted qualified education expenses, you are not subject to the 10% additional tax.

**Example 1.** In 2009, Erin (age 32) took a year off from teaching to attend graduate school full-time. She paid \$5,800 of qualified education expenses from the following sources.

Employer-provided educational assistance (tax free) \$5,000
Early distribution from IRA (includes \$500 taxable earnings) 3,200

Before Erin can determine if she must pay the 10% additional tax on her IRA distribution, she must reduce her total qualified education expenses.

Total qualified education expenses	\$5,800
Minus: Tax-free educational assistance	<u>-5,000</u>
Equals: Adjusted qualified	
education expenses (AQEE)	\$800

Because Erin's AQEE (\$800) are more than the taxable portion of her IRA distribution (\$500), she does not have to pay the 10% additional tax on any part of this distribution. However, she must include the \$500 taxable earnings in her gross income subject to income tax.

**Example 2.** Assume the same facts as in <u>Example 1</u>, except that Erin deducted some of the contributions to her IRA, so the taxable part of her early distribution is higher — \$1,000. This must be included in her income subject to income tax.

The taxable part of Erin's IRA distribution (\$1,000) is larger than her \$800 AQEE. Therefore, she must pay the 10% additional tax on \$200, the taxable part of her distribution (\$1,000) that is more than her qualified education

expenses (\$800). She does not have to pay the 10% additional tax on the remaining \$800 of her taxable distribution.

#### **Reporting Early Distributions**

By February 1, 2010, the payer of your IRA distribution should send you Form 1099-R, Distributions From Pensions, Annuities, Retirement or Profit-Sharing Plans, IRAs, Insurance Contracts, etc. The information on this form will help you determine how much of your distribution is taxable for income tax purposes and how much is subject to the 10% additional tax.

If you received an early distribution from your IRA, you must report the taxable earnings on Form 1040, line 15b (Form 1040NR, line 16b). Then, if you qualify for an exception for qualified higher education expenses, you must file Form 5329 to show how much, if any, of your early distribution is subject to the 10% additional tax. See the Instructions for Form 5329, Part I, for help in completing the form and entering the results on Form 1040 or 1040NR.

There are many other situations in which Form 5329 is required. If, during 2009, you had other distributions from IRAs or qualified retirement plans, or have made excess contributions to certain tax-favored accounts, see the instructions for line 58 (Form 1040) or line 54 (Form 1040NR) to determine if you must file Form 5329.

## **Education Savings Bond Program**

#### What's New

Income limits for exclusion reduction increased. For 2009, the amount of your interest exclusion is phased out (gradually reduced) if your filing status is married filing jointly or qualifying widow(er) and your modified adjusted gross income (MAGI) is between \$104,900 and \$134,900. You cannot exclude any of the interest if your MAGI is \$134,900 or more. For 2008, the limits that applied to you were \$100,650 and \$130,650.

For all other filing statuses, your interest exclusion is phased out if your MAGI is between \$69,950 and \$84,950. You cannot exclude any of the interest if your MAGI is \$84,950 or more. For 2008, the limits that applied to you were \$67,100 and \$82,100. See Effect of the Amount of Your Income on the Amount of Your Exclusion, later.

### Introduction

Generally, you must pay tax on the interest earned on U.S. savings bonds. If you do not include the interest in income in the years it is earned, you must include it in your income in the year in which you cash in the bonds.

However, when you cash in certain savings bonds under an education savings bond program, you may be able to exclude the interest from income.

### Who Can Cash In Bonds Tax Free

You may be able to cash in qualified U.S. savings bonds without having to include in your income some or all of the interest earned on the bonds if you meet the following conditions.

- You pay qualified education expenses for yourself, your spouse, or a dependent for whom you claim an exemption on your return.
- Your modified adjusted gross income (MAGI) is less than \$84,950 (\$134,900 if married filing jointly or qualifying widow(er)).
- Your filing status is not married filing separately.

Qualified U.S. savings bonds. A qualified U.S. savings bond is a series EE bond issued after 1989 or a series I bond. The bond must be issued either in your name (as the sole owner) or in the name of both you and your spouse (as co-owners).

The owner must be at least 24 years old before the bond's issue date. The issue date is printed on the front of the savings bond.



The issue date is not necessarily the date of purchase—it will be the first day of the month in which the bond is purchased (or posted, if bought electronically).

Qualified education expenses. These include the following items you pay for either yourself, your spouse, or a dependent for whom you claim an exemption.

- 1. Tuition and fees required to enroll at or attend an eligible educational institution. Qualified education expenses do not include expenses for room and board or for courses involving sports, games, or hobbies that are not part of a degree or certificate granting program.
- 2. Contributions to a qualified tuition program (QTP) (see chapter 9).
- 3. Contributions to a Coverdell education savings account (ESA) (see chapter 8).

Adjusted qualified education expenses. You must reduce your qualified education expenses by all of the following tax-free benefits.

- 1. Tax-free part of scholarships and fellowships (see chapter 1).
- Expenses used to figure the tax-free portion of distributions from a Coverdell ESA (see chapter 8).
- 3. Expenses used to figure the tax-free portion of distributions from a QTP (see chapter 9).
- 4. Any tax-free payments (other than gifts or inheritances) received as educational assistance, such as:
  - a. Veterans' educational assistance benefits (see chapter 1).
  - b. Qualified tuition reductions (see chapter 1), or
  - c. Employer-provided educational assistance (see chapter 12).
- 5. Any expenses used in figuring the American opportunity, Hope, and lifetime learning credits (see chapters 2, 3, and 4).

Eligible educational institution. An eligible educational institution is any college, university, vocational school, or other postsecondary educational institution eligible to participate in a student aid program administered by the U.S. Department of Education. It includes virtually all accredited public, nonprofit, and proprietary (privately owned profit-making) postsecondary institutions. The educational institution should be able to tell you if it is an eligible educational institution.

Certain educational institutions located outside the United States also participate in the U.S. Department of Education's Federal Student Aid (FSA) programs.

**Dependent for whom you claim an exemption.** You claim an exemption for a person if you list his or her name and other required information on Form 1040 (or Form 1040A), line 6c.

Modified adjusted gross income (MAGI). For most taxpayers, MAGI is adjusted gross income (AGI) as figured on their federal income tax return without taking into account this interest exclusion. However, as discussed below, there may be other modifications.

**MAGI** when using Form 1040A. If you file Form 1040A, your MAGI is the AGI on line 22 of that form figured without taking into account any savings bond interest exclusion and modified by adding back any amount on line 18 (Student loan interest deduction) and line 19 (Tuition and fees deduction).

**MAGI when using Form 1040.** If you file Form 1040, your MAGI is the AGI on line 38 of that form figured without taking into account any savings bond interest exclusion and modified by adding back any:

- 1. Foreign earned income exclusion,
- 2. Foreign housing exclusion,
- 3. Foreign housing deduction,
- Exclusion of income by bona fide residents of American Samoa,
- Exclusion of income by bona fide residents of Puerto Rico.
- 6. Exclusion for adoption benefits received under an employer's adoption assistance program,
- 7. Deduction for student loan interest,
- 8. Deduction for tuition and fees, and
- 9. Deduction for domestic production activities.

Use the worksheet in the instructions for line 9 of Form 8815 to figure your MAGI. If you claim any of the exclusion or deduction items (1)–(6) listed above, add the amount of the exclusion or deduction to the amount on line 5 of the worksheet. Do not add in the deduction for (7) student loan interest, (8) tuition and fees, or (9) domestic production activities because line 4 of the worksheet already includes these amounts. Enter the total on Form 8815, line 9, as your modified adjusted gross income (MAGI).



Because the deduction for interest expenses attributable to royalties and other investments is limited to your net investment income, you cannot

figure the deduction until you have figured this interest exclusion. Therefore, if you had interest expenses attributable to royalties and deductible on Schedule E (Form 1040), Supplemental Income and Loss, you must make a special computation of your deductible interest without regard to this exclusion to figure the net royalty income included in your MAGI. See Royalties included in MAGI under Education Savings Bond Program in Publication 550, chapter 1.

### **Figuring the Tax-Free Amount**

If the total you receive when you cash in the bonds is not more than the adjusted qualified education expenses for the year, all of the interest on the bonds may be tax free. However, if the total you receive when you cash in the bonds is more than the adjusted expenses, only part of the interest may be tax free.

To determine the tax-free amount, multiply the interest part of the proceeds by a fraction. The numerator (top part) of the fraction is the adjusted qualified education expenses (AQEE) you paid during the year. The denominator (bottom part) of the fraction is the total proceeds you received during the year.

**Example.** In February 2009, Mark and Joan Washington, a married couple, cashed a qualified series EE U.S. savings bond. They received proceeds of \$9,000, representing principal of \$6,000 and interest of \$3,000. In 2009, they paid \$7,650 of their daughter's college tuition. They are not claiming an American opportunity, Hope, or lifetime learning credit for those expenses, and their daughter does not have any tax-free educational assistance. Their MAGI for 2009 was \$80,000.

$$\$3,000$$
 ×  $\frac{\$7,650 \text{ AQEE}}{\$9,000 \text{ proceeds}}$  =  $\frac{\$2,550}{\text{tax-free}}$ 

They can exclude \$2,550 of interest in 2009. They must pay tax on the remaining \$450 (\$3,000 – \$2,550) interest.

## Effect of the Amount of Your Income on the Amount of Your Exclusion

The amount of your interest exclusion is gradually reduced (phased out) if your MAGI is between \$69,950 and \$84,950 (between \$104,900 and \$134,900 if your filing status is married filing jointly or qualifying widow(er)). You cannot exclude any of the interest if your MAGI is equal to or more than the upper limit.

The phaseout, if any, is figured for you when you fill out Form 8815.

### **Claiming the Exclusion**

Use Form 8815 to figure your education savings bond interest exclusion. Enter your exclusion on line 3 of Schedule B (Form 1040A or 1040), Interest and Ordinary Dividends. Attach Form 8815 to your tax return.

### **Illustrated Example**

The information is the same as in the above <u>example</u> for Mark and Joan Washington, except they have a modified adjusted gross income of \$118,700. In this example, they can exclude \$1,377 (line 14 of <u>Form 8815</u> shown on the next page) of interest in 2009.

They must pay tax on the remaining \$1,623 interest (\$3,000 total interest – \$1,377 excluded interest).

**Exclusion of Interest From Series EE and I** U.S. Savings Bonds Issued After 1989

(For Filers With Qualified Higher Education Expenses)

► Attach to Form 1040 or Form 1040A.

OMB No. 1545-0074 Sequence No. 167

Department of the Treasury Internal Revenue Service (99) Name(s) shown on return

Your social security number

	Mark & Joan Washington				(	000-00-4567	
1	(a)  Name of person (you, your spouse, or your dependent) who was enrolled at or attended an eligible educational institution	Name	e and a	<b>(b)</b> address of eligible edu	cationa	l institution	
		amestown Univ Iormal, VA 2010		У			
f you	ı need more space, attach a statement.						
2	Enter the total qualified higher education expenses you particular (a) of line 1. See the instructions to find out which expenses to the contract of the contr				2	7,650	
3	Enter the total of any nontaxable educational benefits fellowship grants) received for 2009 for the person(s) listed in				3	0	
4	Subtract line 3 from line 2. If zero or less, stop. You cannot	take the exclu	usion		4	7,650	
5	Enter the total proceeds (principal and interest) from all serie after 1989 that you cashed during 2009			rings bonds <b>issued</b> 	5	9,000	
6	Enter the interest included on line 5 (see instructions)				6	3,000	
7	If line 4 is equal to or more than line 5, enter "1.000." If line 4 5. Enter the result as a decimal (rounded to at least three pla	aces)			7		350
8	Multiply line 6 by line 7				8	2,550	
9	Enter your modified adjusted gross income (see instructions	´ =	9	118,700	_		
	<b>Note:</b> If line 9 is \$84,950 or more if single or head of ho \$134,900 or more if married filing jointly or qualifying widow You <b>cannot</b> take the exclusion.						
10	Enter: \$69,950 if single or head of household; \$104,900 if m jointly or qualifying widow(er)		10	104,900			
11	Subtract line 10 from line 9. If zero or less, skip line 12, ente 13, and go to line 14		11	13,800			
12	Divide line 11 by: \$15,000 if single or head of househol qualifying widow(er). Enter the result as a decimal (rounded to				12	× .4	160
13	Multiply line 8 by line 12				13	1,173	
14	Excludable savings bond interest. Subtract line 13 from lin Schedule B (Form 1040A or Form 1040), line 3	ne 8. Enter the			14	1,377	

#### **General Instructions**

Section references are to the Internal Revenue Code.

If you cashed series EE or I U.S. savings bonds in 2009 that were issued after 1989, you may be able to exclude from your income part or all of the interest on those bonds. Use this form to figure the amount of any interest you may exclude

#### Who Can Take the Exclusion

You can take the exclusion if all four of the following apply.

- 1. You cashed qualified U.S. savings bonds in 2009 that were issued after 1989.
- 2. You paid qualified higher education expenses in 2009 for yourself, your spouse, or your dependents.
  - 3. Your filing status is any status except married filing separately.
- 4. Your modified AGI (adjusted gross income) is less than: \$84,950 if single or head of household; \$134,900 if married filing jointly or qualifying widow(er). See the instructions for line 9 to figure your modified AGI.

#### U.S. Savings Bonds That Qualify for Exclusion

To qualify for the exclusion, the bonds must be series EE or I U.S. savings bonds issued after 1989 in your name, or, if you are married, they may be issued in your name and your spouse's name. Also, you must have been age 24 or older before the bonds were issued. A bond bought by a parent and issued in the name of his or her child under age 24 does not qualify for the exclusion by the parent or child.

#### Recordkeeping Requirements

Keep the following records to verify interest you exclude.

- Bills, receipts, canceled checks, or other documents showing you paid qualified higher education expenses in 2009.
- A written record of each post-1989 series EE or I bond that you cash. Your record must include the serial number, issue date, face value, and total redemption proceeds (principal and interest) of each bond. You can use Form 8818, Optional Form To Record Redemption of Series EE and I U.S. Savings Bonds Issued After 1989, as your written record.

For Paperwork Reduction Act Notice, see back of form.

Cat. No. 10822S

Form **8815** (2009)

### **12.**

## Employer-Provided Educational Assistance

#### Introduction

If you receive educational assistance benefits from your employer under an educational assistance program, you can exclude up to \$5,250 of those benefits each year. This means your employer should not include those benefits with your wages, tips, and other compensation shown in box 1 of your Form W-2. This also means that you do not have to include the benefits on your income tax return.



You cannot use any of the tax-free education expenses paid for by your employer as the basis for any other deduction or credit, including the

American opportunity credit, Hope credit, and lifetime learning credit.

**Educational assistance program.** To qualify as an educational assistance program, the plan must be written and must meet certain other requirements. Your employer can tell you whether there is a qualified program where you work.

**Educational assistance benefits.** Tax-free educational assistance benefits include payments for tuition, fees and

similar expenses, books, supplies, and equipment. The payments may be for either undergraduate- or graduate-level courses. The payments do not have to be for work-related courses.

Educational assistance benefits do not include payments for the following items.

- 1. Meals, lodging, or transportation.
- 2. Tools or supplies (other than textbooks) that you can keep after completing the course of instruction.
- 3. Courses involving sports, games, or hobbies unless they:
  - Have a reasonable relationship to the business of your employer, or
  - b. Are required as part of a degree program.

**Benefits over \$5,250.** If your employer pays more than \$5,250 for educational benefits for you during the year, you must generally pay tax on the amount over \$5,250. Your employer should include in your wages (Form W-2, box 1) the amount that you must include in income.

**Working condition fringe benefit.** However, if the benefits over \$5,250 also qualify as a working condition fringe benefit, your employer does not have to include them in your wages. A working condition fringe benefit is a benefit which, had you paid for it, you could deduct as an employee business expense. For more information on working condition fringe benefits, see *Working Condition Benefits* in chapter 2 of Publication 15-B, Employer's Tax Guide to Fringe Benefits.

### **13.**

## **Business Deduction for Work-Related Education**

### What's New

**Standard mileage rate.** Generally, if you claim a business deduction for work-related education and you drive your car to and from school, the amount you can deduct for miles driven during 2009 is 55 cents per mile. This is down from 58½ cents per mile at the end of 2008. For more information, see <u>Transportation Expenses</u> under What Expenses Can Be <u>Deducted</u>.

**Limit on itemized deductions.** If your adjusted gross income for 2009 is more than \$166,800 (\$83,400 if you are married filing separately), your itemized deductions may be limited. See *Employees* under *Deducting Business Expenses*, and the instructions for Schedule A (Form 1040), line 29, or Schedule A (Form 1040NR), line 17.

#### Introduction

This chapter discusses work-related education expenses that you may be able to deduct as business expenses.

To claim such a deduction, you must:

- Be working,
- Itemize your deductions on Schedule A (Form 1040 or 1040NR) if you are an employee,
- File Schedule C (Form 1040), Schedule C-EZ (Form 1040), or Schedule F (Form 1040) if you are self-employed, and
- Have expenses for education that meet the requirements discussed under <u>Qualifying Work-Related Education</u> (beginning on this page).

What is the tax benefit of taking a business deduction for work-related education. If you are an employee and can itemize your deductions, you may be able to claim a deduction for the expenses you pay for your work-related education. Your deduction will be the amount by which your qualifying work-related education expenses plus other job and certain miscellaneous expenses is greater than 2% of your adjusted gross income. An itemized deduction reduces the amount of your income subject to tax.

If you are self-employed, you deduct your expenses for qualifying work-related education directly from your self-employment income. This reduces the amount of your income subject to both income tax and self-employment tax.

Your work-related education expenses may also qualify you for other tax benefits, such as the tuition and fees deduction and the American opportunity, Hope, and lifetime learning credits. You may qualify for these other benefits even if you do not meet the requirements listed above.

Also, keep in mind that your work-related education expenses may qualify you to claim more than one tax benefit. Generally, you may claim any number of benefits as long as you use different expenses to figure each one.

### Qualifying Work-Related Education

You can deduct the costs of qualifying work-related education as business expenses. This is education that meets at least one of the following two tests.

- The education is required by your employer or the law to keep your present salary, status, or job. The required education must serve a bona fide business purpose of your employer.
- The education maintains or improves skills needed in your present work.

However, even if the education meets one or both of the above tests, it is not qualifying work-related education if it:

- Is needed to meet the minimum educational requirements of your present trade or business, or
- Is part of a program of study that will qualify you for a new trade or business.

You can deduct the costs of qualifying work-related education as a business expense even if the education could lead to a degree.

Use Figure 13-1 (see next page) as a quick check to see if your education qualifies.

### Education Required by Employer or by Law

Once you have met the minimum educational requirements for your job, your employer or the law may require you to get more education. This additional education is qualifying work-related education if all three of the following requirements are met.

- It is required for you to keep your present salary, status, or job,
- The requirement serves a business purpose of your employer, and
- The education is not part of a program that will qualify you for a new trade or business.

When you get more education than your employer or the law requires, the additional education can be qualifying work-related education only if it maintains or improves skills required in your present work. See <u>Education To Maintain or Improve Skills</u>, later.

**Example.** You are a teacher who has satisfied the minimum requirements for teaching. Your employer requires you to take an additional college course each year to keep your teaching job. If the courses will not qualify you for a new trade or business, they are qualifying work-related education even if you eventually receive a master's degree and an increase in salary because of this extra education.

Start Here Is the education required by your employer or the law to keep your present salary, status, or job? Yes No Does the requirement serve a Does the education maintain or No bona fide business requirement improve skills needed in your of your employer? present work? Yes Yes Is the education needed to meet the minimum No Yes educational requirements of your present trade or business? Nο Your education is **not** Is the education part of a program of study Yes qualifying work-related that will qualify you for a new trade or business? education. No Your education is qualifying work-related education.

Figure 13-1. Does Your Work-Related Education Qualify?

# **Education To Maintain or Improve Skills**

If your education is not required by your employer or the law, it can be qualifying work-related education only if it maintains or improves skills needed in your present work. This could include refresher courses, courses on current developments, and academic or vocational courses.

**Example.** You repair televisions, radios, and stereo systems for XYZ Store. To keep up with the latest changes, you take special courses in radio and stereo service. These courses maintain and improve skills required in your work.

Maintaining skills vs. qualifying for new job. Education to maintain or improve skills needed in your present work is not qualifying education if it will also qualify you for a new trade or business.

**Education during temporary absence.** If you stop working for a year or less in order to get education to maintain or improve skills needed in your present work and then return to the same general type of work, your absence is considered temporary. Education that you get during a temporary absence is qualifying work-related education if it maintains or improves skills needed in your present work.

**Example.** You quit your biology research job to become a full-time biology graduate student for 1 year. If you return to work in biology research after completing the courses, the education is related to your present work even if you do not go back to work with the same employer.

**Education during indefinite absence.** If you stop work for more than a year, your absence from your job is considered indefinite. Education during an indefinite absence, even if it maintains or improves skills needed in the work from which you are absent, is considered to qualify you for a new trade or business. Therefore, it is not qualifying work-related education.

# Education To Meet Minimum Requirements

Education you need to meet the minimum educational requirements for your present trade or business is not qualifying work-related education. The minimum educational requirements are determined by:

- Laws and regulations,
- Standards of your profession, trade, or business, and
- Your employer.

Once you have met the minimum educational requirements that were in effect when you were hired, you do not have to meet any new minimum educational requirements. This means that if the minimum requirements change after you were hired, any education you need to meet the new requirements can be qualifying education.



You have not necessarily met the minimum educational requirements of your trade or business simply because you are already doing the work.

**Example 1.** You are a full-time engineering student. Although you have not received your degree or certification, you work part time as an engineer for a firm that will employ you as a full-time engineer after you finish college. Although your college engineering courses improve your skills in your present job, they are also needed to meet the minimum job requirements for a full-time engineer. The education is not qualifying work-related education.

**Example 2.** You are an accountant and you have met the minimum educational requirements of your employer. Your employer later changes the minimum educational requirements and requires you to take college courses to keep your job. These additional courses can be qualifying work-related education because you have already satisfied the minimum requirements that were in effect when you were hired.

#### **Requirements for Teachers**

States or school districts usually set the minimum educational requirements for teachers. The requirement is the college degree or the minimum number of college hours usually required of a person hired for that position.

If there are no requirements, you will have met the minimum educational requirements when you become a faculty member. You generally will be considered a faculty member when one or more of the following occurs.

- You have tenure.
- Your years of service count toward obtaining tenure.
- You have a vote in faculty decisions.
- Your school makes contributions for you to a retirement plan other than social security or a similar program.

**Example 1.** The law in your state requires beginning secondary school teachers to have a bachelor's degree, including 10 professional education courses. In addition, to keep the job a teacher must complete a fifth year of training within 10 years from the date of hire. If the employing school certifies to the state Department of Education that qualified teachers cannot be found, the school can hire persons with only 3 years of college. However, to keep their jobs, these teachers must get a bachelor's degree and the required professional education courses within 3 years.

Under these facts, the bachelor's degree, whether or not it includes the 10 professional education courses, is considered the minimum educational requirement for qualification as a teacher in your state.

If you have all the required education except the fifth year, you have met the minimum educational requirements. The fifth year of training is qualifying work-related education unless it is part of a program of study that will qualify you for a new trade or business.

**Example 2.** Assume the same facts as in <u>Example 1</u> except that you have a bachelor's degree and only six professional education courses. The additional four education courses can be qualifying work-related education. Although you do not have all the required courses, you have already met the minimum educational requirements.

**Example 3.** Assume the same facts as in <u>Example 1</u> except that you are hired with only 3 years of college. The courses you take that lead to a bachelor's degree (including those in education) are not qualifying work-related education. They are needed to meet the minimum educational requirements for employment as a teacher.

**Example 4.** You have a bachelor's degree and you work as a temporary instructor at a university. At the same time, you take graduate courses toward an advanced degree. The rules of the university state that you can become a faculty member only if you get a graduate degree. Also, you can keep your job as an instructor only as long as you show satisfactory progress toward getting this degree. You have not met the minimum educational requirements to qualify you as a faculty member. The graduate courses are not qualifying work-related education.

**Certification in a new state.** Once you have met the minimum educational requirements for teachers for your state, you are considered to have met the minimum educational requirements in all states. This is true even if you must get additional education to be certified in another state. Any additional education you need is qualifying work-related education. You have already met the minimum requirements for teaching. Teaching in another state is not a new trade or business.

**Example.** You hold a permanent teaching certificate in State A and are employed as a teacher in that state for several years. You move to State B and are promptly hired as a teacher. You are required, however, to complete certain prescribed courses to get a permanent teaching certificate in State B. These additional courses are qualifying work-related education because the teaching position in State B involves the same general kind of work for which you were qualified in State A.

#### **Education That Qualifies You for a New Trade or Business**

Education that is part of a program of study that will qualify you for a new trade or business is not qualifying workrelated education. This is true even if you do not plan to enter that trade or business.

If you are an employee, a change of duties that involves the same general kind of work is not a new trade or business.

**Example 1.** You are an accountant. Your employer requires you to get a law degree at your own expense. You register at a law school for the regular curriculum that leads to a law degree. Even if you do not intend to become a lawyer, the education is not qualifying because the law degree will qualify you for a new trade or business.

**Example 2.** You are a general practitioner of medicine. You take a 2-week course to review developments in

several specialized fields of medicine. The course does not qualify you for a new profession. It is qualifying work-related education because it maintains or improves skills required in your present profession.

**Example 3.** While working in the private practice of psychiatry, you enter a program to study and train at an accredited psychoanalytic institute. The program will lead to qualifying you to practice psychoanalysis. The psychoanalytic training does not qualify you for a new profession. It is qualifying work-related education because it maintains or improves skills required in your present profession.

#### **Bar or CPA Review Course**

Review courses to prepare for the bar examination or the certified public accountant (CPA) examination are not qualifying work-related education. They are part of a program of study that can qualify you for a new profession.

#### **Teaching and Related Duties**

All teaching and related duties are considered the same general kind of work. A change in duties in any of the following ways is not considered a change to a new business.

- Elementary school teacher to secondary school teacher.
- Teacher of one subject, such as biology, to teacher of another subject, such as art.
- Classroom teacher to guidance counselor.
- Classroom teacher to school administrator.

# What Expenses Can Be Deducted

If your education meets the requirements described earlier under *Qualifying Work-Related Education* you can generally deduct your education expenses as business expenses. If you are not self-employed, you can deduct business expenses only if you itemize your deductions.

You cannot deduct expenses related to tax-exempt and excluded income.

**Deductible expenses.** The following education expenses can be deducted.

- Tuition, books, supplies, lab fees, and similar items.
- Certain transportation and travel costs.
- Other education expenses, such as costs of research and typing when writing a paper as part of an educational program.

**Nondeductible expenses.** You cannot deduct personal or capital expenses. For example, you cannot deduct the dollar value of vacation time or annual leave you take to attend classes. This amount is a personal expense.

**Unclaimed reimbursement.** If you do not claim reimbursement that you are entitled to receive from your employer, you cannot deduct the expenses that apply to the reimbursement.

**Example.** Your employer agrees to pay your education expenses if you file a voucher showing your expenses. You do not file a voucher and you do not get reimbursed. Because you did not file a voucher, you cannot deduct the expenses on your tax return.

#### **Transportation Expenses**

If your education qualifies, you can deduct local transportation costs of going directly from work to school. If you are regularly employed and go to school on a temporary basis, you can also deduct the costs of returning from school to home.

**Temporary basis.** You go to school on a temporary basis if either of the following situations applies to you.

- Your attendance at school is realistically expected to last 1 year or less and does indeed last for 1 year or less
- Initially, your attendance at school is realistically expected to last 1 year or less, but at a later date your attendance is reasonably expected to last more than 1 year. Your attendance is temporary up to the date you determine it will last more than 1 year.

If you are in either situation (1) or (2) above, your attendance is not temporary if facts and circumstances indicate otherwise.

Attendance not on a temporary basis. You do not go to school on a temporary basis if either of the following situations apply to you.

- Your attendance at school is realistically expected to last more than 1 year. It does not matter how long you actually attend.
- Initially, your attendance at school is realistically expected to last 1 year or less, but at a later date your attendance is reasonably expected to last more than 1 year. Your attendance is not temporary after the date you determine it will last more than 1 year.

#### **Deductible Transportation Expenses**

If you are regularly employed and go directly from home to school on a temporary basis, you can deduct the round-trip costs of transportation between your home and school. This is true regardless of the location of the school, the distance traveled, or whether you attend school on nonwork days.

Transportation expenses include the actual costs of bus, subway, cab, or other fares, as well as the costs of using your car. Transportation expenses do not include amounts spent for travel, meals, or lodging while you are away from home overnight.

**Example 1.** You regularly work in a nearby town, and go directly from work to home. You also attend school every work night for 3 months to take a course that improves your job skills. Since you are attending school on a temporary basis, you can deduct your daily round-trip transportation expenses in going between home and school. This is true regardless of the distance traveled.

**Example 2.** Assume the same facts as in <u>Example 1</u> except that on certain nights you go directly from work to school and then home. You can deduct your transportation

expenses from your regular work site to school and then home.

**Example 3.** Assume the same facts as in <u>Example 1</u> except that you attend the school for 9 months on Saturdays, nonwork days. Since you are attending school on a temporary basis, you can deduct your round-trip transportation expenses in going between home and school.

**Example 4.** Assume the same facts as in <u>Example 1</u> except that you attend classes twice a week for 15 months. Since your attendance in school is not considered temporary, you cannot deduct your transportation expenses in going between home and school. If you go directly from work to school, you can deduct the one-way transportation expenses of going from work to school. If you go from work to home to school and return home, your transportation expenses cannot be more than if you had gone directly from work to school.

**Using your car.** If you use your car (whether you own or lease it) for transportation to school, you can deduct your actual expenses or use the standard mileage rate to figure the amount you can deduct. The standard mileage rate for miles driven during 2009 is 55 cents per mile. Whichever method you use, you can also deduct parking fees and tolls. See Publication 463, chapter 4, for information on deducting your actual expenses of using a car.

#### Travel Expenses

You can deduct expenses for travel, meals (see <u>50% limit on meals</u> on this page), and lodging if you travel overnight mainly to obtain qualifying work-related education.

Travel expenses for qualifying work-related education are treated the same as travel expenses for other employee business purposes. For more information, see chapter 1 of Publication 463.



You cannot deduct expenses for personal activities such as sightseeing, visiting, or entertaining.

**Mainly personal travel.** If your travel away from home is mainly personal, you cannot deduct all of your expenses for travel, meals, and lodging. You can deduct only your expenses for lodging and 50% of your expenses for meals during the time you attend the qualified educational activities.

Whether a trip's purpose is mainly personal or educational depends upon the facts and circumstances. An important factor is the comparison of time spent on personal activities with time spent on educational activities. If you spend more time on personal activities, the trip is considered mainly educational only if you can show a substantial nonpersonal reason for traveling to a particular location.

**Example 1.** John works in Newark, New Jersey. He traveled to Chicago to take a deductible 1-week course at the request of his employer. His main reason for going to Chicago was to take the course.

While there, he took a sightseeing trip, entertained some friends, and took a side trip to Pleasantville for a day.

Since the trip was mainly for business, John can deduct his round-trip airfare to Chicago. He cannot deduct his transportation expenses of going to Pleasantville. He can deduct only the meals (subject to the 50% limit) and lodging connected with his educational activities.

**Example 2.** Sue works in Boston. She went to a university in Michigan to take a course for work. The course is qualifying work-related education.

She took one course, which is one-fourth of a full course load of study. She spent the rest of the time on personal activities. Her reasons for taking the course in Michigan were all personal.

Sue's trip is mainly personal because three-fourths of her time is considered personal time. She cannot deduct the cost of her round-trip train ticket to Michigan. She can deduct one-fourth of the meals (subject to the 50% limit) and lodging costs for the time she attended the university.

**Example 3.** Dave works in Nashville and recently traveled to California to take a 2-week seminar. The seminar is qualifying work-related education.

While there, he spent an extra 8 weeks on personal activities. The facts, including the extra 8-week stay, show that his main purpose was to take a vacation.

Dave cannot deduct his round-trip airfare or his meals and lodging for the 8 weeks. He can deduct only his expenses for meals (subject to the 50% limit) and lodging for the 2 weeks he attended the seminar.

**Cruises and conventions.** Certain cruises and conventions offer seminars or courses as part of their itinerary. Even if the seminars or courses are work related, your deduction for travel may be limited. This applies to:

- Travel by ocean liner, cruise ship, or other form of luxury water transportation, and
- Conventions outside the North American area.

For a discussion of the limits on travel expense deductions that apply to cruises and conventions, see *Luxury Water Travel* and *Conventions* in chapter 1 of Publication 463.

**50% limit on meals.** You can deduct only 50% of the cost of your meals while traveling away from home to obtain qualifying work-related education. If you were reimbursed for the meals, see *How To Treat Reimbursements*, later.

Employees must use Form 2106 or Form 2106-EZ to apply the 50% limit.

#### **Travel as Education**

You cannot deduct the cost of travel as a form of education even if it is directly related to your duties in your work or business.

**Example.** You are a French language teacher. While on sabbatical leave granted for travel, you traveled through France to improve your knowledge of the French language. You chose your itinerary and most of your activities to improve your French language skills. You cannot deduct your travel expenses as education expenses. This is true even if you spent most of your time learning French by visiting French schools and families, attending movies or plays, and engaging in similar activities.

#### No Double Benefit Allowed

You cannot do either of the following.

- Deduct work-related education expenses as business expenses if you benefit from these expenses under any other provision of the law, for example, as a tuition and fees deduction.
- Deduct work-related education expenses paid with tax-free scholarship, grant, or employer-provided educational assistance. See Adjustments to Qualifying Work-Related Education Expenses, next.

## Adjustments to Qualifying Work-Related Education Expenses

If you pay qualifying work-related education expenses with certain tax-free funds, you cannot claim a deduction for those amounts. You must reduce the qualifying expenses by the amount of any tax-free educational assistance you received.

Tax-free educational assistance. This includes:

- The tax-free part of scholarships and fellowships (see chapter 1),
- Pell grants (see chapter 1),
- Employer-provided educational assistance (see chapter 12),
- Veterans' educational assistance (see <u>chapter 1</u>), and
- Any other nontaxable (tax-free) payments (other than gifts or inheritances) received as educational assistance.

Amounts that do not reduce qualifying work-related education expenses. Do not reduce the qualifying work-related education expenses by amounts paid with funds the student receives as:

- Payment for services, such as wages,
- A loan,
- A gift,
- An inheritance, or
- A withdrawal from the student's personal savings.

Also, do not reduce the qualifying work-related education expenses by any scholarship or fellowship reported as income on the student's return or any scholarship which, by its terms, cannot be applied to qualifying work-related education expenses.

### **How To Treat Reimbursements**

How you treat reimbursements depends on the arrangement you have with your employer.

There are two basic types of reimbursement arrangements—accountable plans and nonaccountable plans. You can tell the type of plan you are reimbursed under by the way the reimbursement is reported on your Form W-2.

**Note.** The following rules about reimbursement arrangements also apply to expense allowances received from your employer.

#### **Accountable Plans**

To be an accountable plan, your employer's reimbursement arrangement must require you to meet all three of the following rules.

- Your expenses must have a business connection that is, your expenses must be deductible under the rules for qualifying work-related education explained earlier.
- You must adequately account to your employer for your expenses within a reasonable period of time.
- You must return any reimbursement or allowance in excess of the expenses accounted for within a reasonable period of time.

If you are reimbursed under an accountable plan, your employer should not include any reimbursement in your income in box 1 of your Form W-2.



corrected Form W-2.

If your employer included reimbursements in box 1 of your Form W-2 and you meet all three rules for accountable plans, ask your employer for a

Accountable plan rules not met. Even though you are reimbursed under an accountable plan, some of your expenses may not meet all three rules for accountable plans. Those expenses that fail to meet the three rules are treated as having been reimbursed under a nonaccountable plan (discussed later).

**Expenses equal reimbursement.** Under an accountable plan, if your expenses equal your reimbursement, you do not complete Form 2106 or 2106-EZ. Because your expenses and reimbursements are equal, you do not have a deduction.

**Excess expenses.** If your expenses are more than your reimbursement, you can deduct your excess expenses. This is discussed later under <u>Deducting Business Expenses</u>.

Allocating your reimbursements for meals. Because your excess meal expenses are subject to the 50% limit, you must figure them separately from your other expenses. If your employer paid you a single amount to cover both meals and other expenses, you must allocate the reimbursement so that you can figure your excess meal expenses separately. Make the allocation as follows.

- 1. Divide your meal expenses by your total expenses.
- Multiply your total reimbursement by the result from (1). This is the allocated reimbursement for your meal expenses.
- Subtract the amount figured in (2) from your total reimbursement. The difference is the allocated reimbursement for your other expenses of qualifying work-related education.

**Example.** Your employer paid you an expense allowance of \$2,000 under an accountable plan. The allowance was to cover all of your expenses of traveling away from home to take a 2-week training course for work. There was no indication of how much of the reimbursement was for

each type of expense. Your actual expenses equal \$2,500 (\$425 for meals + \$700 lodging + \$150 transportation expenses + \$1,225 for books and tuition).

Using the steps listed above, allocate the reimbursement between the \$425 meal expenses and the \$2,075 other expenses.

- 1. \$\frac{\$425 \text{ meal expenses}}{\$2,500 \text{ total expenses}} = .17
- 2. \$2,000 (reimbursement)  $\times$  .17
  - = \$340 (allocated reimbursement for meal expenses)
- 3. \$2,000 (reimbursement) \$340 (meals)
  - = \$1,660 (allocated reimbursement for other qualifying work-related education expenses)

Your excess meal expenses are \$85 (\$425 – \$340) and your excess other expenses are \$415 (\$2,075 – \$1,660). After you apply the 50% limit to your meals, you have a deduction for work-related education expenses of \$458 (( $$85 \times 50\%$ ) + \$415).

#### Nonaccountable Plans

Your employer will combine the amount of any reimbursement or other expense allowance paid to you under a nonaccountable plan with your wages, salary, or other pay and report the total in box 1 of your Form W-2.

You can deduct your expenses regardless of whether they are more than, less than, or equal to your reimbursement. This is discussed below under <u>Deducting Business Expenses</u>. An illustrated example of a nonaccountable plan, using Form 2106-EZ, is shown at the end of this chapter.

Reimbursements for nondeductible expenses. Reimbursements you received for nondeductible expenses are treated as paid under a nonaccountable plan. You must include them in your income. For example, you must include in your income reimbursements your employer gave you for expenses of education that:

- You need to meet the minimum educational requirements for your job, or
- Is part of a program of study that can qualify you for a new trade or business.

For more information on accountable and nonaccountable plans, see chapter 6 of Publication 463.

### **Deducting Business Expenses**

Self-employed persons and employees report their business expenses differently.

The following information explains what forms you must use to deduct the cost of your qualifying work-related education as a business expense.

### **Self-Employed Persons**

If you are self-employed, you must report the cost of your qualifying work-related education on the appropriate form used to report your business income and expenses (generally Schedule C, C-EZ, or F). If your education expenses include expenses for a car or truck, travel, or meals, report those expenses the same way you report other business expenses for those items. See the instructions for the form you file for information on how to complete it.

#### **Employees**

If you are an employee, you can deduct the cost of qualifying work-related education only if you:

- Did not receive any reimbursement from your employer,
- Were reimbursed under a nonaccountable plan (amount is included in box 1 of Form W-2), or
- 3. Received reimbursement under an accountable plan, but the amount received was less than your expenses.

If either (1) or (2) applies, you can deduct the total qualifying cost. If (3) applies, you can deduct only the qualifying costs that were more than your reimbursement.

In order to deduct the cost of your qualifying work-related education as a business expense, include the amount with your deduction for any other employee business expenses on Schedule A (Form 1040), line 21, or Schedule A (Form 1040NR), line 9. (Special rules for expenses of certain performing artists and fee-basis officials and for impairment-related work expenses are explained later.)

This deduction is subject to the 2%-of-adjusted-gross-income limit that applies to most miscellaneous itemized deductions. A separate limit may apply to your itemized deductions if your adjusted gross income is more than \$166,800 (\$83,400 if you are married filing separately). See the instructions for Schedule A (Form 1040), line 29, or Schedule A (Form 1040NR), line 17.

**Form 2106 or 2106-EZ.** To figure your deduction for employee business expenses, including qualifying work-related education, you generally must complete Form 2106 or 2106-EZ.

**Form not required.** Do not complete either Form 2106 or 2106-EZ if:

- All reimbursements, if any, are included in box 1 of your Form W-2, and
- You are not claiming travel, transportation, meal, or entertainment expenses.

If you meet both of these requirements, enter the expenses directly on Schedule A (Form 1040), line 21, or Schedule A (Form 1040NR), line 9. (Special rules for expenses of certain performing artists and fee-basis officials and for impairment-related work expenses are explained later.)

**Using Form 2106-EZ.** This form is shorter and easier to use than Form 2106. Generally, you can use this form if:

- All reimbursements, if any, are included in box 1 of your Form W-2, and
- You are using the standard mileage rate if you are claiming vehicle expenses.

If you do not meet both of these requirements, use Form 2106.

## Performing Artists and Fee-Basis Officials

If you are a qualified performing artist, or a state (or local) government official who is paid in whole or in part on a fee basis, you can deduct the cost of your qualifying work-

related education as an adjustment to gross income rather than as an itemized deduction.

Include the cost of your qualifying work-related education with any other employee business expenses on Form 1040, line 24, or Form 1040NR, line 34. You do not have to itemize your deductions on Schedule A (Form 1040 or 1040NR), and, therefore, the deduction is not subject to the 2%-of-adjusted-gross-income limit. You must complete Form 2106 or 2106-EZ to figure your deduction even if you meet the requirements described earlier under *Form* 

For more information on qualified performing artists, see chapter 6 of Publication 463.

### Impairment-Related Work Expenses

If you are disabled and have impairment-related work expenses that are necessary for you to be able to get qualifying work-related education, you can deduct these expenses on Schedule A (Form 1040), line 28, or Schedule A (Form 1040NR), line 16. They are not subject to the 2%-of-adjusted-gross-income limit. To deduct these expenses, you must complete Form 2106 or 2106-EZ even if you meet the requirements described earlier under Form not required.

For more information on impairment-related work expenses, see chapter 6 of Publication 463.

### Recordkeeping



You must keep records as proof of any deduction claimed on your tax return. Generally, you should keep your records for 3 years from the date of filing the tax return and claiming the deduction.

If you are an employee who is reimbursed for expenses and you give your records and documentation to your employer, you do not have to keep duplicate copies of this information. However, you should keep your records for a 3-year period if:

- You claim deductions for expenses that are more than your reimbursement,
- Your employer does not use adequate accounting procedures to verify expense accounts,
- You are related to your employer, or
- Your expenses are reimbursed under a nonaccountable plan.

**Examples of records to keep.** If any of the above cases apply to you, you must be able to prove that your expenses are deductible. You should keep adequate records or have sufficient evidence that will support your expenses. Estimates or approximations do not qualify as proof of an expense. Some examples of what can be used to help prove your expenses are:

- 1. Documents, such as transcripts, course descriptions, catalogs, etc., showing periods of enrollment in educational institutions, principal subjects studied, and descriptions of educational activity.
- 2. Canceled checks and receipts to verify amounts you spent for:
  - a. Tuition and books,
  - b. Meals and lodging while away from home overnight for educational purposes,
  - c. Travel and transportation, and
  - d. Other education expenses.
- 3. Statements from your employer explaining whether the education was necessary for you to keep your job, salary, or status; how the education helped maintain or improve skills needed in your job; how much reimbursement you received; and, if you are a teacher, the type of certificate and subjects taught.
- 4. Complete information about any scholarship or fellowship grants, including amounts you received during the year.

### Illustrated Example

Victor Jones teaches math at a private high school in North Carolina. He was selected to attend a 3-week math seminar at a university in California. The seminar will improve his skills in his current job and is qualifying work-related education. He was reimbursed for his expenses under his employer's nonaccountable plan, so his reimbursement of \$2,100 is included in the wages shown in box 1 of his Form W-2. Victor will file Form 1040.

His actual expenses for the seminar are as follows:

Total Expenses	\$2,576
Tuition and books	400
Taxi fares	50
Airfare	550
Meals	526
Lodging	\$1,050

Victor files Form 2106-EZ with his tax return. He shows his expenses for the seminar in Part I of the form. He enters \$1,650 (\$1,050 + \$550 + \$50) on line 3 to account for his lodging, airfare, and taxi fares. He enters \$400 on line 4 for his tuition and books. On the line provided for total meals and entertainment expenses, Victor enters \$526 for meal expenses. He multiplies that amount by 50% and enters the result, \$263, on line 5. On line 6, Victor totals the amounts from lines 3 through 5. He carries the total, \$2,313, to Schedule A (Form 1040), line 21.

Since he does not claim any vehicle expenses, Victor leaves Part II blank. His filled-in form is shown on the next page.

## Form **2106-EZ**

#### **Unreimbursed Employee Business Expenses**

OMB No. 1545-0074

2009
Attachment
Sequence No. 129A

Department of the Treasury Internal Revenue Service (99)

► Attach to Form 1040 or Form 1040NR.

Your name	Occupation in which you incurred expenses	Social security number
Victor Jones	Teaching	123-00-4321

#### You Can Use This Form Only if All of the Following Apply.

- You are an employee deducting ordinary and necessary expenses attributable to your job. An ordinary expense is one that is common and accepted in your field of trade, business, or profession. A necessary expense is one that is helpful and appropriate for your business. An expense does not have to be required to be considered necessary.
- You **do not** get reimbursed by your employer for any expenses (amounts your employer included in box 1 of your Form W-2 are not considered reimbursements for this purpose).
- If you are claiming vehicle expense, you are using the standard mileage rate for 2009.

Caution: You can use the standard mileage rate for 2009 only if: (a) you owned the vehicle and used the standard mileage rate for the first year you placed the vehicle in service. or (b) you leased the vehicle and used the standard mileage rate for the portion of the lease period after 1997.

vehicle	in service, or (b) you leased the vehicle and used the standard mileage rate for the portion of the lease period after 19	97.	
Part	Figure Your Expenses		
1	Vehicle expense using the standard mileage rate. Complete Part II and multiply line 8a by 55¢ (.55)	1	
2	Parking fees, tolls, and transportation, including train, bus, etc., that <b>did not</b> involve overnight travel or commuting to and from work	2	
3	Travel expense while away from home overnight, including lodging, airplane, car rental, etc. <b>Do not</b> include meals and entertainment	3	1,650
4	Business expenses not included on lines 1 through 3. <b>Do not</b> include meals and entertainment	4	400
5	Meals and entertainment expenses: $$\underline{526} \times 50\%$ (.50). (Employees subject to Department of Transportation (DOT) hours of service limits: Multiply meal expenses incurred while away from home on business by 80% (.80) instead of 50%. For details, see instructions.)	5	263
6	<b>Total expenses.</b> Add lines 1 through 5. Enter here and on <b>Schedule A (Form 1040), line 21</b> (or on <b>Schedule A (Form 1040NR), line 9</b> ). (Armed Forces reservists, fee-basis state or local government officials, qualified performing artists, and individuals with disabilities: See the instructions for special rules on where to enter this amount.)	6	2,313
Part	Information on Your Vehicle. Complete this part only if you are claiming vehicle ex	pense	on line 1.
7	When did you place your vehicle in service for business use? (month, day, year)   Of the total number of miles you drove your vehicle during 2009, enter the number of miles you use		
		•	
а	Business b Commuting (see instructions) c O		
9	Was your vehicle available for personal use during off-duty hours?		. $\square$ Yes $\square$ No
10	Do you (or your spouse) have another vehicle available for personal use?		. $\square$ Yes $\square$ No
11a	Do you have evidence to support your deduction?		. 🗌 Yes 🗌 No
	If "Yes," is the evidence written?		
For Pa	perwork Reduction Act Notice, see page 4. Cat. No. 20604Q		Form <b>2106-EZ</b> (2009)

## **How To Get Tax Help**

You can get help with unresolved tax issues, order free publications and forms, ask tax questions, and get information from the IRS in several ways. By selecting the method that is best for you, you will have quick and easy access to tax help.

Contacting your Taxpayer Advocate. The Taxpayer Advocate Service (TAS) is an independent organization within the IRS whose employees assist taxpayers who are experiencing economic harm, who are seeking help in resolving tax problems that have not been resolved through normal channels, or who believe that an IRS system or procedure is not working as it should. Here are seven things every taxpayer should know about TAS:

- TAS is your voice at the IRS.
- Our service is free, confidential, and tailored to meet your needs.
- You may be eligible for TAS help if you have tried to resolve your tax problem through normal IRS channels and have gotten nowhere, or you believe an IRS procedure just isn't working as it should.
- TAS helps taxpayers whose problems are causing financial difficulty or significant cost, including the cost of professional representation. This includes businesses as well as individuals.
- TAS employees know the IRS and how to navigate it. We will listen to your problem, help you understand what needs to be done to resolve it, and stay with you every step of the way until your problem is resolved.
- TAS has at least one local taxpayer advocate in every state, the District of Columbia, and Puerto Rico. You can call your local advocate, whose number is in your phone book, in Pub. 1546, Taxpayer Advocate Service—Your Voice at the IRS, and on our website at www.irs.gov/advocate. You can also call our toll-free line at 1-877-777-4778 or TTY/TDD 1-800-829-4059.
- You can learn about your rights and responsibilities as a taxpayer by visiting our online tax toolkit at www.taxtoolkit.irs.gov

Low Income Taxpayer Clinics (LITCs). The Low Income Taxpayer Clinic program serves individuals who have a problem with the IRS and whose income is below a certain level. LITCs are independent from the IRS. Most LITCs can provide representation before the IRS or in court on audits, tax collection disputes, and other issues for free or a small fee. If an individual's native language is not English, some clinics can provide multilingual information about taxpayer rights and responsibilities. For more information, see Publication 4134, Low Income Taxpayer Clinic List. This publication is available at www.irs.gov, by calling 1-800-TAX-FORM (1-800-829-3676), or at your local IRS office.

Free tax services. To find out what services are available, get Publication 910, IRS Guide to Free Tax Services. It contains lists of free tax information sources, including publications, services, and free tax education and assistance programs. It also has an index of over 100 TeleTax topics (recorded tax information) you can listen to on your telephone.

Accessible versions of IRS published products are available on request in a variety of alternative formats for people with disabilities.

Free help with your return. Free help in preparing your return is available nationwide from IRS-trained volunteers. The Volunteer Income Tax Assistance (VITA) program is designed to help low-income taxpayers and the Tax Counseling for the Elderly (TCE) program is designed to assist taxpayers age 60 and older with their tax returns. Many VITA sites offer free electronic filing and all volunteers will let you know about credits and deductions you may be entitled to claim. To find the nearest VITA or TCE site, call 1-800-829-1040.

As part of the TCE program, AARP offers the Tax-Aide counseling program. To find the nearest AARP Tax-Aide site, call 1-888-227-7669 or visit AARP's website at www.aarp.org/money/taxaide.

For more information on these programs, go to www.irs.gov and enter keyword "VITA" in the upper right-hand corner.



Internet. You can access the IRS website at www.irs.gov 24 hours a day, 7 days a week to:

- *E-file* your return. Find out about commercial tax preparation and e-file services available free to eligible taxpayers.
- Check the status of your 2009 refund. Go to www.irs.gov and click on Where's My Refund. Wait at least 72 hours after the IRS acknowledges receipt of your e-filed return, or 3 to 4 weeks after mailing a paper return. If you filed Form 8379 with your return, wait 14 weeks (11 weeks if you filed electronically). Have your 2009 tax return available so you can provide your social security number, your filing status, and the exact whole dollar amount of your refund.
- Download forms, instructions, and publications.
- Order IRS products online.
- Research your tax questions online.
- Search publications online by topic or keyword.
- Use the online Internal Revenue Code, Regulations, or other official guidance.
- View Internal Revenue Bulletins (IRBs) published in the last few years.
- Figure your withholding allowances using the withholding calculator online at www.irs.gov/individuals.
- Determine if Form 6251 must be filed by using our Alternative Minimum Tax (AMT) Assistant.
- Sign up to receive local and national tax news by email.
- Get information on starting and operating a small business.



**Phone.** Many services are available by phone.

- Ordering forms, instructions, and publications. Call 1-800-TAX FORM (1-800-829-3676) to order current-year forms, instructions, and publications, and prior-year forms and instructions. You should receive your order within 10 days.
- Asking tax questions. Call the IRS with your tax questions at 1-800-829-1040.
- Solving problems. You can get face-to-face help solving tax problems every business day in IRS Taxpayer Assistance Centers. An employee can explain IRS letters, request adjustments to your account, or help you set up a payment plan. Call your local Taxpayer Assistance Center for an appointment. To find the number, go to www.irs.gov/localcontacts or look in the phone book under *United States Govern*ment, Internal Revenue Service.
- TTY/TDD equipment. If you have access to TTY/ TDD equipment, call 1-800-829-4059 to ask tax questions or to order forms and publications.
- TeleTax topics. Call 1-800-829-4477 to listen to pre-recorded messages covering various tax topics.
- Refund information. To check the status of your 2009 refund, call 1-800-829-1954 during business hours or 1-800-829-4477 (automated refund information 24 hours a day, 7 days a week). Wait at least 72 hours after the IRS acknowledges receipt of your e-filed return, or 3 to 4 weeks after mailing a paper return. If you filed Form 8379 with your return, wait 14 weeks (11 weeks if you filed electronically). Have your 2009 tax return available so you can provide your social security number, your filing status, and the exact whole dollar amount of your refund. Refunds are sent out weekly on Fridays. If you check the status of your refund and are not given the date it will be issued, please wait until the next week before checking back.
- Other refund information. To check the status of a prior year refund or amended return refund, call . 1-800-829-1954.

Evaluating the quality of our telephone services. To ensure IRS representatives give accurate, courteous, and professional answers, we use several methods to evaluate the quality of our telephone services. One method is for a second IRS representative to listen in on or record random telephone calls. Another is to ask some callers to complete a short survey at the end of the call.



Walk-in. Many products and services are available on a walk-in basis.

 Products. You can walk in to many post offices, libraries, and IRS offices to pick up certain forms, instructions, and publications. Some IRS offices, libraries, grocery stores, copy centers, city and county government offices, credit unions, and office supply stores have a collection of products available to print from a CD or photocopy from reproducible proofs. Also, some IRS offices and libraries have the Internal Revenue Code, regulations, Internal Revenue

Bulletins, and Cumulative Bulletins available for research purposes.

Services. You can walk in to your local Taxpayer Assistance Center every business day for personal, face-to-face tax help. An employee can explain IRS letters, request adjustments to your tax account, or help you set up a payment plan. If you need to resolve a tax problem, have questions about how the tax law applies to your individual tax return, or you are more comfortable talking with someone in person, visit your local Taxpayer Assistance Center where you can spread out your records and talk with an IRS representative face-to-face. No appointment is necessary—just walk in. If you prefer, you can call your local Center and leave a message requesting an appointment to resolve a tax account issue. A representative will call you back within 2 business days to schedule an in-person appointment at your convenience. If you have an ongoing, complex tax account problem or a special need, such as a disability, an appointment can be requested. All other issues will be handled without an appointment. To find the number of your local office, go to www.irs.gov/localcontacts or look in the phone book under United States Government, Internal Revenue Service.



Mail. You can send your order for forms, instructions, and publications to the address below. You should receive a response within 10 days after your request is received.

Internal Revenue Service 1201 N. Mitsubishi Motorway Bloomington, IL 61705-6613



**DVD for tax products.** You can order Publication 1796, IRS Tax Products DVD, and obtain:

- Current-year forms, instructions, and publications.
- Prior-year forms, instructions, and publications.
- Tax Map: an electronic research tool and finding aid.
- Tax law frequently asked questions.
- Tax Topics from the IRS telephone response sys-
- Internal Revenue Code—Title 26 of the U.S. Code.
- Fill-in, print, and save features for most tax forms.
- Internal Revenue Bulletins.
- Toll-free and email technical support.
- Two releases during the year.
  - The first release will ship the beginning of January 2010.
  - The final release will ship the beginning of March 2010.

Purchase the DVD from National Technical Information Service (NTIS) at www.irs.gov/cdorders for \$30 (no handling fee) or call 1-877-233-6767 toll free to buy the DVD for \$30 (plus a \$6 handling fee).

### **Appendices**

The following appendices are provided to help you claim the education benefits that will give you the lowest tax.

- Appendix A—An Illustrated Example of Education Credits including a filled-in Form 8863 showing how to claim both the American opportunity credit and lifetime learning credit for 2009.
- Appendix B—A chart summarizing some of the major differences between the education tax benefits discussed in this publication. It is intended only as a guide.

  Look in this publication for more complete information.

# Appendix A. Illustrated Example of Education Credits

Dave and Valerie Jones are married and file a joint tax return. For 2009, they claim exemptions for their two dependent children on their tax return. Their modified adjusted gross income is \$103,000. Their tax, before credits. is \$11,631. Their son, Sean, began graduate school (fifth year of college) in September 2009 and will receive his master's degree in psychology from the state college in May 2010. Their daughter, Corey, enrolled full-time at that same college in August 2008 to begin working on her bachelor's degree in physical education. In July 2009, Dave and Valerie paid \$2,400 in tuition costs for each child for the fall 2009 semester. In December 2009, they also paid \$2,600 of tuition for each child for the spring 2010 semester that begins in January.

Dave and Valerie, their children, and the college meet all of the requirements for the education credits. Because neither child attends school in a Midwestern disaster area, they do not claim a Hope credit. Because Sean is

beyond the fourth (senior) year of his postsecondary education, his expenses do not qualify for the American opportunity credit. However, amounts paid for Sean's expenses in 2009 for academic periods beginning in 2009 and January 2010 do qualify for the lifetime learning credit. Corey is in her first 4 years (freshman through senior) of postsecondary education and expenses paid for her in 2009, for academic periods beginning in 2009 and January 2010, qualify for the American opportunity credit.

Dave and Valerie figure their refundable American opportunity credit, \$1,000, as shown in Part IV of the completed Form 8863. They carry the amount from line 16 of Form 8863 to line 66 of Form 1040. Dave and Valerie figure their tentative lifetime learning credit for 2009, \$1,000 (line 8c). They cannot claim the full amount because their MAGI is more than \$100,000. The reduced amount (\$850) on line 24) is added to their nonrefundable American opportunity credit (\$1,500 on line 17) for a total nonrefundable credit of \$2,350. They carry that amount (line 29) to line 49 of Form 1040 and attach the completed Form 8863 to their return.

Page 88

**Education Credits (American Opportunity, Hope, and Lifetime Learning Credits)** 

See separate Instructions to find out if you are eligible to take the credits. Department of the Treasury Internal Revenue Service (99) ► Attach to Form 1040 or Form 1040A.

OMB No. 1545-0074 Attachment Sequence No. **50** 

Your social security number

Name(s) shown on return 987-00-6543 Dave and Valerie Jones Caution: You cannot take both an education credit and the tuition and fees deduction (see Form 8917) for the same student for the same year. Part I **American Opportunity Credit** Use Part II if you are claiming the Hope credit for a student attending school in a Midwestern disaster area. If you use Part II. vou cannot use Part I for any student. Caution: You cannot take the American opportunity credit for more than 4 tax years for the same student. 1 (c) Qualified (d) Subtract \$2,000 (f) If column (d) is zero. (a) Student's name (b) Student's (e) Multiply the expenses (see enter the amount from social security from the amount in amount in column (as shown on page 1 instructions). Do column (c). Otherwise, number (as column (c). If zero (d) by 25% (.25) of your tax return) not enter more add \$2,000 to the shown on page 1 or less, enter -0-. First name than \$4,000 for amount in column (e). of your tax return) Last name each student. 137-00-8642 4,000 500 2,500 2,000 2 Tentative American opportunity credit. Add the amounts on line 1, column (f). Skip Part II if line 2 is more than zero. If you are taking the lifetime learning credit for a different student, go to Part III; 2,500 Part II **Hope Credit** Use this part if you are claiming the Hope credit for a student attending school in a Midwestern disaster area and elect to waive the computation method in Part I for all students. Caution: You cannot take the Hope credit for more than 2 tax years for the same student. 3 (c) Qualified (a) Student's name (b) Student's (d) Enter the smaller (e) Add (f) Enter one-half expenses (see (as shown on page 1 social security column (c) and of the amount in of the amount in instructions). Do column (c) or of your tax return) number (as column (d) column (e) not enter more First name shown on page 1 of \$1,200\* than \$2,400\* for Last name your tax return) each student. \*For each student who attended an eligible educational institution in a Midwestern disaster area, **do not** enter more than \$4,800. \*\*For each student who attended an eligible educational institution in a Midwestern disaster area, enter the smaller of the amount in column (c) or \$2,400. Tentative Hope credit. Add the amounts on line 3, column (f). If you are taking the lifetime learning credit for a different student, go to Part III; otherwise, go to Part V . . . . . . . . . . . . . . Part III Lifetime Learning Credit. Caution: You cannot take the American opportunity credit or the Hope credit and the lifetime learning credit for the same student in the same year. 5 (a) Student's name (as shown on page 1 of your tax return) (b) Student's social security (c) Qualified number (as shown on page expenses (see 1 of your tax return) instructions) First name Last name 846-00-9731 5,000 Sean Jones Add the amounts on line 5, column (c), and enter the total . . . 6 5,000 7a Enter the smaller of line 6 or \$10,000 7a 5,000 . . . . . . . . . . . . . . . For students who attended an eligible educational institution in a Midwestern disaster area, enter the smaller of \$10,000 or their qualified expenses included on line 6 (see special rules on page 3 of the instructions) . 7b 7с c Subtract line 7b from line 7a 5.000 8a Multiply line 7b by 40% (.40) 8a **b** Multiply line 7c by 20% (.20) 1,000 8b

c Tentative lifetime learning credit. Add lines 8a and 8b. If you have an entry on line 2, go to Part IV; otherwise go to Part V

For Paperwork Reduction Act Notice, see page 5 of separate instructions.

1,000

Form **8863** (2009)

8c

Cat. No. 25379M

Form 8863 (2009) Page **2** 

Part	IV Refundable American Opportunity Credit				<u> </u>
9	Enter the amount from line 2			9	2,500
10	Enter: \$180,000 if married filing jointly; \$90,000 if single, head of				
	household, or qualifying widow(er)	10	180,000	-	
11	Enter the amount from Form 1040, line 38,* or Form 1040A, line 22	11	103,000	-	
12	Subtract line 11 from line 10. If zero or less, <b>stop</b> ; you cannot take any		77.000		
40	education credit	12	77,000	-	
13	Enter: \$20,000 if married filing jointly; \$10,000 if single, head of household, or qualifying widow(er)	13	20,000		
14	If line 12 is:	13	20,000	-	
17	• Equal to or more than line 13, enter 1.000 on line 14		)		
	• Less than line 13, divide line 12 by line 13. Enter the result as a decimal (roll at least three places)		to \\ \ \ \ \ \ \ \ \ \ \ \ \ \ \ \ \ \	14	1.000
45	•		,		
15	Multiply line 9 by line 14. <b>Caution:</b> If you were under age 24 at the end of the the conditions on page 5 of the instructions, you <b>cannot</b> take the refundable				
	credit. Skip line 16, enter the amount from line 15 on line 17, and check this b			15	2,500
16	<b>Refundable American opportunity credit.</b> Multiply line 15 by 40% (.40). Ent			1.0	
	on Form 1040, line 66, or Form 1040A, line 43. Then go to line 17 below			16	1,000
Part	V Nonrefundable Education Credits				
17	Subtract line 16 from line 15			17	1,500
18	Add line 4 and line 8c. If you have no entry on these lines, skip lines 19 through	gh 24,	, and enter the		
	amount from line 17 on line 25			18	1,000
19	Enter: \$120,000 if married filing jointly; \$60,000 if single, head of		400.000		
	household, or qualifying widow(er)	19	120,000	-	
20	Enter the amount from Form 1040, line 38,* or Form 1040A, line 22	20	103,000	-	
21	Subtract line 20 from line 19. If zero or less, skip lines 22 and 23, and enter zero on line 24	21	17,000		
22	Enter: \$20,000 if married filing jointly; \$10,000 if single, head of household,	21	17,000	-	
22	or qualifying widow(er)	22	20,000		
23	If line 21 is:			1	
	• Equal to or more than line 22, enter the amount from line 18 on line 24 and	go to	line 25		
	• Less than line 22, divide line 21 by line 22. Enter the result as a decimal (ro	unde	d to at least three		
	places)			23	.850
24	Multiply line 18 by line 23			24	850
25	Add line 17 and line 24. If zero, stop; you cannot take any nonrefundable edu			25	2,350
26	Enter the amount from Form 1040, line 46, or Form 1040A, line 28			26	11,631
27	Enter the total, if any, of your credits from:		,		
	• Form 1040, lines 47, 48, and the amount from Schedule R entered on li		§ · \	27	0
	• Form 1040A, lines 29 and 30		· · J		
28	Subtract line 27 from line 26. If zero or less, <b>stop</b> ; you <b>cannot</b> take any no credit	onrefu	indable education	28	11,631
29	Nonrefundable education credits. Enter the smaller of line 25 or line 28 h	oro or		20	11,001
23	line 49, or Form 1040A, line 31		•	29	2,350
	*If you are filing Form 2555, 2555-EZ, or 4563, or you are excluding income from Puerto				

Form **8863** (2009)

#### Appendix B. Highlights of Education Tax Benefits for Tax Year 2009

This chart highlights some differences among the benefits discussed in this publication. See the text for definitions and details. Do not rely on this chart alone.

Caution: You generally cannot claim more than one benefit for the same education expense.

	Scholarships, Fellowships, Grants, and Tuition Reductions	American Opportunity Credit	Hope Credit	Lifetime Learning Credit	Student Loan Interest Deduction	Tuition and Fees Deduction
What is your benefit?	Amounts received may not be taxable	40% of credit may be refundable (limited to \$1,000)	Credits can reduce must pay	amount of tax you	Can deduct interest paid	Can deduct expenses
What is the annual limit?	None	\$2,500	\$1,800 credit (\$3,600 if a student in a Midwestern disaster area) per student	\$2,000 credit (\$4,000 if a student in a Midwestern disaster area) per tax return	\$2,500 deduction	\$4,000 deduction
What expenses qualify besides tuition and required enrollment fees?	Course-related expenses such as fees, books, supplies, and equipment	Course-related books, supplies, and equipment	None (but see Students in Midwestern disaster areas under Qualified Education Expenses in chapter 3 for an exception)	None (but see Students in Midwestern disaster areas under Qualified Education Expenses in chapter 4 for an exception)	Books Supplies Equipment Room & board Transportation Other necessary expenses	None (but see Students in Midwestern disaster areas under Qualified Education Expenses in chapter 7 for an exception)
What education qualifies?	Undergraduate & graduate  K-12	1st 4 years of undergraduate (postsecondary)	1st 2 years of undergraduate (postsecondary)	Undergraduate & graduate Courses to acquire or improve job skills	Undergraduate & graduate	Undergraduate & graduate
What are some of the other conditions that apply?	Must be in degree or vocational program  Payment of tuition and required fees must be allowed under the grant	Can be claimed for only 4 tax years (which includes years Hope credit claimed)  Must be enrolled at least half-time in degree program  No felony drug conviction(s)  Cannot claim Hope credit on same return	Can be claimed for only 2 tax years  Must be enrolled at least half-time in degree program  Must claim the credit for at least one eligible Midwestern disaster area student  No felony drug conviction(s)  Cannot claim American opportunity credit on same return	No other conditions	Must have been at least half-time student in degree program	Cannot claim both deduction & education credit for same student in same year
In what income range do benefits phase out?	No phaseout	\$80,000 - \$90,000 \$160,000 - \$180,000 for joint returns	\$50,000 - \$60,000 \$100,000 - \$120,0		\$60,000 - \$75,000 \$120,000 - \$150,000 for joint returns	\$65,000 - \$80,000 \$130,000 - \$160,000 for joint returns

(Continued)

#### **Appendix B.** Highlights of Education Tax Benefits for Tax Year 2009 (Continued)

This chart highlights some differences among the benefits discussed in this publication. See the text for definitions and details. Do not rely on this chart alone.

Caution: You generally cannot claim more than one benefit for the same education expense.

	Coverdell ESA <sup>†</sup>	Qualified Tuition Program (QTP) <sup>†</sup>	Education Exception to Additional Tax on Early IRA Distributions†	Education Savings Bond Program <sup>†</sup>	Employer- Provided Educational Assistance†	Business Deduction for Work-Related Education
What is your benefit?	Earnings not taxed	Earnings not taxed	No 10% additional tax on early distribution	Interest not taxed	Employer benefits not taxed	Can deduct expenses
What is the annual limit?	\$2,000 contribution per beneficiary	None	Amount of qualified education expenses	Amount of qualified education expenses	\$5,250 exclusion	Amount of qualifying work-related education expenses
What expenses qualify besides tuition and required enrollment fees?	Books Supplies Equipment  Expenses for special needs services Payments to QTP  Higher education: Room & board if at least half-time student  Elem/sec (K-12) education: Tutoring Room & board Uniforms Transportation Computer access Supplementary expenses	Books Supplies Equipment  Room & board if at least half-time student  Expenses for special needs services  Computer technology, equipment, and Internet access (2009 and 2010)	Books Supplies Equipment Room & board if at least half-time student Expenses for special needs services	Payments to Coverdell ESA Payments to QTP	Books Supplies Equipment	Transportation Travel Other necessary expenses
What education qualifies?	Undergraduate & graduate K-12	Undergraduate & graduate	Undergraduate & graduate	Undergraduate & graduate	Undergraduate & graduate	Required by employer or law to keep present job, salary, status Maintain or improve job skills
What are some of the other conditions that apply?	Assets must be distributed at age 30 unless special needs beneficiary	No other conditions	No other conditions	Applies only to qualified series EE bonds issued after 1989 or series I bonds	No other conditions	Cannot be to meet minimum educational requirements of present trade/ business  Cannot qualify you for new trade/ business
In what income range do benefits phase out?	\$95,000 - \$110,000 \$190,000 - \$220,000 for joint returns	No phaseout	No phaseout	\$69,950 - \$84,950 \$104,900 - \$134,900 for joint and qualifying widow(er) returns	No phaseout	May be subject to limit on itemized deductions

<sup>&</sup>lt;sup>†</sup> Any nontaxable distribution is limited to the amount that does not exceed qualified education expenses.

### **Glossary**

The education benefits included in this publication were enacted over many years, leading to a number of common terms being defined differently from one benefit to the next. For example, an eligible educational institution means one thing when determining if earnings from a Coverdell education savings account are not taxable and something else when determining if a scholarship or fellowship is not taxable.

For each term listed below that has more than one definition, the definition for each education benefit is listed.

Academic period: A semester, trimester, quarter, or other period of study (such as a summer school session) as reasonably determined by an educational institution. If an educational institution uses credit hours or clock hours and does not have academic terms, each payment period can be treated as an academic period.

Adjusted qualified education expenses (AQEE): Qualified education expenses (defined later) reduced by any tax-free educational assistance, such as a tax-free scholarship or employer-provided educational assistance. They must also be reduced by any qualified education expenses deducted elsewhere on your return, used to determine an education credit or other benefit, or used to determine a tax-free distribution. For information on a specific benefit, see the appropriate chapter in this publication.

Candidate for a degree: A student who meets either of the following requirements.

- Attends a primary or secondary school or pursues a degree at a college or university, or
- 2. Attends an accredited educational institution that is authorized to provide:
  - A program that is acceptable for full credit toward a bachelor's or higher degree, or
  - A program of training to prepare students for gainful employment in a recognized occupation.

**Designated beneficiary:** The individual named in the document creating the account/plan who is to receive the benefit of the funds in the account/plan.

#### Eligible educational institution:

- American opportunity credit.
  Any college, university, vocational school, or other postsecondary educational institution eligible to participate in a student aid program administered by the Department of Education. It includes virtually all accredited public, nonprofit, and proprietary (privately owned profit-making) postsecondary institutions.
- Coverdell education savings account (ESA). Any college, university, vocational school, or other postsecondary educational institution eligible to participate in a student aid program administered by the Department of Education. It includes virtually all accredited public, nonprofit, and proprietary (privately owned profit-making) postsecondary institutions. Also included is any public, private, or religious school that provides elementary or secondary education (kindergarten through grade 12), as determined under state law.
- Education savings bond program. Same as American opportunity credit in this category.
- Hope credit. Same as American opportunity credit in this category.
- IRA, early distributions from.
   Same as American opportunity credit in this category.
- Lifetime learning credit. Same as American opportunity credit in this category.
- Qualified tuition program (QTP). Same as American opportunity credit in this category.
- Scholarships and fellowships.
   An institution that maintains a regular faculty and curriculum and normally has a regularly enrolled body of students in attendance at the place where it carries on its educational activities.
- Student loan, cancellation of. Same as Scholarships and fellowships in this category.

- Student loan interest deduction. Any college, university, vocational school, or other postsecondary educational institution eligible to participate in a student aid program administered by the Department of Education. It includes virtually all accredited public, nonprofit, and proprietary (privately owned profit-making) postsecondary institutions. Also included is an institution that conducts an internship or residency program leading to a degree or certificate from an institution of higher education, a hospital, or a health care facility that offers postgraduate training.
- Tuition and fees deduction.
   Same as American opportunity credit in this category.

#### Eligible student:

- American opportunity credit.
   A student who meets all of the following requirements for the tax year for which the credit is being determined.
  - Did not have expenses that were used to figure an American opportunity or Hope credit in any 4 earlier tax years.
  - Had not completed the first 4 years of postsecondary education (generally the freshman through senior years).
  - For at least one academic period beginning in the tax year, was enrolled at least half-time in a program leading to a degree, certificate, or other recognized educational credential at an eligible educational institution.
  - 4. Was free of any federal or state felony conviction for possessing or distributing a controlled substance as of the end of the tax year.
- Hope credit. A student who meets all of the following requirements for the tax year for which the credit is being determined.
  - Did not have expenses that were used to figure a Hope credit in any 2 earlier tax years.

- Had not completed the first 2 years of postsecondary education (generally freshman and sophomore years).
- For at least one academic period beginning in the tax year, was enrolled at least half-time in a program leading to a degree, certificate, or other recognized educational credential at an eligible educational institution.
- Was free of any federal or state felony conviction for possessing or distributing a controlled substance as of the end of the tax year.
- Lifetime learning credit.
   A student who is enrolled in one or more courses at an eligible educational institution.
- Student loan interest deduction. A student who was enrolled at least half-time in a program leading to a postsecondary degree, certificate, or other recognized educational credential at an eligible educational institution.
- Tuition and fees deduction.
   A student who has either a high school diploma or a General Educational Development (GED) credential, and who is enrolled in one or more courses at an eligible educational institution.

Half-time student: A student who is enrolled for at least half the full-time academic work load for the course of study the student is pursuing, as determined under the standards of the school where the student is enrolled.

## Modified adjusted gross income (MAGI):

- American opportunity credit.
   Adjusted gross income (AGI) as figured on the federal income tax return, modified by adding back any:
  - Foreign earned income exclusion,
  - 2. Foreign housing exclusion,
  - 3. Foreign housing deduction,
  - Exclusion of income by bona fide residents of American Samoa, and
  - 5. Exclusion of income by bona fide residents of Puerto Rico.
- Coverdell education savings account (ESA). Same as American opportunity credit in this category.

- Education savings bond program. Adjusted gross income (AGI) as figured on the federal income tax return without taking into account any savings bond interest exclusion and modified by adding back any:
  - 1. Foreign earned income exclusion,
  - 2. Foreign housing exclusion,
  - 3. Foreign housing deduction,
  - Exclusion of income by bona fide residents of American Samoa.
  - 5. Exclusion of income by bona fide residents of Puerto Rico.
  - Exclusion for adoption benefits received under an employer's adoption assistance program,
  - 7. Deduction for student loan interest,
  - 8. Deduction for tuition and fees, and
  - Deduction for domestic production activities.
- **Hope credit.** Same as *American* opportunity credit in this category.
- Lifetime learning credit. Same as *American opportunity credit* in this category.
- Student loan interest deduction. Adjusted gross income (AGI) as figured on the federal income tax return without taking into account any student loan interest deduction, tuition and fees deduction, or domestic production activities deduction, and modified by adding back any:
  - 1. Foreign earned income exclusion,
  - 2. Foreign housing exclusion,
  - 3. Foreign housing deduction,
  - Exclusion of income by bona fide residents of American Samoa, and
  - 5. Exclusion of income by bona fide residents of Puerto Rico.
- Tuition and fees deduction.
   Adjusted gross income (AGI) as figured on the federal income tax return without taking into account any tuition and fees deduction or domestic production activities deduction, and modified by adding back any:
  - 1. Foreign earned income exclusion,

- 2. Foreign housing exclusion,
- 3. Foreign housing deduction,
- Exclusion of income by bona fide residents of American Samoa, and
- 5. Exclusion of income by bona fide residents of Puerto Rico.

**Phaseout:** The amount of credit or deduction allowed is reduced when modified adjusted gross income (MAGI) is greater than a specified amount of income.

**Qualified education expenses:** See pertinent chapter for specific items.

- American opportunity credit. Tuition and certain related expenses (including student activity fees) required for enrollment or attendance at an eligible educational institution. Books, supplies, and equipment needed for a course of study are included even if not purchased from the educational institution. Does not include expenses for room and board. Does not include expenses for courses involving sports, games, or hobbies (including noncredit courses) that are not part of the student's postsecondary degree program.
- Coverdell education savings account (ESA). Expenses related to or required for enrollment or attendance of the designated beneficiary at an eligible elementary, secondary, or postsecondary school. Many specialized expenses included for K-12. Also includes expenses for special needs services and contribution to qualified tuition program (QTP).
- Education savings bond program. Tuition and fees required to enroll at or attend an eligible educational institution. Also includes contributions to a qualified tuition program (QTP) or Coverdell education savings account (ESA). Does not include expenses for room and board. Does not include expenses for courses involving sports, games, or hobbies that are not part of a degree or certificate granting program.

- Hope credit. Tuition and certain related expenses required for enrollment or attendance at an eligible educational institution. Student-activity fees and expenses for course-related books, supplies, and equipment are included only if the fees and expenses must be paid to the institution as a condition of enrollment or attendance. Does not include expenses for room and board (but see Students in Midwestern disaster areas under Qualified Education Expenses in chapter 3 for an exception). Does not include expenses for courses involving sports, games, or hobbies (including noncredit courses) that are not part of the student's postsecondary degree program.
- IRA, early distributions from.
  Tuition, fees, books, supplies, and equipment required for enrollment or attendance at an eligible educational institution, plus certain limited costs of room and board for students who are enrolled at least half time. Also includes expenses for special needs services incurred by or for special needs students in connection with their enrollment or attendance.

- Lifetime learning credit. Same as Hope credit in this category, except that courses may be taken either as part of a postsecondary degree program or taken by the student to acquire or improve job skills.
- Qualified tuition program (QTP). Tuition, fees, books, supplies, and equipment required for enrollment or attendance at an eligible educational institution, plus certain limited costs of room and board for students who are enrolled at least half time. Includes expenses for special needs services and computer access.
- Scholarships and fellowships. Expenses for tuition and fees required to enroll at or attend an eligible educational institution, and course-related expenses, such as fees, books, supplies, and equipment that are required for the courses at the eligible educational institution. Course-related items must be required of all students in the course of instruction.

- Student loan interest deduction. Total costs of attending an eligible educational institution, including graduate school (however, limitations may apply to the cost of room and board allowed).
- Tuition and fees deduction.
   Same as Hope credit in this category.

**Recapture:** To include as income on your current year's return an amount allowed as a credit or deduction in a prior year.

**Rollover:** A tax-free distribution to you of cash or other assets from a tax-favored plan that you contribute to another tax-favored plan.

**Transfer:** A movement of funds in a tax-favored plan from one trustee directly to another, either at your request or at the trustee's request.

#### Index



To help us develop a more useful index, please let us know if you have ideas for index entries. See "Comments and Suggestions" in the "Introduction" for the ways you can reach us.

**529 program** (*See* Qualified tuition program (QTP))

A
Academic period:
American opportunity credit 10
Hope credit
Lifetime learning credit32
Student loan interest deduction 42
Tuition and fees deduction 50
Accountable plans82-83
Additional tax:
Coverdell ESA:
On excess contributions 59-60
On taxable distributions 63
IRA distributions, education
exception71
Qualified tuition program (QTP), on
taxable distributions
Adjusted qualified education expenses

(See Qualified education expenses)

2
5
5
6
1
1
2
8
0
3
4
3
5
6
6

Modified adjusted gross income
(MAGI)
Worksheet 2-1 16
Overview of American opportunity
credit (Table 2-1) 9
Phaseout <u>16</u>
Qualified education expenses $\dots $ $10$
Refunds
Repayment of credit 17
Tax benefit of9
Armed Forces Health Professions
Scholarship and Financial
Assistance Program 7
Assistance (See Tax help)
Athletic scholarships 6
В
B Bar review course80
Bar review course
Bar review course
Bar review course

Accountable plans ..... 82-83

Business deduction for work-related	Contributions to <u>57-60</u>	E
education (Cont.)	Table 8-2 <u>58</u>	Early distributions from IRAs71-72
Adjustments to qualifying work-related	Coordination with American	Eligible educational institution 71
education expenses	opportunity, Hope, and lifetime	Figuring amount not subject to 10%
Allocating meal reimbursements <u>82</u> Deductible education	learning credits	tax <u>71</u>
expenses80-82	Coordination with qualified tuition	Qualified education expenses
Deducting business	program (QTP)	Reporting
expenses	Defined         56           Distributions         61-64	Education IRA (See Coverdell education
Double benefit not allowed 82	Overview (Table 8-3) 61	savings account (ESA))
Education required by employer or by	Divorce, transfer due to	Education loans (See Student loan
law	Eligible educational institution 57	interest deduction)
Education to maintain or improve	Figuring taxable portion of	Education savings account (See Coverdell education savings account
skills	distribution	(ESA))
Education to meet minimum	Worksheet 8-3	Education savings bond
requirements	Figuring the taxable earnings in	program
Education to qualify for new trade or business	required distribution	Cashing in bonds tax free 73-74
Excess expenses, accountable	Losses <u>63</u>	Claiming dependent's
plan	Modified adjusted gross income	exemption
Indefinite absence	(MAGI)	Claiming exclusion
Maintaining skills vs. qualifying for new	Worksheet 8-1 <u>59</u>	Eligible educational institution 73
job	Overview (Table 8-1) <u>56</u>	Figuring tax-free amount
Nonaccountable plans 83	Qualified education	Income level, effect on amount of
Nondeductible expenses <u>80</u>	expenses <u>56-57</u>	exclusion
Qualified education	Rollovers	Income limits for exclusion reduction
expenses	Tax benefit of	Modified adjusted gross income
Recordkeeping requirements 84	Taxable distributions	(MAGI) <u>73-74</u>
Reimbursements, treatment of82-83	Worksheet 8-3 to figure	Phaseout
Tax benefit of	Transfers	Qualified education expenses 73
Tax-free educational assistance 82	CPA review course80	Educational assistance,
Teachers	Credits:	employer-provided (See
Temporary absence to acquire	American opportunity (See American	Employer-provided educational
education	opportunity credit)	assistance)
Transportation expenses80-81	Hope (See Hope credit)	Eligible educational institution:
Travel expenses	Lifetime learning (See Lifetime learning	American opportunity credit 10
	credit)	Cancellation of student loan 47
C	Cruises, educational81	Coverdell ESA
Cancellation of student loan (See		Education savings bond
Student loan cancellation)		program73
Candidate for a degree:	D	Hope credit23
Scholarships and fellowships 5	<b>Deductions</b> (See Business deduction for	Lifetime learning credit32
Change of designated beneficiary:	work-related education)	Qualified tuition program (QTP) 67
Coverdell ESA	Designated beneficiary:	Qualified tuition reduction 8
Qualified tuition program	Coverdell ESA	Scholarships and fellowships $\dots \underline{5}$ , $\underline{5}$
Collapsed loans $\overline{43}$	Qualified fulfion program (QTF) $\frac{67}{70}$	Student loan cancellation 47
Comments on publication $\dots \qquad \underline{4}$	Disabilities, persons with:	Student loan interest deduction 42
Comprehensive or bundled fees:	Impairment-related work	Tuition and fees deduction 50
American opportunity credit 13	expenses	Eligible elementary or secondary school:
Hope credit	Distributions (See specific benefit)	Coverdell ESA57
Lifetime learning credit	Divorce:	Eligible student:
Tuition and fees deduction	Coverdell ESA transfer due to 61	American opportunity credit 13
Consolidated loans used to refinance student loans	Expenses paid under decree:	Hope credit24
Conventions outside U.S	American opportunity credit 15	Lifetime learning credit
Coverdell education savings account	Hope credit	Student loan interest deduction $\dots$ 42
(ESA) 56-65, 62	Lifetime learning credit35	Tuition and fees deduction 52
Additional tax:	Tuition and fees deduction <u>52</u>	Employees:
On excess contributions 59-60	Double benefit not allowed:	Deducting work-related education
On taxable distributions 63	American opportunity credit 12	expenses <u>83</u>
Assets to be distributed at age 30 or	Hope credit	Employer-provided educational
death of beneficiary64	Lifetime learning credit34	assistance
Contribution limits <u>58-59</u>	Student loan interest deduction 44	ESAs (See Coverdell education savings
Figuring the limit (Worksheet	Tuition and fees deduction	account (ESA))
8-2)	Work-related education	Estimated tax 3

Excess contributions: Coverdell ESA	Hope credit	Expenses qualifying for
plan82-83	Help (See Tax help) Hope credit20-28	credit
Expenses (See specific benefit)	Academic period	Income limits
F	expenses23	(MAGI)
-	Claiming dependent's expenses 26	Worksheet 4-1
Family members, beneficiary: Coverdell ESA	Tuition reduction26	Overview (Table 4-1)
Qualified tuition program (QTP) 70	Claiming the credit	Qualified education
Fee-basis officials, work-related	Qualifying to claim (Figure	expenses32-34
education deduction83-84	3-1)	Qualifying to claim (Figure 4-1) 33
Fellowships (See Scholarships and	and lifetime learning credits 91	Refunds 34
fellowships)	Coordination with Coverdell ESA	Repayment of credit
Figures (See Tables and figures)	distributions	Tax benefit of31
Financial aid (See Scholarships and	Coordination with qualified tuition	Loans:
fellowships)	program (QTP) distributions 68	Cancellation (See Student loan
Form 1098-E:	Eligible educational institution $\dots$ 23	cancellation)
Student loan interest deduction 43,	Eligible student	Capitalized interest on student
44	Requirements (Figure 3-2)25	loan
Form 1098-T:	Expenses qualifying for	Origination fees on student loan 43
American opportunity credit 15	Figuring the credit	Qualified education expenses paid with: American opportunity credit 10
Hope credit	Income level, effect on amount of credit27	Hope credit
Lifetime learning credit	Income limits	Lifetime learning credit
Tuition and fees deduction 53	Modified adjusted gross income	Student loan repayment
Form 1099-Q:	(MAGI) <u>27</u>	assistance
Coverdell ESA	Worksheet 3-1	Losses, deducting:
Form 1099-R:	Overview of the Hope credit:	Coverdell ESA63
Early distributions from IRAs 72	Overview (Table 3-1)	Qualified tuition program (QTP) 69
Form 2106	Phaseout	Luxury water transportation 81
Form 2106-EZ	Qualified education expenses 21	
Filled-in example	Refunds	M
Form 5329:	Repayment of credit 28	IVI
	Toy honofit of	Mileage deduction for work-related
	Tax benefit of	Mileage deduction for work-related
Coverdell ESA64	Tax benefit of	education
Coverdell ESA	Tax benefit of	education
Coverdell ESA	Tax benefit of	education
Coverdell ESA		education
Coverdell ESA	   	education
Coverdell ESA	Illustrated example of education credits (Appendix A)	education
Coverdell ESA	Illustrated example of education credits (Appendix A)	education
Coverdell ESA 64 Early distributions from IRAs 72 Qualified tuition program (QTP) 70 Form 8815 74 Filled-in example 75 Form 8863: American opportunity credit 18 Filled-in examples 18, 29, 38, 89 Hope credit 29	Illustrated example of education credits (Appendix A)	education
Coverdell ESA 64 Early distributions from IRAs 72 Qualified tuition program (QTP) 70 Form 8815 74 Filled-in example 75 Form 8863: American opportunity credit 18 Filled-in examples 18, 29, 38, 89 Hope credit 29 Lifetime learning credit 38	Illustrated example of education credits (Appendix A)	education
Coverdell ESA 64 Early distributions from IRAs 72 Qualified tuition program (QTP) 70 Form 8815 74 Filled-in example 75 Form 8863: American opportunity credit 18 Filled-in examples 18, 29, 38, 89 Hope credit 29 Lifetime learning credit 38 Form 8917:	Illustrated example of education credits (Appendix A)	education
Coverdell ESA       64         Early distributions from IRAs       72         Qualified tuition program (QTP)       70         Form 8815       74         Filled-in example       75         Form 8863:       American opportunity credit       18         Filled-in examples       18, 29, 38, 89         Hope credit       29         Lifetime learning credit       38         Form 8917:       55         Filled-in examples       55	Illustrated example of education credits (Appendix A)	education
Coverdell ESA       64         Early distributions from IRAs       72         Qualified tuition program (QTP)       70         Form 8815       74         Filled-in example       75         Form 8863:       American opportunity credit       18         Filled-in examples       18, 29, 38, 89         Hope credit       29         Lifetime learning credit       38         Form 8917:       55         Form W-9S       15, 27, 36, 45, 53	Illustrated example of education credits (Appendix A)	education
Coverdell ESA       64         Early distributions from IRAs       72         Qualified tuition program (QTP)       70         Form 8815       74         Filled-in example       75         Form 8863:       American opportunity credit       18         Filled-in examples       18, 29, 38, 89         Hope credit       29         Lifetime learning credit       38         Form 8917:       55         Form W-9S       15, 27, 36, 45, 53         Free tax services       86	Illustrated example of education credits (Appendix A)	education
Coverdell ESA       64         Early distributions from IRAs       72         Qualified tuition program (QTP)       70         Form 8815       74         Filled-in example       75         Form 8863:       American opportunity credit       18         Filled-in examples       18, 29, 38, 89         Hope credit       29         Lifetime learning credit       38         Form 8917:       55         Form W-9S       15, 27, 36, 45, 53	Illustrated example of education credits (Appendix A)	education
Coverdell ESA       64         Early distributions from IRAs       72         Qualified tuition program (QTP)       70         Form 8815       74         Filled-in example       75         Form 8863:       18         American opportunity credit       18         Filled-in examples       18         Hope credit       29         Lifetime learning credit       38         Form 8917:       55         Form W-9S       15       27         Free tax services       86         Fulbright grants       7	Illustrated example of education credits (Appendix A) 88-89 Impairment-related work expenses: Work-related education deduction 84 Individual retirement arrangements (IRAs) 56 Early distributions (See Early distributions from IRAs)	education
Coverdell ESA       64         Early distributions from IRAs       72         Qualified tuition program (QTP)       70         Form 8815       74         Filled-in example       75         Form 8863:       18         American opportunity credit       18         Filled-in examples       18         Lifetime learning credit       38         Form 8917:       55         Form W-9S       15         15       27         36       66         Fulbright grants       7	Illustrated example of education credits (Appendix A)	education         77, 81           Military academy cadets         7           Missing children, photographs of         3           Modified adjusted gross income         (MAGI):           American opportunity credit         16           Worksheet 2-1         16           Coverdell ESA         58           Worksheet 8-1         59           Education savings bond program         73-74           Hope credit         27           Worksheet 3-1         27           Lifetime learning credit         36           Worksheet 4-1         36           Student loan interest deduction         45           Table 5-2         45           Tuition and fees deduction         53
Coverdell ESA       64         Early distributions from IRAs       72         Qualified tuition program (QTP)       70         Form 8815       74         Filled-in example       75         Form 8863:       American opportunity credit       18         Filled-in examples       18, 29, 38, 89         Hope credit       29         Lifetime learning credit       38         Form 8917:       Filled-in examples       55         Form W-9S       15, 27, 36, 45, 53         Free tax services       86         Fulbright grants       7         G       Glossary       3, 93-95	Illustrated example of education credits (Appendix A) 88-89 Impairment-related work expenses: Work-related education deduction 84 Individual retirement arrangements (IRAs) 56 Early distributions (See Early distributions from IRAs)  L Lifetime learning credit 31-37 Academic period 32 Adjustments to qualified education expenses 34	education         77, 81           Military academy cadets         7           Missing children, photographs of         3           Modified adjusted gross income         (MAGI):           American opportunity credit         16           Worksheet 2-1         16           Coverdell ESA         58           Worksheet 8-1         59           Education savings bond program         73-74           Hope credit         27           Worksheet 3-1         27           Lifetime learning credit         36           Worksheet 4-1         36           Student loan interest deduction         45           Table 5-2         45           Tuition and fees deduction         53           Table 7-2         53
Coverdell ESA       64         Early distributions from IRAs       72         Qualified tuition program (QTP)       70         Form 8815       74         Filled-in example       75         Form 8863:       American opportunity credit       18         Filled-in examples       18, 29, 38, 89         Hope credit       29         Lifetime learning credit       38         Form 8917:       Filled-in examples       55         Form W-9S       15, 27, 36, 45, 53         Free tax services       86         Fulbright grants       7         G       Glossary       3, 93-95         Graduate education tuition	Illustrated example of education credits (Appendix A) 88-89 Impairment-related work expenses: Work-related education deduction 84 Individual retirement arrangements (IRAs) 56 Early distributions (See Early distributions from IRAs)  L Lifetime learning credit 31-37 Academic period 32 Adjustments to qualified education expenses 34 Claiming dependent's expenses 35	education         77, 81           Military academy cadets         7           Missing children, photographs of         3           Modified adjusted gross income         (MAGI):           American opportunity credit         16           Worksheet 2-1         16           Coverdell ESA         58           Worksheet 8-1         59           Education savings bond program         73-74           Hope credit         27           Worksheet 3-1         27           Lifetime learning credit         36           Worksheet 4-1         36           Student loan interest deduction         45           Table 5-2         45           Tuition and fees deduction         53           Table 7-2         53           Worksheet 7-1         54
Coverdell ESA       64         Early distributions from IRAs       72         Qualified tuition program (QTP)       70         Form 8815       74         Filled-in example       75         Form 8863:       18         American opportunity credit       18         Filled-in examples       29         Lifetime learning credit       38         Form 8917:       55         Form W-9S       15, 27, 36, 45, 53         Free tax services       86         Fulbright grants       7         G       Glossary         Graduate education tuition reduction       8	Illustrated example of education credits (Appendix A) 88-89 Impairment-related work expenses: Work-related education deduction 84 Individual retirement arrangements (IRAs) 56 Early distributions (See Early distributions from IRAs)  L Lifetime learning credit 31-37 Academic period 32 Adjustments to qualified education expenses 34 Claiming dependent's expenses 35 Tuition reduction 35	education         77, 81           Military academy cadets         7           Missing children, photographs of         3           Modified adjusted gross income         (MAGI):           American opportunity credit         16           Worksheet 2-1         16           Coverdell ESA         58           Worksheet 8-1         59           Education savings bond program         73-74           Hope credit         27           Worksheet 3-1         27           Lifetime learning credit         36           Worksheet 4-1         36           Student loan interest deduction         45           Table 5-2         45           Tuition and fees deduction         53           Table 7-2         53
Coverdell ESA       64         Early distributions from IRAs       72         Qualified tuition program (QTP)       70         Form 8815       74         Filled-in example       75         Form 8863:       18         American opportunity credit       18         Filled-in examples       18, 29, 38, 89         Hope credit       29         Lifetime learning credit       38         Form 8917:       55         Form W-9S       15, 27, 36, 45, 53         Free tax services       86         Fulbright grants       7         G       Glossary       3, 93-95         Graduate education tuition reduction       8         Grants:       8	Illustrated example of education credits (Appendix A) 88-89 Impairment-related work expenses: Work-related education deduction 84 Individual retirement arrangements (IRAs) 56 Early distributions (See Early distributions from IRAs)  L Lifetime learning credit 31-37 Academic period 32 Adjustments to qualified education expenses 34 Claiming dependent's expenses 35 Tuition reduction 35 Claiming the credit 31-32, 37	education         77, 81           Military academy cadets         7           Missing children, photographs of         3           Modified adjusted gross income         (MAGI):           American opportunity credit         16           Worksheet 2-1         16           Coverdell ESA         58           Worksheet 8-1         59           Education savings bond program         73-74           Hope credit         27           Worksheet 3-1         27           Lifetime learning credit         36           Worksheet 4-1         36           Student loan interest deduction         45           Table 5-2         45           Tuition and fees deduction         53           Table 7-2         53           Worksheet 7-1         54
Coverdell ESA       64         Early distributions from IRAs       72         Qualified tuition program (QTP)       70         Form 8815       74         Filled-in example       75         Form 8863:       18         American opportunity credit       18         Filled-in examples       18         Lifetime learning credit       38         Form 8917:       55         Form W-9S       15         15       27         36       53         Free tax services       86         Fulbright grants       7         G       Graduate education tuition reduction         8       Grants:         Fulbright       7	Illustrated example of education credits (Appendix A) 88-89 Impairment-related work expenses: Work-related education deduction 84 Individual retirement arrangements (IRAs) 56 Early distributions (See Early distributions from IRAs)  L Lifetime learning credit 31-37 Academic period 32 Adjustments to qualified education expenses 34 Claiming dependent's expenses 35 Tuition reduction 35 Claiming the credit 31-32, 37 Qualifying to claim (Figure	education         77, 81           Military academy cadets         7           Missing children, photographs of         3           Modified adjusted gross income         (MAGI):           American opportunity credit         16           Worksheet 2-1         16           Coverdell ESA         58           Worksheet 8-1         59           Education savings bond program         73-74           Hope credit         27           Worksheet 3-1         27           Lifetime learning credit         36           Worksheet 4-1         36           Student loan interest deduction         45           Table 5-2         45           Tuition and fees deduction         53           Table 7-2         53           Worksheet 7-1         54
Coverdell ESA       64         Early distributions from IRAs       72         Qualified tuition program (QTP)       70         Form 8815       74         Filled-in example       75         Form 8863:       18         American opportunity credit       18         Filled-in examples       18         Lifetime learning credit       38         Form 8917:       55         Form W-9S       15         15       27         36       53         Free tax services       86         Fulbright grants       7         Graduate education tuition reduction       8         Grants:       Fulbright       7         Pell       7	Illustrated example of education credits (Appendix A) 88-89 Impairment-related work expenses: Work-related education deduction 84 Individual retirement arrangements (IRAs) 56 Early distributions (See Early distributions from IRAs)  L Lifetime learning credit 31-37 Academic period 32 Adjustments to qualified education expenses 34 Claiming dependent's expenses 35 Tuition reduction 35 Claiming the credit 31-32, 37	education         77, 81           Military academy cadets         7           Missing children, photographs of         3           Modified adjusted gross income         (MAGI):           American opportunity credit         16           Worksheet 2-1         16           Coverdell ESA         58           Worksheet 8-1         59           Education savings bond program         73-74           Hope credit         27           Worksheet 3-1         27           Lifetime learning credit         36           Worksheet 4-1         36           Student loan interest deduction         45           Table 5-2         45           Tuition and fees deduction         53           Table 7-2         53           Worksheet 7-1         54           More information (See Tax help)
Coverdell ESA       64         Early distributions from IRAs       72         Qualified tuition program (QTP)       70         Form 8815       74         Filled-in example       75         Form 8863:       18         American opportunity credit       18         Filled-in examples       18         Lifetime learning credit       38         Form 8917:       55         Form W-9S       15         15       27         36       53         Free tax services       86         Fulbright grants       7         G       Graduate education tuition reduction         8       Grants:         Fulbright       7	Illustrated example of education credits (Appendix A) 88-89 Impairment-related work expenses: Work-related education deduction 84 Individual retirement arrangements (IRAs) 56 Early distributions (See Early distributions from IRAs)  L Lifetime learning credit 31-37 Academic period 32 Adjustments to qualified education expenses 34 Claiming dependent's expenses 35 Tuition reduction 35 Claiming the credit 31-32, 37 Qualifying to claim (Figure 4-1) 33 Contrast to the American opportunity and Hope credits 91	education         77, 81           Military academy cadets         7           Missing children, photographs of         3           Modified adjusted gross income (MAGI):         16           American opportunity credit         16           Worksheet 2-1         16           Coverdell ESA         58           Worksheet 8-1         59           Education savings bond program         73-74           Hope credit         27           Worksheet 3-1         27           Lifetime learning credit         36           Worksheet 4-1         36           Student loan interest deduction         45           Table 5-2         45           Tuition and fees deduction         53           Table 7-2         53           Worksheet 7-1         54           More information         (See Tax help)
Coverdell ESA       64         Early distributions from IRAs       72         Qualified tuition program (QTP)       70         Form 8815       74         Filled-in example       75         Form 8863:       18         American opportunity credit       18         Filled-in examples       18, 29, 38, 89         Hope credit       29         Lifetime learning credit       38         Form 8917:       Filled-in examples       55         Form W-9S       15, 27, 36, 45, 53         Free tax services       86         Fulbright grants       7         G       Glossary       3, 93-95         Graduate education tuition       8         Grants:       Fulbright       7         Pell       7         Title IV need-based education       7	Illustrated example of education credits (Appendix A) 88-89 Impairment-related work expenses: Work-related education deduction 84 Individual retirement arrangements (IRAs) 56 Early distributions (See Early distributions from IRAs)  L Lifetime learning credit 31-37 Academic period 32 Adjustments to qualified education expenses 34 Claiming dependent's expenses 35 Tuition reduction 35 Claiming the credit 31-32, 37 Qualifying to claim (Figure 4-1) 33 Contrast to the American opportunity and Hope credits 91 Coordination with Coverdell ESA	education         77, 81           Military academy cadets         7           Missing children, photographs of         3           Modified adjusted gross income         (MAGI):           American opportunity credit         16           Worksheet 2-1         16           Coverdell ESA         58           Worksheet 8-1         59           Education savings bond         73-74           Hope credit         27           Worksheet 3-1         27           Lifetime learning credit         36           Worksheet 4-1         36           Student loan interest deduction         45           Table 5-2         45           Tuition and fees deduction         53           Table 7-2         53           Worksheet 7-1         54           More information (See Tax help)           N           National Health Service Corps
Coverdell ESA       64         Early distributions from IRAs       72         Qualified tuition program (QTP)       70         Form 8815       74         Filled-in example       75         Form 8863:       American opportunity credit       18         Filled-in examples       18, 29, 38, 89         Hope credit       29         Lifetime learning credit       38         Form 8917:       Filled-in examples       55         Form W-9S       15, 27, 36, 45, 53         Free tax services       86         Fulbright grants       7         G       Glossary       3, 93-95         Graduate education tuition reduction       8         Grants:       Fulbright       7         Pell       7         Title IV need-based education       7	Illustrated example of education credits (Appendix A) 88-89 Impairment-related work expenses: Work-related education deduction 84 Individual retirement arrangements (IRAs) 56 Early distributions (See Early distributions from IRAs)  L Lifetime learning credit 31-37 Academic period 32 Adjustments to qualified education expenses 34 Claiming dependent's expenses 35 Tuition reduction 35 Claiming the credit 31-32, 37 Qualifying to claim (Figure 4-1) 33 Contrast to the American opportunity and Hope credits 91 Coordination with Coverdell ESA distributions 62	education         77, 81           Military academy cadets         7           Missing children, photographs of         3           Modified adjusted gross income         (MAGI):           American opportunity credit         16           Worksheet 2-1         16           Coverdell ESA         58           Worksheet 8-1         59           Education savings bond         73-74           Hope credit         27           Worksheet 3-1         27           Lifetime learning credit         36           Worksheet 4-1         36           Student loan interest deduction         45           Table 5-2         45           Tuition and fees deduction         53           Table 7-2         53           Worksheet 7-1         54           More information (See Tax help)           N           National Health Service Corps           Scholarship Program         7
Coverdell ESA       64         Early distributions from IRAs       72         Qualified tuition program (QTP)       70         Form 8815       74         Filled-in example       75         Form 8863:       American opportunity credit       18         Filled-in examples       18, 29, 38, 89         Hope credit       29         Lifetime learning credit       38         Form 8917:       Filled-in examples       55         Form W-9S       15, 27, 36, 45, 53         Free tax services       86         Fulbright grants       7         G       Glossary       3, 93-95         Graduate education tuition reduction       8         Grants:       Fulbright       7         Pell       7         Title IV need-based education       7         H       Half-time student:	Illustrated example of education credits (Appendix A) 88-89 Impairment-related work expenses: Work-related education deduction 84 Individual retirement arrangements (IRAs) 56 Early distributions (See Early distributions from IRAs)  L Lifetime learning credit 31-37 Academic period 32 Adjustments to qualified education expenses 34 Claiming dependent's expenses 35 Tuition reduction 35 Claiming the credit 31-32, 37 Qualifying to claim (Figure 4-1) 33 Contrast to the American opportunity and Hope credits 91 Coordination with Coverdell ESA distributions 62 Coordination with qualified tuition	## Education
Coverdell ESA	Illustrated example of education credits (Appendix A) 88-89 Impairment-related work expenses: Work-related education deduction 84 Individual retirement arrangements (IRAs) 56 Early distributions (See Early distributions from IRAs)  L Lifetime learning credit 31-37 Academic period 32 Adjustments to qualified education expenses 34 Claiming dependent's expenses 35 Tuition reduction 35 Claiming the credit 31-32, 37 Qualifying to claim (Figure 4-1) 33 Contrast to the American opportunity and Hope credits 91 Coordination with Coverdell ESA distributions 62 Coordination with qualified tuition program (QTP) distributions 68	## education
Coverdell ESA       64         Early distributions from IRAs       72         Qualified tuition program (QTP)       70         Form 8815       74         Filled-in example       75         Form 8863:       American opportunity credit       18         Filled-in examples       18, 29, 38, 89         Hope credit       29         Lifetime learning credit       38         Form 8917:       Filled-in examples       55         Form W-9S       15, 27, 36, 45, 53         Free tax services       86         Fulbright grants       7         G       Glossary       3, 93-95         Graduate education tuition reduction       8         Grants:       Fulbright       7         Pell       7         Title IV need-based education       7         H       Half-time student:	Illustrated example of education credits (Appendix A) 88-89 Impairment-related work expenses: Work-related education deduction 84 Individual retirement arrangements (IRAs) 56 Early distributions (See Early distributions from IRAs)  L Lifetime learning credit 31-37 Academic period 32 Adjustments to qualified education expenses 34 Claiming dependent's expenses 35 Tuition reduction 35 Claiming the credit 31-32, 37 Qualifying to claim (Figure 4-1) 33 Contrast to the American opportunity and Hope credits 91 Coordination with Coverdell ESA distributions 62 Coordination with qualified tuition	## Education

Performing artists, work-related	Coordination with tuition and fees	S
education deduction 83-84	deduction <u>69</u>	Savings bond program, education
Phaseout:	Defined	(See Education savings bond program)
American opportunity credit <u>16</u>	Eligible educational institution 67	Scholarships and fellowships 5-7
Education savings bond	Figuring taxable portion of	Athletic scholarships 6
program	distribution	Eligible educational institution 5, 8
Hope credit	Losses	Fellowship, defined
Lifetime learning credit	Qualified education expenses <u>67</u> Rollovers	Figuring tax-free and taxable parts
Student loan interest deduction 45	Tax benefit of	(Worksheet 1-1)
Prizes:	Taxability of distributions $68-\overline{70}$	Prize, scholarship won as
Scholarships won as 7	Taxable earnings	Qualified education expenses <u>5-6</u>
Publications (See Tax help)	Transfers	Reporting
	Qualified tuition reduction8	Scholarship, defined
Q	Qualified U.S. savings bonds 73	Taxable
Qualified education expenses:	Qualifying work-related	Tax-free
Adjustments to:	education77-80	Section 501(c)(3) organizations (See
American opportunity	Determining if qualified (Figure	Student loan cancellation)
credit <u>12-13</u>	13-1)	Section 529 program (See Qualified
Coverdell ESA		tuition program (QTP))
Education savings bond		Self-employed persons:
program	R	Deducting work-related education
Hope credit	Recapture:	expenses 83
Lifetime learning credit 34	American opportunity credit 17	Service academy cadets
Qualified tuition program	Hope credit	Sports, games, hobbies, and noncredit
(QTP) <u>68</u> Student loan interest	Tuition and fees deduction53	courses:
deduction 42	Recordkeeping requirements:	American opportunity credit 13
Tuition and fees deduction 51	Work-related education	Education savings bond
Work-related education	Refinanced student loans 43, 47	program
American opportunity credit 10-13	Refunds:	Hope credit
Coverdell ESA	American opportunity credit 12	Lifetime learning credit
Early distributions from IRAs 71	Hope credit	Standard mileage rate:
Education savings bond	Lifetime learning credit	Work-related education 77, 81
program	Tuition and fees deduction $\dots \overline{51}$	State prepaid education accounts
Expenses not qualified:	Reimbursements:	(See Qualified tuition program (QTP))
American opportunity credit <u>13</u>	Nondeductible expenses 83	Student loan cancellation
Hope credit	Work-related education 82-83	Eligible educational institution 47
Lifetime learning credit34	Related persons:	Section 501(c)(3) organizations 47
Tuition and fees deduction 51	Coverdell ESA <u>60</u>	Student loan interest deduction:
Hope credit	Qualified tuition program (QTP) 70	Academic period42
Lifetime learning credit32-34	Student loan interest deduction 42	Adjustments to qualified education
Qualified tuition program (QTP) <u>67</u> Scholarships and fellowships <u>5-6</u>	Repayment programs (See Student	expenses
Student loan interest deduction 42	loan repayment assistance)	Allocation between interest and
Tuition and fees deduction 49-51	Reporting: American opportunity credit 16	principal
Work-related education80-82	Coverdell ESA59, 60, 62, 64	Claiming the deduction
Qualified elementary and secondary	Early distributions from IRAs72	Eligible educational institution
education expenses:	Education savings bond	Figuring the deduction
Coverdell ESAs57	program74	Include as interest43
Qualified employer plans:	Hope credit	Income level, effect on amount of
Student loan interest deduction not	Lifetime learning credit	deduction45
allowed	Qualified tuition program (QTP) 68,	Loan repayment assistance 44
Qualified student loans	<u>69, 70</u>	Modified adjusted gross income
Qualified tuition program	Scholarships and fellowships,	(MAGI)
(QTP) <u>67-70</u>	taxable	Table 5-2
Additional tax on taxable	Student loan interest deduction 45	Not included as interest44
distributions 70	Tuition and fees deduction 53	Overview (Table 5-1)
Change of designated	Tuition reduction, taxable8 Work-related education	Phaseout
beneficiary         70           Contributions to         68	expenses83-84	Qualified education expenses
Coordination with American	Revolving lines of credit, interest	Qualified student loans41-42
opportunity, Hope, and lifetime	on	Reasonable period of time
learning credits	Rollovers:	Related persons
Coordination with Coverdell ESA	Coverdell ESA	Student loan interest,
distributions 69	Qualified tuition program (QTP) 70	defined41-44
<del></del>		

Student loan interest deduction:	Tax help	Qualified education
(Cont.)	Taxable scholarships and	expenses49-51
Third party interest payments 44	fellowships 6-7	Qualifying for deduction49
When interest must be paid $\dots \overline{44}$	Tax-free educational assistance:	Refunds 51
Worksheet 5-1	American opportunity credit 12	Repayment of deduction 53
Student Ioan repayment	Coverdell ESA	Tax benefit of49
assistance	Early distributions from IRAs	Tax-free educational assistance 51
Suggestions for publication 4	Education savings bond	Tuition reduction:
Surviving spouse:	program	American opportunity credit 15
Coverdell ESA transfer to 64	Hope credit	Hope credit 26
overden Eov transier to	Lifetime learning credit	Lifetime learning credit35
	Qualified tuition program (QTP) 68	Qualified
T	Tuition and fees deduction	Tuition and fees deduction 52
Tables and figures:	Work-related education	
American opportunity credit:	Taxpayer Advocate 86	U
Eligible student requirements (Figure	Teachers 79, 80	
2-2)	Temporary-basis student,	U.S. savings bonds 73
Overview (Table 2-1) 9		Unclaimed reimbursement:
Qualifying to claim (Figure	transportation expenses of 80	Work-related education80
2-1)	Title IV need-based education	
Comparison of education tax benefits	grants <u>7</u>	V
(Appendix B)	Transfers:	Veterans' benefits 8
Coverdell ESAs:	Coverdell ESA	Voluntary interest payments 43
Contributions to (Table 8-2) <u>58</u>	Qualified tuition program (QTP) 70	voluntary interest payments 40
Distributions (Table 8-3) 61	Transportation expenses:	
Overview (Table 8-1)	Work-related education 80-81	W
Education credits:	Travel expenses:	Withholding
Overview of American opportunity	50% limit on meals	Working condition fringe
credit (Table 2-1) <u>9</u>	Not deductible as form of	benefit 76
Overview of Hope credit (Table	education	Work-related education (See Business
3-1)	Work-related education	deduction for work-related education)
Overview of lifetime learning credit	TTY/TDD information86	Worksheets:
(Table 4-1) <u>32</u>	Tuition and fees deduction 49-54	American opportunity credit MAGI
Hope credit:	Academic period50	calculation (Worksheet 2-1) 16
Eligible student requirements (Figure	Adjustments to qualified education	Coverdell ESA:
3-2)	expenses <u>51</u>	Contribution limit (Worksheet
Overview (Table 3-1)	Can you claim the deduction <u>49</u>	8-2)
Qualifying to claim (Figure	Claiming dependent's expenses $\dots$ 52	MAGI, calculation of (Worksheet
3-1)	Claiming the deduction53	8-1)59
Lifetime learning credit:	Coordination with qualified tuition	Taxable distributions and basis
Overview (Table 4-1)	program (QTP) distributions <u>69</u>	(Worksheet 8-3)65
Qualifying to claim (Figure	Double benefit not allowed 50	Hope credit MAGI calculation
4-1)33	Eligible educational institution $\dots 50$	(Worksheet 3-1) 27
Scholarships and fellowships, taxability	Eligible student	Lifetime learning credit MAGI
of (Table 1-1) <u>5</u> Student loan interest deduction:	Expenses not qualifying for 51	calculation (Worksheet 4-1)36
	Expenses qualifying for49-51	Scholarships and fellowships, taxable
MAGI, effect of (Table 5-2) 45	Figuring the deduction 53	income (Worksheet 1-1)
Overview (Table 5-1)	Income level, effect on amount of	Student loan interest deduction
education tax benefits (Appendix	deduction	(Worksheet 5-1)
B)89	Loan used to pay tuition and	Tuition and fees deduction, MAGI
Tuition and fees deduction:	fees	calculation (Worksheet 7-1)54
MAGI, effect of (Table 7-2) 53	Modified adjusted gross income	_
Overview (Table 7-1) 49	(MAGI)	
Work-related education, qualifying	Table 7-2	
(Figure 13-1)	Worksheet 7-1	
u iuule 10-17 / 0		